PureData Express

Personal & Household Goods Maintenance Miscellaneous Revenues

World Summary Report







Personal & Household Goods Maintenance Miscellaneous Revenues



The **PDF** *Express* report is an extract of the main database and provides a number of limited datasets for each of the countries covered. For users needing more information, detailed data on Personal & Household Goods Maintenance Miscellaneous Revenues is available in several Editions and Database versions. Users can order (at a discount) any other Editions, or the full Database version, as required from the After-Sales Service or from any Dealer.

This research provides Market data for Personal & household goods maintenance Miscellaneous Lines.

Contents

Market Consumption	4
Market Data in US\$	4
PDF Express Description	6
Tables	6
Countries Covered	. 11
Market Notes & Definitions	. 12
Financial Notes & Definitions	. 16
Industry Norms Definitions	. 23
Corporate Data	. 25
Procurement & Input Data	. 26
Sales Data	. 26
Trade Buyers & End User Data	. 26
Survey Data	. 27
Corporate Data	. 28
Supplementary Data	. 32
Database Editions	. 33
Upgrade to the full Database Edition at a reduced cost	. 33
Report Description	. 35
Overview	. 36
PERSONAL + HOUSEHOLD GOODS MAINTENANCE MISCELLANEOUS REVENUES WORLD REPORT + DATABASE	

Contents	38
PERSONAL + HOUSEHOLD GOODS MAINTENANCE MISCELLANEOUS REVENUES WORLD REPORT DATABASE	
PRODUCTS & MARKETS COVERED	38
59 MARKET RESEARCH CHAPTER	39
SPREADSHEET CHAPTERS	40
DATABASE EDITIONS	42
World Report	42
Regional Report	42
Country Report	42
Town & Country Report	42
Markets & Products	43
Products & Markets covered	44
Geographic Coverage	45
Financial data	46
Balance Sheet Data	46
Financial Margins & Ratios Data	46
General Contents	47
Market Research Contents	48
Databases & Structures	49
Spreadsheets	51
Chapters	51
Countries	53
Methodology	56
Deliverables	56
About this Database	56
Toolkits	57
Proprietary Software package compatibility	58
Resource Web	58
Real Time Support	58
Research & Survey Methodology Analysis	59
Appendix 1 : Regional Report country coverage	60
Appendix 2 : About the After-Sales Service	61
How to order After-Sales Services	61
Database Products supported by the After-Sales Service	62
About DataGroup	64
DataGroup Clients	64

Market Consumption

Personal & Household Goods Maintenance Miscellaneous Revenues

Reference: 81149_L

This PDF Express report has 848 pages. Updated monthly.

Years covered: Historic data for the past 7 years, and Forecast data for the next 7 years.

Cost: \$950

Delivery: 24 hours as a downloaded PDF file, or shipped as a DVD-ROM.

Market Data in US\$

This report covers the following Markets:-

Market data is given in US\$ for each Country, by each Product listed below, by each Year: Historic data for the past 7 years, and Forecast data for the next 7 years.

PERSONAL + HOUSEHOLD GOODS MAINTENANCE MISCELLANEOUS REVENUES

- Personal & household goods maintenance Miscellaneous Lines
- 2. Motor vehicle mechanical & electrical repair + maintenance
- 3. Motor vehicle body, paint, & interior repair
- 4. Other motor vehicle care & maintenance
- 5. Commercial & industrial machinery & equipment repair + maintenance
- 6. Electronic & precision equipment repair + maintenance
- 7. Computer and data processing equipment repair + maintenance
- 8. Communications equipment repair + maintenance
- 9. Consumer electronics repair, incl radio, television, and VR
- 10. Medical, dental, and laboratory equipment repair + maintenance
- 11. Other electronic and precision equipment repair + maintenance
- 12. Personal & household goods repair + maintenance
- 13. Home and garden equipment repair
- 14. Appliance repair
- 15. Pleasure Vehicle repair + maintenance
- 16. Motorcycle and other personal motorized transportation equipment repair + maintenance

17 5:

- 17. Bicycle repair
- 18. Reupholstery and furniture repair
- 19. Musical instrument repair, maintenance, and tuning
- 20. Garment alteration and repair
- 21. Shoe and leather goods repair
- 22. Other personal and household goods repair
- 23. Other repair + maintenance
- 24. Merchandise sales
- 25. Merchandise sales: Fuels & lubricants
- 26. Parts sold separately, not included in repair work performed
- 27. Sale of new equipment & merchandise, excl parts

- 28. Sale of used equipment & merchandise, excl parts
- 29. Rental or lease of goods and / or equipment
- 30. All other receipts
- 31. All other operating receipts

NAICS / SIC coded reports and databases

This is a Market database which is designed to be compatible with U.S. government databases.

For NAICS / SIC coded reports and databases, the report structures are an analogue of U.S. Department of Commerce / U.S. Census databases, but in a worldwide context.

For a full explanation of the NAICS coding system see: http://www.census.gov/eos/www/naics/

These Products, Services & Revenue Lines codes and definitions are determined by the U.S. Government agencies.

PDF Express Description

Personal & Household Goods Maintenance Miscellaneous Revenues Report

The Personal & Household Goods Maintenance Miscellaneous Revenues PDF Express Report gives data on each of the Products & Markets listed by 2 Time series: 7 years Historic data and 7 years Forecast data.

Each of the 32 Products & Markets are quantified in US\$, by each year (7 historic & 7 forecast years).

Financial data is provided for Personal & Household Goods Maintenance Miscellaneous Revenues, by each year (7 historic & 7 forecast years), including complete aggregated Financials, Balance Sheets and Financial Margins and Ratios, by country.

A range of Industry Data is provided for Personal & Household Goods Maintenance Miscellaneous Revenues, by country, by year. The Industry Data is based on 32,006 Companies and Entities which Supply or Distribute Personal & Household Goods Maintenance Miscellaneous Revenues.

This Personal & Household Goods Maintenance Miscellaneous Revenues Report is a PDF Express Edition. 848 pages. Updated monthly.

- World Market Historic: US\$ Million 1. World Market Forecast: US\$ Million 2.
- Canada & USA Market Historic: US\$ Million 3.
- Canada & USA Market Forecast: US\$ Million 4.
- Central America Market Historic: US\$ Million 5.
- Central America Market Forecast: US\$ Million 6
- South America Market Historic: US\$ Million 7.
- South America Market Forecast: US\$ Million 8.
- Europe Market Historic: US\$ Million 9
- Europe Market Forecast: US\$ Million 10.
- 11. Eurasia Market Historic: US\$ Million
- 12. Eurasia Market Forecast: US\$ Million

- Middle East Market Historic: US\$ Million 13.
- Middle East Market Forecast: US\$ Million 14.
- Africa Market Historic: US\$ Million 15.
- Africa Market Forecast: US\$ Million 16.
- Asia Market Historic: US\$ Million 17.
- Asia Market Forecast: US\$ Million 18. Oceania Market Historic: US\$ Million 19.
- 20. Oceania Market Forecast: US\$ Million

- 21. Algeria Market Historic: US\$ Million
- Algeria Market Forecast: US\$ Million 22.
- Algeria Financials Historic 23.
- Algeria Financials Forecast 24.
- 25. Algeria Industry Norms
- Argentina Market Historic: US\$ Million 26.
- Argentina Market Forecast: US\$ Million 27.
- Argentina Financials Historic 28.
- Argentina Financials Forecast 29.
- Argentina Industry Norms 30.
- Australia Market Historic: US\$ Million 31.
- Australia Market Forecast : US\$ Million 32.
- 33. Australia Financials Historic
- Australia Financials Forecast 34.
- Australia Industry Norms 35.
- Austria Market Historic: US\$ Million 36.
- 37. Austria Market Forecast: US\$ Million
- 38. Austria Financials Historic
- Austria Financials Forecast 39.
- Austria Industry Norms 40.
- Azerbaijan Market Historic: US\$ Million 41.
- Azerbaijan Market Forecast : US\$ Million 42.
- Azerbaijan Financials Historic 43.
- Azerbaijan Financials Forecast 44.
- Azerbaijan Industry Norms 45.

- 46. Bahrain Market Historic: US\$ Million
- Bahrain Market Forecast: US\$ Million 47.
- Bahrain Financials Historic 48.
- **Bahrain Financials Forecast** 49.
- 50. Bahrain Industry Norms
- Bangladesh Market Historic: US\$ Million 51.
- Bangladesh Market Forecast: US\$ Million 52.
- 53. Bangladesh Financials Historic
- Bangladesh Financials Forecast 54.
- Bangladesh Industry Norms 55.
- Belarus Market Historic: US\$ Million 56.
- Belarus Market Forecast: US\$ Million 57.
- 58. Belarus Financials Historic
- Belarus Financials Forecast 59.
- Belarus Industry Norms 60.
- Belgium Market Historic: US\$ Million 61.
- 62. Belgium Market Forecast: US\$ Million
- 63. Belgium Financials Historic
- Belgium Financials Forecast 64. Belgium Industry Norms 65.
- Bolivia Market Historic: US\$ Million 66.
- Bolivia Market Forecast: US\$ Million 67.
- 68. Bolivia Financials Historic
- Bolivia Financials Forecast 69.
- **Bolivia Industry Norms** 70.

7.1. Bosnia & Herzegovina Market Historic: US\$ Million 7.2. Bosnia and Herzegovina Financials Historic 7.3. Bosnia and Herzegovina Financials Fisorocast 7.5. Bosnia and Herzegovina Financials Fisorocast 7.6. Bosnia and Herzegovina Financials Forecast 7.6. Bosnia and Herzegovina Industry Norms 7.7. Botiswana Market Forecast: US\$ Million 7.7. Botiswana Market Forecast: US\$ Million 7.8. Botiswana Financials Historic 7.9. Botiswana Financials Historic 7.9. Botiswana Financials Historic 7.9. Botiswana Financials Historic 7.9. Botiswana Financials Historic 8. Botiswana Financials Forecast 8. Botiswana Financials Forecast 8. Botiswana Financials Forecast 8. Botiswana Financials Historic 8. Botiswana Financials Historic 8. Botiswana Financials Historic 8. Botiswana Financials Historic 8. Brazil Inancials Historic 8. Brazil Inancials Historic 8. Brazil Industry Norms 8. Brazil Financials Historic US\$ Million 8. Bulgaria Financials Forecast 8. Brazil Industry Norms 8. Bulgaria Financials Forecast 9. Cambodia Market Firecast: US\$ Million 9. Cambodia Market Firecast: US\$ Million 9. Cambodia Market Firecast: US\$ Million 9. Cambodia Financials Firecast 9. Cambodia Financials Forecast 9. Cambodia Financials Firecast 9. Cambodia Financials Forecast 9. Cambodia Financials Firecast 9. Cambodia Financials Forecast 9. Cambodia Financials Financials 9. Cambodia Financials Forecast 9. Cambodia Financials Financials 9. Cambodia Financial				
7.3 Bosnia and Herzegovina Financials Fistoric 133. Cýprus Financials Forecast 7.5 Bosnia and Herzegovina Industry Norms 135. Cyprus Infancials Forecast 7.6 Botswan Market Forecast: US\$ Million 136. Cyprus Industry Norms 7.8 Botswana Market Forecast: US\$ Million 137. Czech Republic Market Forecast: US\$ Million 7.8 Botswana Financials Forecast 139. Czech Republic Financials Forecast 8. Botswana Financials Forecast 139. Czech Republic Financials Forecast 8. Botswana Financials Forecast 140. Denmark Market Forecast: US\$ Million 8. Brazil Market Forecast: US\$ Million 141. Denmark Market Forecast: US\$ Million 8. Brazil Financials Forecast 144. Denmark Financials Forecast 8. Brazil Financials Forecast 144. Denmark Financials Forecast 8. Brazil Industry Norms 145. Denmark Financials Forecast 8. Brazil Industry Norms 146. Denmark Financials Forecast 8. Brazil Industry Norms 146. Denmark Financials Forecast	71.	Bosnia & Herzegovina Market Historic : US\$ Million	131.	Cyprus Market Historic : US\$ Million
7.4. Bosnia and Herzegovina Financials Forecast 134. Cyprus Industry Norms 7.6. Botswana Market Historic: US\$ Million 136. Czech Republic Market Historic: US\$ Million 7.8. Botswana Market Forecast: US\$ Million 137. Czech Republic Market Historic: US\$ Million 7.8. Botswana Financials Forecast 139. Czech Republic Financials Historic 8.0. Botswana Industry Norms 140. Czech Republic Financials Forecast 8.0. Botswana Industry Norms 140. Czech Republic Industry Norms 8.1. Brazil Market Historic: US\$ Million 141. Denmark Market Historic: US\$ Million 8.2. Brazil Industry Norms 143. Denmark Financials Historic 8.4. Brazil Industry Norms 145. Denmark Financials Historic 8.6. Brazil Industry Norms 145. Denmark Financials Historic 8.6. Brazil Industry Norms 146. Ecuador Market Forecast: US\$ Million 8.7. Bulgaria Financials Forecast 144. Denmark Financials Forecast 8.8. Brazil Industry Norms 146. Ecuador Market Forecast: US\$ Mi		Bosnia & Herzegovina Market Forecast : US\$ Million		Cyprus Market Forecast : US\$ Million
75. Bosnia and Herzegovina Industry Norms 76. Botswana Market Historic: US\$ Million 77. Botswana Market Forecast: US\$ Million 78. Botswana Market Forecast: US\$ Million 79. Botswana Financials Historic 79. Botswana Financials Historic 79. Botswana Financials Historic 79. Botswana Financials Historic 79. Botswana Financials Forecast 79. Botswana Financials Forecast 81. Brazil Market Historic: US\$ Million 81. Brazil Market Historic: US\$ Million 81. Brazil Market Historic: US\$ Million 82. Brazil Market Forecast: US\$ Million 83. Brazil Financials Forecast 84. Brazil Financials Forecast 85. Bugaria Financials Forecast 86. Bugaria Market Forecast: US\$ Million 87. Bugaria Market Forecast: US\$ Million 88. Bugaria Market Forecast: US\$ Million 89. Bugaria Financials Forecast 89. Canada Market Historic: US\$ Million 89. Canada Market Historic: US\$ Million 89. Canada Market Financials Forecast 89. Canada Financials Forecast 89. Canada Financials Forecast 89. Canada Financials Forecast 89. Canada Financials Forecast 89. Estavalor Financials Forecast 89. Estavalor Financials Forecast 8	73.	Bosnia and Herzegovina Financials Historic	133.	
7.6 Botswana Market Historic : US\$ Million 136. Czech Republic Market Historic : US\$ Million 7.8 Botswana Financials Historic 138. Czech Republic Financials Historic 9. Botswana Financials Forecast 139. Czech Republic Financials Forecast 10. Botswana Industry Norms 140. Czech Republic Financials Forecast 11. Brazil Marker Historic : US\$ Million 141. Denmark Marker Historic : US\$ Million 12. Brazil Marker Historic : US\$ Million 142. Denmark Marker Historic : US\$ Million 18. Brazil Financials Fistoric 143. Denmark Industry Norms 18. Brazil Financials Fistoric 144. Denmark Financials Forecast 18. Brazil Financials Fistoric 145. Denmark Financials Fistoric : US\$ Million 18. Brazil Financials Fistoric 145. Denmark Financials Fistoric : US\$ Million 18. Bulgaria Financials Fistoric : US\$ Million 147. Ecuador Financials Fistoric : US\$ Million 19. Bulgaria Financials Fistoric : US\$ Million 151. Egypt Financials Fistoric : US\$ Million 20. Cambodia Market Fio	74.	Bosnia and Herzegovina Financials Forecast	134.	Cyprus Financials Forecast
77. Botswana Market Forecast: USS Million 78. Botswana Financials Historic 79. Botswana Financials Historic 79. Botswana Financials Forecast 80. Botswana Financials Forecast 81. Brazil Market Historic: USS Million 81. Brazil Market Historic: USS Million 82. Brazil Market Historic: USS Million 83. Brazil Market Historic: USS Million 84. Brazil Financials Forecast: USS Million 85. Brazil Financials Forecast: USS Million 86. Brazil Financials Forecast: USS Million 87. Bulgaria Market Forecast: USS Million 88. Bulgaria Market Historic: USS Million 89. Bulgaria Market Forecast: USS Million 89. Bulgaria Financials Forecast 80. Cambodia Market Forecast: USS Million 81. Cambodia Market Forecast: USS Million 82. Cambodia Financials Fistoric 83. Cambodia Financials Fistoric 84. Cambodia Financials Fistoric 85. Cambodia Financials Fistoric 86. Canada Market Forecast: USS Million 87. Canada Market Forecast: USS Million 88. Eastwald Financials Forecast 89. Cambodia Financials Financials 89. Cambodia Financials	75.	Bosnia and Herzegovina Industry Norms	135.	Cyprus Industry Norms
7.8 Botswana Financials Fistoric 138. Czech Republic Financials Historic 9. Botswana Financials Forecast 139. Czech Republic Industry Norms 8. Brazil Marker Historic: US\$ Million 140. Czech Republic Industry Norms 8. Brazil Marker Historic: US\$ Million 141. Denmark Marker Historic: US\$ Million 8. Brazil Financials Fistoric 143. Denmark Financials Forecast 8. Brazil Financials Fistoric 143. Denmark Financials Forecast 8. Brazil Financials Fistoric 145. Denmark Financials Forecast 8. Brazil Financials Fistoric 146. Ecuador Marker Historic: US\$ Million 8. Bugaria Marker Historic: US\$ Million 147. Ecuador Financials Forecast: US\$ Million 8. Bugaria Financials Fistoric 148. Ecuador Financials Forecast 9. Bugaria Financials Fistoric 151. Egypt Marker Historic: US\$ Million 9. Cambodia Marker Historic: US\$ Million 151. Egypt Financials Fistoric 9. Cambodia Marker Forecast: US\$ Million 152. Egypt Financials Forecast	76.	Botswana Market Historic : US\$ Million	136.	Czech Republic Market Historic : US\$ Million
78. Botswana Financials Fistoric 79. Botswana Financials Forecast 80. Botswana Industry Norms 81. Brazil Market Historic: US\$ Million 82. Brazil Market Historic: US\$ Million 83. Brazil Inancials Fistoric 84. Brazil Inancials Fistoric 85. Brazil Inancials Fistoric 86. Brazil Industry Norms 86. Brazil Industry Norms 87. Brazil Industry Norms 88. Brazil Industry Norms 88. Brazil Industry Norms 89. Brazil Industry Norms 89. Brazil Industry Norms 89. Brazil Industry Norms 80. Bulgaria Market Historic: US\$ Million 81. Bulgaria Market Forecast: US\$ Million 82. Bulgaria Market Forecast: US\$ Million 83. Bulgaria Market Forecast: US\$ Million 84. Bulgaria Financials Forecast 85. Brazil Industry Norms 86. Bulgaria Market Forecast: US\$ Million 87. Bulgaria Financials Forecast 88. Bulgaria Financials Forecast 89. Bulgaria Financials Financials Forecast 89. Bulgaria Financials Financials Forecast 89. Bulgaria Financials Financials 89. Cambodia Market Historic: US\$ Million 80. Cambodia Financials Financials 80. Cambodia Financials Financials 80. Cambodia Financials Financials 80. Cambodia Fina	77.	Botswana Market Forecast : US\$ Million	137.	Czech Republic Market Forecast : US\$ Million
79. Botswana Industry Norms 140. Czech Republic Financials Forecast 80. Botswana Industry Norms 141. Czech Republic Industry Norms 81. Brazil Market Fiorecast: US\$ Million 141. Denmark Market Flistoric: US\$ Million 82. Brazil Market Forecast: US\$ Million 143. Denmark Financials Flistoric 83. Brazil Financials Forecast 144. Denmark Financials Forecast 84. Brazil Financials Forecast 144. Denmark Financials Forecast 85. Bulgaria Market Financials Forecast 145. Denmark Industry Norms 86. Bulgaria Market Forecast: US\$ Million 147. Ecuador Market Historic: US\$ Million 87. Bulgaria Financials Forecast 149. Ecuador Financials Flistoric 88. Bulgaria Financials Forecast 149. Ecuador Financials Historic 90. Cambodia Market Fistoric: US\$ Million 151. Egypt Market Historic: US\$ Million 91. Cambodia Financials Historic 153. Egypt Financials Forecast 94. Cambodia Financials Filosoric 153. Egypt Financials Forecast	78.	Botswana Financials Historic	138.	
80. Botswana Industry Norms 140. Czech Republic Industry Norms 81. Brazil Market Historic : US\$ Million 142. Denmark Market Historic : US\$ Million 82. Brazil Financials Historic 143. Denmark Market Historic : US\$ Million 84. Brazil Financials Forecast 144. Denmark Financials Historic 85. Brazil Financials Forecast 145. Denmark Financials Forecast 86. Bulgaria Market Historic: US\$ Million 146. Ecuador Market Forecast: US\$ Million 87. Bulgaria Financials Historic 148. Ecuador Financials Fistoric 89. Bulgaria Financials Historic 148. Ecuador Financials Forecast 90. Bulgaria Industry Norms 150. Ecuador Financials Forecast 91. Cambodia Market Historic: US\$ Million 151. Egypt Market Forecast: US\$ Million 92. Cambodia Market Forecast: US\$ Million 152. Egypt Financials Historic 93. Cambodia Financials Forecast 154. Egypt Financials Forecast 94. Cambodia Financials Forecast 155. Egypt Industry Norms	79.	Botswana Financials Forecast	139.	
81. Brazil Market Florecast : USS Million 141. Denmark Market Florecast : USS Million 82. Brazil Financials Historic 143. Denmark Financials Historic 84. Brazil Financials Forecast 144. Denmark Financials Forecast 85. Brazil Industry Norms 145. Denmark Historic : USS Million 86. Bulgaria Market Florecast : USS Million 147. Ecuador Market Historic : USS Million 88. Bulgaria Financials Historic 148. Ecuador Market Historic : USS Million 89. Bulgaria Financials Forecast 149. Ecuador Financials Forecast 90. Bulgaria Financials Forecast 149. Ecuador Financials Forecast 91. Cambodia Market Historic : USS Million 151. Egypt Market Historic : USS Million 92. Cambodia Financials Historic 153. Egypt Financials Forecast 94. Cambodia Financials Forecast 154. Egypt Industry Norms 95. Cambodia Financials Forecast 154. Egypt Industry Norms 96. Canada Market Historic : USS Million 156. El Salvador Market Historic : USS Million <td>80.</td> <td>Botswana Industry Norms</td> <td>140.</td> <td></td>	80.	Botswana Industry Norms	140.	
82. Brazil Market Forecast: US\$ Million 142. Denmark Market Forecast: US\$ Million 84. Brazil Financials Forecast 144. Denmark Financials Forecast 85. Brazil Industry Norms 145. Denmark Financials Forecast 86. Bulgaria Market Historic: US\$ Million 146. Ecuador Market Forecast: US\$ Million 87. Bulgaria Financials Historic 148. Ecuador Financials Forecast: US\$ Million 89. Bulgaria Financials Forecast 149. Ecuador Financials Forecast 89. Bulgaria Industry Norms 150. Ecuador Financials Forecast 90. Bulgaria Industry Norms 150. Ecuador Industry Norms 91. Cambodia Market Historic: US\$ Million 151. Egypt Market Forecast: US\$ Million 92. Cambodia Financials Forecast 154. Egypt Financials Historic 94. Cambodia Financials Forecast 154. Egypt Financials Financials Forecast 95. Cambodia Financials Forecast 155. Egypt Industry Norms 96. Canada Market Historic: US\$ Million 157. El Salvador Market Filtoric: US\$ Million </td <td></td> <td></td> <td>141.</td> <td>•</td>			141.	•
83. Brazil Financials Historic 143. Denmark Financials Forecast 84. Brazil Financials Forecast 144. Denmark Inancials Forecast 85. Brazil Industry Norms 145. Denmark Industry Norms 86. Bulgaria Market Historic : US\$ Million 147. Ecuador Market Historic : US\$ Million 87. Bulgaria Financials Historic 148. Ecuador Financials Forecast 98. Bulgaria Financials Historic 148. Ecuador Financials Forecast 90. Bulgaria Industry Norms 150. Ecuador Industry Norms 91. Cambodia Market Historic : US\$ Million 151. Egypt Market Historic : US\$ Million 92. Cambodia Financials Historic 153. Egypt Financials Forecast 94. Cambodia Financials Forecast 154. Egypt Financials Forecast 95. Cambodia Industry Norms 155. Egypt Financials Forecast 96. Canada Market Historic : US\$ Million 157. El Salvador Market Historic : US\$ Million 97. Canada Financials Historic 158. El Salvador Market Forecast : US\$ Million		·		·
84.5 Brazil Industry Norms 144. Denmark Industry Norms 86. Bulgaria Market Historic : US\$ Million 146. Ecuador Market Historic : US\$ Million 87. Bulgaria Market Forecast : US\$ Million 147. Ecuador Market Historic : US\$ Million 88. Bulgaria Financials Historic 148. Ecuador Financials Historic 89. Bulgaria Industry Norms 150. Ecuador Financials Forecast 90. Bulgaria Industry Norms 150. Ecuador Industry Norms 91. Cambodia Market Historic : US\$ Million 151. Egypt Market Forecast : US\$ Million 92. Cambodia Financials Forecast 153. Egypt Financials Forecast : US\$ Million 93. Cambodia Industry Norms 155. Egypt Industry Norms 96. Canada Market Historic : US\$ Million 156. El Salvador Market Historic : US\$ Million 97. Canada Market Forecast : US\$ Million 156. El Salvador Market Historic : US\$ Million 98. Canada Industry Norms 160. El Salvador Market Forecast : US\$ Million 199. Canada Financials Forecast 159. El Salvador Fina				
85. Brazil Industry Norms 145. Denmark Industry Norms 86. Bulgaria Market Historic: US\$ Million 147. Ecuador Market Historic: US\$ Million 87. Bulgaria Market Forecast: US\$ Million 147. Ecuador Inancials Historic 88. Bulgaria Financials Historic 148. Ecuador Financials Forecast 90. Bulgaria Industry Norms 150. Ecuador Industry Norms 91. Cambodia Market Historic: US\$ Million 151. Egypt Market Historic: US\$ Million 92. Cambodia Financials Historic 153. Egypt Financials Historic 93. Cambodia Financials Forecast 154. Egypt Financials Historic 94. Cambodia Financials Forecast 154. Egypt Financials Forecast 95. Cambodia Financials Forecast 155. Egypt Industry Norms 96. Canada Market Historic: US\$ Million 157. El Salvador Market Historic: US\$ Million 97. Canada Financials Historic 158. El Salvador Financials Forecast 109. Canada Financials Forecast 159. El Salvador Industry Norms 100. <td></td> <td></td> <td>_</td> <td></td>			_	
86. Bulgaria Market Historic: US\$ Million 146. Ecuador Market Historic: US\$ Million 87. Bulgaria Market Forecast: US\$ Million 147. Ecuador Market Forecast: US\$ Million 88. Bulgaria Financials Forecast 149. Ecuador Financials Historic 89. Bulgaria Industry Norms 150. Ecuador Industry Norms 91. Cambodia Market Forecast: US\$ Million 151. Egypt Market Forecast: US\$ Million 92. Cambodia Briancials Forecast US\$ Million 152. Egypt Market Forecast: US\$ Million 93. Cambodia Financials Forecast 153. Egypt Inancials Forecast US\$ Million 94. Cambodia Industry Norms 155. Egypt Inancials Forecast Egypt Inancials Forecast 95. Camada Market Historic: US\$ Million 157. El Salvador Market Forecast: US\$ Million 158. El Salvador Market Historic: US\$ Million 96. Canada Financials Historic 158. El Salvador Market Forecast: US\$ Million 97. Canada Industry Norms 160. El Salvador Financials Forecast 100. Canada Industry Norms 160. El Salvador				
88. Bulgaria Financials Historic 89. Bulgaria Financials Forecast 89. Bulgaria Industry Norms 89. Cambodia Market Fistoric: US\$ Million 89. Cambodia Market Forecast: US\$ Million 89. Cambodia Financials Historic 89. Cambodia Financials Historic 89. Cambodia Financials Historic 89. Cambodia Financials Forecast 89. Cambodia Industry Norms 89. Canada Market Historic: US\$ Million 89. Canada Market Historic: US\$ Million 89. Canada Financials Historic 89. Canada Financials Forecast 800. Canada Industry Norms 800. Canada Industry Norms 801. Chile Market Historic: US\$ Million 802. Chile Market Forecast: US\$ Million 803. Chile Financials Forecast 804. Chile Market Forecast: US\$ Million 805. Chile Market Forecast: US\$ Million 806. Chile Market Forecast: US\$ Million 807. Chile Market Forecast: US\$ Million 808. Chile Financials Forecast 809. Chile Financials Forecast 809. Chile Market Forecast: US\$ Million 809. Chile Financials Forecast 800. Chile Financials Forecast 800. Chile Financials Forecast 800. Chile Financials Forecast 801. Chile Financials Forecast 802. Chile Financials Forecast 803. Chile Financials Forecast 804. Chile Financials Forecast 805. Chile Financials Forecast 806. Chile Market Historic: US\$ Million 807. Chile Market Historic: US\$ Million 808. Chile Financials Forecast 809. Chile Financials				
88. Bulgaria Financials Historic 89. Bulgaria Financials Forecast 89. Bulgaria Industry Norms 89. Cambodia Market Historic: US\$ Million 89. Cambodia Market Forecast: US\$ Million 89. Cambodia Financials Forecast 89. Bulgaria Industry Norms 89. Cambodia Industry Forecast: US\$ Million 89. Cambodia Industry Norms 89. Cambodia Financials Historic 89. Cambodia Industry Norms 89. Cambodia Industry Norms 89. Camada Market Historic: US\$ Million 89. Canada Market Historic: US\$ Million 80. Canada Market Forecast: US\$ Million 80. Canada Market Forecast: US\$ Million 81. Canada Market Forecast: US\$ Million 82. Canada Market Forecast: US\$ Million 83. Canada Industry Norms 84. Canada Industry Norms 85. Canada Industry Norms 86. Canada Industry Norms 86. Canada Industry Norms 87. Canada Industry Norms 88. Canada Industry Norms 89. Canada Industry Norms 89				
89. Bulgaria Industry Norms 150. Ecuador Industry Norms 90. Bulgaria Industry Norms 150. Ecuador Industry Norms 91. Cambodia Market Historic: US\$ Million 151. Egypt Market Historic: US\$ Million 92. Cambodia Market Forecast: US\$ Million 152. Egypt Financials Historic 94. Cambodia Financials Forecast 154. Egypt Financials Historic 95. Cambodia Financials Forecast 154. Egypt Industry Norms 96. Canada Market Historic: US\$ Million 156. El Salvador Market Historic: US\$ Million 97. Canada Market Forecast: US\$ Million 157. El Salvador Financials Historic 98. Canada Financials Historic 158. El Salvador Financials Historic 99. Canada Industry Norms 159. El Salvador Financials Forecast 100. Canada Industry Norms 160. El Salvador Financials Forecast 101. Chile Market Historic: US\$ Million 161. Estonia Market Historic: US\$ Million 102. Chile Market Forecast: US\$ Million 162. Estonia Market Forecast: US\$ Million				
90. Bulgaria Industry Norms 91. Cambodia Market Historic : US\$ Million 92. Cambodia Market Forecast : US\$ Million 93. Cambodia Financials Historic 94. Cambodia Financials Historic 95. Cambodia Financials Forecast 96. Cambodia Industry Norms 97. Canada Market Forecast : US\$ Million 98. Canada Market Historic : US\$ Million 99. Canada Market Historic : US\$ Million 97. Canada Market Forecast : US\$ Million 98. Canada Market Forecast : US\$ Million 98. Canada Financials Forecast 99. Canada Financials Forecast 90. Chile Market Forecast : US\$ Million 91. Chile Market Forecast : US\$ Million 92. Chile Market Forecast : US\$ Million 93. Chile Financials Forecast 94. Chile Financials Forecast 95. Chile Industry Norms 96. Chile Industry Norms 97. Chile Industry Norms 98. Canada Financials Forecast 98. Financials Forecast 98. Financials Forecast 99. Canada Financials Forecast 99. Canada Financials Forecast 99. Canada Financials Forecast 99. Canada Market Forecast : US\$ Million 90. China Financials Forecast 90. China Financials Fin			_	
92. Cambodia Market Historic : US\$ Million 93. Cambodia Financials Historic 94. Cambodia Financials Historic 95. Cambodia Financials Forecast 96. Cambodia Financials Forecast 97. Cambodia Financials Forecast 98. Cambodia Financials Forecast 99. Cambodia Historic 99. Canada Market Historic: US\$ Million 97. Canada Market Historic: US\$ Million 98. Canada Market Forecast 99. Canada Financials Fistoric 99. Canada Financials Forecast 159. El Salvador Market Forecast: US\$ Million 157. El Salvador Market Forecast: US\$ Million 158. El Salvador Financials Historic 158. El Salvador Financials Historic 159. El Salvador Financials Forecast 159. El Salvador Financials Historic 150. Canada Financials Forecast 150. Canada Industry Norms 160. Canada Industry Norms 161. Estonia Market Historic: US\$ Million 162. Estonia Market Forecast: US\$ Million 163. Chile Market Forecast: US\$ Million 164. Chile Financials Historic 165. Chile Industry Norms 166. Chile Industry Norms 167. Finland Market Forecast: US\$ Million 168. China Market Forecast: US\$ Million 169. China Market Forecast: US\$ Million 160. China Financials Historic 161. Estonia Historic: US\$ Million 162. Estonia Financials Forecast 163. Chile Financials Forecast 164. Estonia Financials Forecast 165. Chile Industry Norms 166. China Financials Forecast 167. Finland Market Firecast: US\$ Million 168. China Financials Forecast 169. China Financials Forecast 169. China Financials Forecast 170. China Market Forecast: US\$ Million 171. Colombia Market Forecast: US\$ Million 172. France Market Firecast: US\$ Million 173. Colombia Financials Firecast 174. France Financials Firecast 175. Colombia Financials Historic 176. Costa Rica Market Forecast: US\$ Million 177. France Market Firecast: US\$ Million 178. Costa Rica Market Forecast: US\$ Million 179. France Industry Norms 170. Coratia Market Firecast: US\$ Million 171. Costa Rica Financials Forecast 179. French Guiana Market Forecas				
92. Cambodia Market Forecast : US\$ Million 152. Egypt Market Forecast : US\$ Million 93. Cambodia Financials Historic 153. Egypt Financials Forecast 94. Cambodia Financials Forecast 154. Egypt Financials Forecast 95. Cambodia Industry Norms 155. Egypt Industry Norms 96. Canada Market Historic : US\$ Million 156. El Salvador Market Historic : US\$ Million 97. Canada Financials Historic 158. El Salvador Market Historic : US\$ Million 98. Canada Financials Forecast 159. El Salvador Industry Norms 100. Canada Industry Norms 160. El Salvador Industry Norms 101. Chile Market Historic : US\$ Million 161. Estonia Market Historic : US\$ Million 102. Chile Market Forecast : US\$ Million 162. Estonia Financials Forecast 103. Chile Financials Forecast 164. Estonia Financials Historic 104. Chile Financials Forecast 164. Estonia Financials Forecast 105. Chile Industry Norms 165. Estonia Financials Forecast				
93. Cambodia Financials Historic 94. Cambodia Financials Forecast 154. Egypt Financials Forecast 95. Cambodia Industry Norms 155. Egypt Industry Norms 96. Canada Market Historic: US\$ Million 156. El Salvador Market Historic: US\$ Million 97. Canada Briancials Historic 158. El Salvador Financials Historic 98. Canada Financials Historic 158. El Salvador Financials Historic 99. Canada Industry Norms 160. El Salvador Financials Historic 101. Chile Market Historic: US\$ Million 161. Estonia Market Historic: US\$ Million 102. Chile Market Forecast: US\$ Million 162. Estonia Market Historic: US\$ Million 103. Chile Financials Historic 163. Estonia Financials Historic 104. Chile Industry Norms 166. Estonia Industry Norms 105. Chile Industry Norms 166. Estonia Industry Norms 106. Chile Industry Norms 166. Finland Market Historic: US\$ Million 107. China Market Forecast: US\$ Million 167.				The state of the s
94. Cambodia Financials Forecast 95. Cambodia Industry Norms 96. Canada Market Historic : US\$ Million 97. Canada Market Forecast : US\$ Million 98. Canada Financials Historic 99. Canada Financials Historic 99. Canada Financials Historic 99. Canada Financials Forecast 159. El Salvador Market Forecast : US\$ Million 161. Chile Market Historic : US\$ Million 162. Chile Market Historic : US\$ Million 163. Estonia Market Historic : US\$ Million 164. Chile Financials Historic 165. Chile Market Historic : US\$ Million 166. Chile Financials Forecast 167. Chile Financials Forecast 168. Estonia Financials Forecast 169. Chile Market Forecast : US\$ Million 160. Chile Financials Forecast 161. Chile Financials Forecast 162. Estonia Market Forecast : US\$ Million 163. Estonia Industry Norms 165. Estonia Industry Norms 166. Chile Industry Norms 167. Chile Industry Norms 168. Estonia Industry Norms 169. China Market Historic : US\$ Million 160. China Market Forecast : US\$ Million 161. China Market Forecast : US\$ Million 162. China Industry Norms 163. Estonia Industry Norms 164. China Financials Forecast 165. China Industry Norms 166. Finland Market Forecast : US\$ Million 167. China Market Historic : US\$ Million 168. Finland Financials Forecast 169. China Financials Forecast 169. China Financials Forecast 169. China Financials Forecast 170. China Financials Forecast 170. China Financials Forecast 170. Colombia Market Historic : US\$ Million 171. France Market Historic : US\$ Million 172. Colombia Financials Historic 173. France Financials Historic 174. France Financials Historic 175. France Industry Norms 176. Costa Rica Market Forecast : US\$ Million 177. France Minancials Historic : US\$ Million 178. Costa Rica Market Forecast : US\$ Million 179. France Minancials Historic : US\$ Million 170. Costa Rica Market Forecast : US\$ Million 171. Costa Rica Market Forecast : US\$ Million 172. Costa Rica Financials Forecast 173. France Financials Historic : US\$ Million 174. France Financials Historic : US\$ Million 175. French Guiana Financials Histori		·		
95. Cambodia Industry Norms 96. Canada Market Historic : US\$ Million 97. Canada Market Florecast : US\$ Million 98. Canada Financials Historic 99. Canada Financials Historic 158. El Salvador Market Forecast : US\$ Million 157. El Salvador Financials Historic 158. El Salvador Financials Historic 159. Canada Financials Forecast 159. El Salvador Financials Historic 160. Canada Industry Norms 160. El Salvador Industry Norms 161. Estonia Market Historic : US\$ Million 162. Chile Market Historic : US\$ Million 163. Estonia Market Historic : US\$ Million 164. Estonia Financials Historic 165. Chile Financials Forecast 166. Estonia Financials Forecast 167. Estonia Financials Forecast 168. Estonia Financials Forecast 169. Chile Industry Norms 160. China Market Historic : US\$ Million 160. China Market Historic : US\$ Million 161. Estonia Financials Forecast 162. Estonia Financials Forecast 163. Estonia Financials Forecast 164. Estonia Financials Forecast 165. Estonia Industry Norms 166. China Market Historic : US\$ Million 167. China Market Forecast : US\$ Million 168. China Financials Historic 168. China Financials Historic 169. China Financials Forecast 170. China Industry Norms 170. Finland Market Forecast : US\$ Million 171. Colombia Market Historic : US\$ Million 172. France Market Historic : US\$ Million 173. France Market Historic : US\$ Million 174. Colombia Financials Historic 175. France Industry Norms 176. Colombia Financials Historic 177. France Financials Historic 178. France Financials Historic 179. France Financials Historic : US\$ Million 170. Costa Rica Rica Market Historic : US\$ Million 171. Costa Rica Financials Historic 172. France Financials Historic : US\$ Million 173. France Financials Historic : US\$ Million 174. Costa Rica Financials Historic 175. France Industry Norms 176. French Guiana Financials Historic 177. French Guiana Financials Historic 178. French Guiana Financials Historic 179. Costa Rica Financials Forecast 179. French Guiana Financials Historic 170. Costa Rica Financials Forecast 179. French Guiana				•••
96. Canada Market Historic : US\$ Million 97. Canada Market Forecast : US\$ Million 98. Canada Financials Historic 98. Canada Financials Historic 99. Canada Financials Historic 99. Canada Financials Forecast 159. El Salvador Financials Historic 150. Canada Financials Forecast 150. El Salvador Financials Forecast 151. El Salvador Financials Forecast 152. El Salvador Financials Forecast 153. El Salvador Financials Forecast 154. El Salvador Financials Forecast 155. El Salvador Industry Norms 160. Chile Market Historic : US\$ Million 161. Estonia Market Historic : US\$ Million 162. Estonia Market Historic : US\$ Million 163. Chile Financials Historic 164. Estonia Financials Forecast 165. Chile Industry Norms 166. China Market Historic : US\$ Million 167. China Market Historic : US\$ Million 168. China Market Historic : US\$ Million 169. China Market Forecast : US\$ Million 160. China Market Forecast : US\$ Million 161. Estonia Financials Forecast 162. Estonia Financials Forecast 163. Estonia Financials Forecast 164. Estonia Financials Forecast 165. Estonia Industry Norms 166. Finland Market Historic : US\$ Million 167. Finland Market Historic : US\$ Million 168. Finland Financials Historic 169. China Financials Forecast 169. Finland Financials Historic 170. Finland Industry Norms 170. Finland Industry Norms 170. Finland Industry Norms 171. Colombia Market Historic : US\$ Million 172. France Market Historic : US\$ Million 173. France Financials Historic 174. France Financials Historic 175. France Financials Historic : US\$ Million 176. French Guiana Market Forecast : US\$ Million 177. Costa Rica Market Historic : US\$ Million 178. French Guiana Financials Historic 179. French Guiana Financials Historic 179. French Guiana Financials Historic 179. French Guiana Financials Historic 170. Costa Rica Financials Forecast 170. Costa Rica Financials Forecast 171. Costa Rica Market Historic : US\$ Million 172. Costa Rica Financials Forecast 173. French Guiana Financials Historic 174. French Guiana Financials Historic 175. French Guiana Financi				
97. Canada Market Forecast : US\$ Million 157. El Salvador Market Forecast : US\$ Million 98. Canada Financials Historic 158. El Salvador Financials Historic 99. Canada Financials Forecast 159. El Salvador Financials Forecast 100. Canada Industry Norms 160. El Salvador Industry Norms 101. Chile Market Historic : US\$ Million 162. Estonia Market Historic : US\$ Million 102. Chile Market Forecast : US\$ Million 162. Estonia Financials Historic 103. Chile Financials Historic 163. Estonia Financials Forecast 104. Chile Financials Forecast 164. Estonia Financials Forecast 105. Chile Industry Norms 165. Estonia Industry Norms 106. China Market Historic : US\$ Million 166. Finland Market Historic : US\$ Million 107. China Financials Forecast : US\$ Million 167. Finland Financials Forecast : US\$ Million 108. China Industry Norms 170. Finland Industry Norms 110. China Industry Norms 170. Finland Industry Norms 111. Colombia Market Historic : US\$ Million 171. <td></td> <td></td> <td></td> <td></td>				
98. Canada Financials Historic 99. Canada Financials Forecast 159. El Salvador Financials Historic 99. Canada Industry Norms 160. El Salvador Financials Forecast 101. Chile Market Pistoric: U\$\$ Million 161. Estonia Market Historic: U\$\$ Million 162. Estonia Market Forecast: U\$\$ Million 163. Chile Market Forecast: U\$\$ Million 164. Chile Financials Historic 165. Estonia Financials Fistoric 166. Chile Financials Forecast 167. Chile Market Forecast: U\$\$ Million 168. Chile Financials Forecast 169. Chile Market Historic: U\$\$ Million 160. China Market Historic: U\$\$ Million 160. China Market Historic: U\$\$ Million 161. Estonia Financials Forecast 162. Estonia Financials Forecast 163. Estonia Financials Forecast 164. Estonia Financials Forecast 165. Estonia Industry Norms 166. China Market Historic: U\$\$ Million 167. China Market Historic: U\$\$ Million 168. China Financials Historic 168. Finland Market Historic 169. China Financials Forecast 169. Finland Industry Norms 170. Finland Industry Norms 171. Colombia Market Historic: U\$\$ Million 172. France Market Historic: U\$\$ Million 173. France Financials Historic 174. France Financials Historic 175. France Financials Historic 176. Costa Rica Market Historic: U\$\$ Million 177. France Financials Historic 178. France Financials Historic: U\$\$ Million 179. Costa Rica Market Historic: U\$\$ Million 170. Costa Rica Market Historic: U\$\$ Million 171. French Guiana Market Historic: U\$\$ Million 172. Costa Rica Financials Historic 173. French Guiana Market Historic: U\$\$ Million 174. French Guiana Market Historic: U\$\$ Million 175. French Guiana Financials Historic 176. French Guiana Financials Historic 177. French Guiana Financials Historic 178. Croatia Market Forecast: U\$\$ Million 180. French Guiana Financials Historic 181. Georgia Financials Historic 182. Georgia Financials Historic 183. Georgia Financials Historic 184. Georgia Financials Historic 185. Georgia Financials Forecast 186. Germany Market Historic: U\$\$ Million 187. Cotatia Market Forecast: U\$\$ Million 188. Georgia Financials Fore				•
99. Canada Financials Forecast 159. El Salvador Financials Forecast 100. Canada Industry Norms 160. El Salvador Industry Norms 101. Chile Market Historic: US\$ Million 161. Estonia Market Historic: US\$ Million 102. Chile Market Forecast: US\$ Million 162. Estonia Market Forecast: US\$ Million 103. Chile Financials Historic 163. Estonia Financials Historic 104. Chile Financials Forecast 164. Estonia Financials Historic 105. Chile Industry Norms 165. Estonia Industry Norms 106. China Market Historic: US\$ Million 166. Finland Market Forecast: US\$ Million 107. China Financials Historic 168. Finland Financials Historic 109. China Financials Forecast 169. Finland Financials Forecast 110. China Industry Norms 170. Finland Industry Norms 111. Colombia Market Historic: US\$ Million 171. France Market Historic: US\$ Million 112. Colombia Financials Forecast 174. France Financials Historic 113. Colombia Financials Forecast 174. France Financials Forecast 115. Colombia Industry Norms 175. France Houlana Market Fistoric: US\$ Million	-	·		El Salvador Market Forecast : US\$ Million
100. Canada Industry Norms 160. El Salvador Industry Norms 101. Chile Market Historic : US\$ Million 161. Estonia Market Florecast : US\$ Million 102. Chile Financials Historic 163. Estonia Financials Historic 104. Chile Financials Forecast 164. Estonia Financials Forecast 105. Chile Industry Norms 165. Estonia Industry Norms 106. China Market Historic : US\$ Million 166. Finland Market Historic : US\$ Million 107. China Financials Historic 168. Finland Financials Historic 109. China Financials Forecast 169. Finland Financials Forecast 100. China Financials Forecast 169. Finland Industry Norms 111. Colombia Market Historic : US\$ Million 171. France Market Historic : US\$ Million 112. Colombia Market Forecast : US\$ Million 172. France Market Forecast : US\$ Million 113. Colombia Financials Forecast 174. France Financials Historic 114. Colombia Industry Norms 175. France Industry Norms 116. Costa Rica Market Forecast : US\$ Million 176. F		Canada Financials Historic	158.	
101. Chile Market Historic : US\$ Million 161. Estonia Market Historic : US\$ Million 102. Chile Market Forecast : US\$ Million 162. Estonia Market Forecast : US\$ Million 103. Chile Financials Historic 163. Estonia Financials Historic 104. Chile Industry Norms 165. Estonia Financials Forecast 105. Chile Industry Norms 165. Estonia Industry Norms 106. China Market Historic : US\$ Million 166. Finland Market Historic : US\$ Million 107. China Market Forecast : US\$ Million 167. Finland Market Forecast : US\$ Million 108. China Financials Historic 168. Finland Financials Historic 109. China Financials Forecast 169. Finland Industry Norms 110. China Industry Norms 170. Finland Industry Norms 111. Colombia Market Historic : US\$ Million 171. France Market Historic : US\$ Million 112. Colombia Financials Historic 173. France Market Forecast : US\$ Million 113. Colombia Financials Historic : US\$ Million 175. France Industry Norms 116. Costa Rica Market Historic : US\$ Million<	99.	Canada Financials Forecast	159.	El Salvador Financials Forecast
102. Chile Market Forecast : US\$ Million 162. Estonia Market Forecast : US\$ Million 103. Chile Financials Historic 163. Estonia Financials Historic 104. Chile Financials Forecast 164. Estonia Industry Norms 105. Chile Industry Norms 165. Estonia Industry Norms 106. China Market Historic : US\$ Million 166. Finland Market Historic : US\$ Million 107. China Market Forecast : US\$ Million 167. Finland Market Forecast : US\$ Million 108. China Financials Historic 168. Finland Financials Historic 109. China Financials Forecast 169. Finland Financials Forecast 110. China Industry Norms 170. Finland Industry Norms 111. Colombia Market Historic : US\$ Million 171. France Market Historic : US\$ Million 112. Colombia Financials Historic 173. France Market Forecast : US\$ Million 113. Colombia Financials Forecast 174. France Financials Forecast 115. Colombia Industry Norms 175. France Industry Norms 116. Costa Rica Market Historic : US\$ Million 176. <	100.	Canada Industry Norms	160.	El Salvador Industry Norms
103.Chile Financials Historic163.Estonia Financials Historic104.Chile Financials Forecast164.Estonia Financials Forecast105.Chile Industry Norms165.Estonia Industry Norms106.China Market Historic : US\$ Million166.Finland Market Historic : US\$ Million107.China Market Forecast : US\$ Million167.Finland Financials Historic108.China Financials Historic168.Finland Financials Historic109.China Financials Forecast169.Finland Financials Forecast110.China Industry Norms170.Finland Industry Norms111.Colombia Market Historic : US\$ Million171.France Market Historic : US\$ Million112.Colombia Market Forecast : US\$ Million172.France Market Forecast : US\$ Million113.Colombia Financials Historic173.France Financials Forecast114.Colombia Financials Forecast174.France Financials Forecast115.Colombia Industry Norms175.France Industry Norms116.Costa Rica Market Historic : US\$ Million177.French Guiana Market Historic : US\$ Million117.Costa Rica Market Forecast : US\$ Million177.French Guiana Market Forecast : US\$ Million118.Costa Rica Financials Forecast179.French Guiana Financials Historic120.Costa Rica Industry Norms180.French Guiana Industry Norms121.Croatia Market Historic : US\$ Million181.Georgia Market Historic : US\$ Million <t< td=""><td>101.</td><td>Chile Market Historic : US\$ Million</td><td>161.</td><td>Estonia Market Historic : US\$ Million</td></t<>	101.	Chile Market Historic : US\$ Million	161.	Estonia Market Historic : US\$ Million
104.Chile Financials Forecast164.Estonia Financials Forecast105.Chile Industry Norms165.Estonia Industry Norms106.China Market Historic : US\$ Million166.Finland Market Historic : US\$ Million107.China Market Forecast : US\$ Million167.Finland Market Forecast : US\$ Million108.China Financials Historic168.Finland Financials Historic109.China Financials Forecast169.Finland Industry Norms110.China Industry Norms170.Finland Industry Norms111.Colombia Market Historic : US\$ Million171.France Market Historic : US\$ Million112.Colombia Market Forecast : US\$ Million172.France Market Forecast : US\$ Million113.Colombia Financials Historic173.France Financials Historic114.Colombia Industry Norms175.France Industry Norms115.Colombia Industry Norms175.France Industry Norms116.Costa Rica Market Historic : US\$ Million176.French Guiana Market Historic : US\$ Million117.Costa Rica Binancials Historic178.French Guiana Financials Historic119.Costa Rica Industry Norms180.French Guiana Financials Forecast120.Costa Rica Industry Norms180.French Guiana Industry Norms121.Croatia Market Historic : US\$ Million181.Georgia Market Historic : US\$ Million122.Croatia Financials Historic183.Georgia Financials Historic124.Croatia F	102.	Chile Market Forecast : US\$ Million	162.	Estonia Market Forecast : US\$ Million
105.Chile Industry Norms165.Estonia Industry Norms106.China Market Historic : US\$ Million166.Finland Market Historic : US\$ Million107.China Market Forecast : US\$ Million167.Finland Market Forecast : US\$ Million108.China Financials Historic168.Finland Financials Historic109.China Financials Forecast169.Finland Financials Forecast110.China Industry Norms170.Finland Industry Norms111.Colombia Market Historic : US\$ Million171.France Market Historic : US\$ Million112.Colombia Market Forecast : US\$ Million172.France Market Forecast : US\$ Million113.Colombia Financials Historic173.France Financials Historic114.Colombia Industry Norms175.France Industry Norms116.Costa Rica Market Historic : US\$ Million176.French Guiana Market Historic : US\$ Million117.Costa Rica Market Forecast : US\$ Million177.French Guiana Market Forecast : US\$ Million118.Costa Rica Financials Historic178.French Guiana Financials Forecast120.Costa Rica Industry Norms180.French Guiana Financials Forecast121.Croatia Market Historic : US\$ Million181.Georgia Market Historic : US\$ Million122.Croatia Market Forecast : US\$ Million182.Georgia Financials Forecast123.Croatia Financials Historic183.Georgia Industry Norms124.Croatia Financials Historic : US\$ Million185.G	103.	Chile Financials Historic	163.	Estonia Financials Historic
106.China Market Historic : US\$ Million166.Finland Market Historic : US\$ Million107.China Market Forecast : US\$ Million167.Finland Market Forecast : US\$ Million108.China Financials Historic168.Finland Financials Historic109.China Industry Norms170.Finland Financials Forecast110.China Industry Norms170.Finland Industry Norms111.Colombia Market Historic : US\$ Million171.France Market Historic : US\$ Million112.Colombia Financials Historic173.France Financials Historic113.Colombia Financials Forecast174.France Financials Forecast115.Colombia Industry Norms175.France Industry Norms116.Costa Rica Market Historic : US\$ Million176.French Guiana Market Historic : US\$ Million117.Costa Rica Rica Financials Historic178.French Guiana Market Forecast : US\$ Million118.Costa Rica Financials Forecast179.French Guiana Financials Historic119.Costa Rica Financials Forecast179.French Guiana Industry Norms120.Costa Rica Industry Norms180.French Guiana Industry Norms121.Croatia Market Historic : US\$ Million181.Georgia Market Historic : US\$ Million122.Croatia Market Forecast : US\$ Million182.Georgia Market Historic : US\$ Million123.Croatia Financials Historic183.Georgia Financials Historic124.Croatia Industry Norms185.Georgia Industry Norms </td <td>104.</td> <td>Chile Financials Forecast</td> <td>164.</td> <td>Estonia Financials Forecast</td>	104.	Chile Financials Forecast	164.	Estonia Financials Forecast
107.China Market Forecast : U\$\$ Million167.Finland Market Forecast : U\$\$ Million108.China Financials Historic168.Finland Financials Historic109.China Financials Forecast169.Finland Financials Forecast110.China Industry Norms170.Finland Industry Norms111.Colombia Market Historic : U\$\$ Million171.France Market Historic : U\$\$ Million112.Colombia Market Forecast : U\$\$ Million172.France Market Forecast : U\$\$ Million113.Colombia Financials Historic173.France Financials Historic114.Colombia Financials Forecast174.France Financials Forecast115.Colombia Industry Norms175.France Industry Norms116.Costa Rica Market Historic : U\$\$ Million176.French Guiana Market Historic : U\$\$ Million117.Costa Rica Market Forecast : U\$\$ Million177.French Guiana Market Forecast : U\$\$ Million118.Costa Rica Financials Historic178.French Guiana Financials Historic119.Costa Rica Industry Norms180.French Guiana Industry Norms121.Croatia Market Historic : U\$\$ Million181.Georgia Market Historic : U\$\$ Million122.Croatia Market Forecast : U\$\$ Million182.Georgia Financials Historic123.Croatia Financials Historic183.Georgia Financials Historic124.Croatia Financials Historic : U\$\$ Million186.Georgia Industry Norms125.Croatia Industry Norms185.Georgia Industry	105.	Chile Industry Norms	165.	Estonia Industry Norms
108.China Financials Historic168.Finland Financials Historic109.China Financials Forecast169.Finland Financials Forecast110.China Industry Norms170.Finland Industry Norms111.Colombia Market Historic : US\$ Million171.France Market Historic : US\$ Million112.Colombia Market Forecast : US\$ Million172.France Market Forecast : US\$ Million113.Colombia Financials Historic173.France Financials Historic114.Colombia Financials Forecast174.France Financials Forecast115.Colombia Industry Norms175.France Industry Norms116.Costa Rica Market Historic : US\$ Million176.French Guiana Market Historic : US\$ Million117.Costa Rica Rica Financials Historic178.French Guiana Market Forecast : US\$ Million118.Costa Rica Financials Forecast179.French Guiana Financials Forecast120.Costa Rica Industry Norms180.French Guiana Industry Norms121.Croatia Market Historic : US\$ Million181.Georgia Market Historic : US\$ Million122.Croatia Market Forecast : US\$ Million182.Georgia Financials Historic123.Croatia Financials Forecast184.Georgia Financials Forecast125.Croatia Industry Norms185.Georgia Industry Norms126.Cuba Market Historic : US\$ Million186.Germany Market Historic : US\$ Million127.Cuba Market Forecast : US\$ Million187.Germany Market Forecast : US\$	106.	China Market Historic : US\$ Million	166.	Finland Market Historic: US\$ Million
109.China Financials Forecast169.Finland Financials Forecast110.China Industry Norms170.Finland Industry Norms111.Colombia Market Historic: US\$ Million171.France Market Historic: US\$ Million112.Colombia Market Forecast: US\$ Million172.France Market Forecast: US\$ Million113.Colombia Financials Historic173.France Financials Historic114.Colombia Financials Forecast174.France Financials Forecast115.Colombia Industry Norms175.France Industry Norms116.Costa Rica Market Historic: US\$ Million176.French Guiana Market Historic: US\$ Million117.Costa Rica Financials Historic178.French Guiana Financials Historic119.Costa Rica Financials Forecast179.French Guiana Financials Forecast120.Costa Rica Industry Norms180.French Guiana Industry Norms121.Croatia Market Historic: US\$ Million181.Georgia Market Historic: US\$ Million122.Croatia Market Forecast: US\$ Million182.Georgia Market Forecast: US\$ Million123.Croatia Financials Historic183.Georgia Financials Historic124.Croatia Industry Norms185.Georgia Industry Norms125.Croatia Industry Norms186.Germany Market Historic: US\$ Million126.Cuba Market Historic: US\$ Million187.Germany Market Historic: US\$ Million127.Cuba Financials Historic188.Germany Financials Forecast: US\$ Million<	107.	China Market Forecast : US\$ Million	167.	Finland Market Forecast : US\$ Million
110.China Industry Norms170.Finland Industry Norms111.Colombia Market Historic : US\$ Million171.France Market Historic : US\$ Million112.Colombia Market Forecast : US\$ Million172.France Market Forecast : US\$ Million113.Colombia Financials Historic173.France Financials Historic114.Colombia Financials Forecast174.France Financials Forecast115.Colombia Industry Norms175.France Industry Norms116.Costa Rica Market Historic : US\$ Million176.French Guiana Market Historic : US\$ Million117.Costa Rica Financials Historic178.French Guiana Financials Historic118.Costa Rica Financials Forecast179.French Guiana Financials Forecast120.Costa Rica Industry Norms180.French Guiana Industry Norms121.Croatia Market Historic : US\$ Million181.Georgia Market Historic : US\$ Million122.Croatia Market Forecast : US\$ Million182.Georgia Market Forecast : US\$ Million123.Croatia Financials Historic183.Georgia Financials Historic124.Croatia Financials Forecast184.Georgia Financials Forecast125.Croatia Industry Norms185.Georgia Industry Norms126.Cuba Market Historic : US\$ Million187.Germany Market Historic : US\$ Million127.Cuba Market Forecast : US\$ Million187.Germany Market Forecast : US\$ Million128.Cuba Financials Historic188.Germany Financials Forec	108.	China Financials Historic	168.	Finland Financials Historic
111.Colombia Market Historic : US\$ Million171.France Market Historic : US\$ Million112.Colombia Market Forecast : US\$ Million172.France Market Forecast : US\$ Million113.Colombia Financials Historic173.France Financials Historic114.Colombia Financials Forecast174.France Financials Forecast115.Colombia Industry Norms175.France Industry Norms116.Costa Rica Market Historic : US\$ Million176.French Guiana Market Historic : US\$ Million117.Costa Rica Market Forecast : US\$ Million177.French Guiana Market Forecast : US\$ Million118.Costa Rica Financials Historic178.French Guiana Financials Historic119.Costa Rica Industry Norms180.French Guiana Industry Norms121.Croatia Market Historic : US\$ Million181.Georgia Market Historic : US\$ Million122.Croatia Market Forecast : US\$ Million182.Georgia Market Forecast : US\$ Million123.Croatia Financials Historic183.Georgia Financials Forecast124.Croatia Industry Norms184.Georgia Financials Forecast125.Croatia Industry Norms185.Georgia Industry Norms126.Cuba Market Historic : US\$ Million186.Germany Market Historic : US\$ Million127.Cuba Financials Historic188.Germany Financials Historic128.Cuba Financials Forecast189.Germany Financials Forecast	109.	China Financials Forecast	169.	Finland Financials Forecast
111.Colombia Market Historic : US\$ Million171.France Market Historic : US\$ Million112.Colombia Market Forecast : US\$ Million172.France Market Forecast : US\$ Million113.Colombia Financials Historic173.France Financials Historic114.Colombia Financials Forecast174.France Financials Forecast115.Colombia Industry Norms175.France Industry Norms116.Costa Rica Market Historic : US\$ Million176.French Guiana Market Historic : US\$ Million117.Costa Rica Market Forecast : US\$ Million177.French Guiana Market Forecast : US\$ Million118.Costa Rica Financials Historic178.French Guiana Financials Historic119.Costa Rica Industry Norms180.French Guiana Industry Norms120.Costa Rica Industry Norms180.French Guiana Industry Norms121.Croatia Market Historic : US\$ Million181.Georgia Market Historic : US\$ Million122.Croatia Financials Historic183.Georgia Financials Historic124.Croatia Financials Forecast184.Georgia Financials Forecast125.Croatia Industry Norms185.Georgia Industry Norms126.Cuba Market Historic : US\$ Million186.Germany Market Historic : US\$ Million127.Cuba Market Forecast : US\$ Million187.Germany Market Historic : US\$ Million128.Cuba Financials Historic188.Germany Financials Historic129.Cuba Financials Forecast189.Germany Financia	110.	China Industry Norms	170.	Finland Industry Norms
112.Colombia Market Forecast: US\$ Million172.France Market Forecast: US\$ Million113.Colombia Financials Historic173.France Financials Historic114.Colombia Financials Forecast174.France Financials Forecast115.Colombia Industry Norms175.France Industry Norms116.Costa Rica Market Historic: US\$ Million176.French Guiana Market Historic: US\$ Million117.Costa Rica Market Forecast: US\$ Million177.French Guiana Market Forecast: US\$ Million118.Costa Rica Financials Historic178.French Guiana Financials Historic119.Costa Rica Industry Norms180.French Guiana Industry Norms120.Costa Rica Industry Norms180.French Guiana Industry Norms121.Croatia Market Historic: US\$ Million181.Georgia Market Historic: US\$ Million122.Croatia Financials Historic183.Georgia Financials Historic123.Croatia Financials Forecast184.Georgia Financials Forecast125.Croatia Industry Norms185.Georgia Industry Norms126.Cuba Market Historic: US\$ Million187.Germany Market Historic: US\$ Million127.Cuba Financials Historic188.Germany Financials Historic129.Cuba Financials Forecast189.Germany Financials Forecast	111.		171.	
113.Colombia Financials Historic173.France Financials Historic114.Colombia Financials Forecast174.France Financials Forecast115.Colombia Industry Norms175.France Industry Norms116.Costa Rica Market Historic: US\$ Million176.French Guiana Market Historic: US\$ Million117.Costa Rica Market Forecast: US\$ Million177.French Guiana Market Forecast: US\$ Million118.Costa Rica Financials Historic178.French Guiana Financials Historic119.Costa Rica Industry Norms180.French Guiana Financials Forecast120.Costa Rica Industry Norms180.French Guiana Industry Norms121.Croatia Market Historic: US\$ Million181.Georgia Market Historic: US\$ Million122.Croatia Market Forecast: US\$ Million182.Georgia Market Forecast: US\$ Million123.Croatia Financials Historic183.Georgia Financials Historic124.Croatia Industry Norms184.Georgia Financials Forecast125.Croatia Industry Norms185.Georgia Industry Norms126.Cuba Market Historic: US\$ Million186.Germany Market Historic: US\$ Million127.Cuba Market Forecast: US\$ Million187.Germany Market Forecast: US\$ Million128.Cuba Financials Historic188.Germany Financials Historic129.Cuba Financials Forecast189.Germany Financials Forecast				France Market Forecast : US\$ Million
114.Colombia Financials Forecast174.France Financials Forecast115.Colombia Industry Norms175.France Industry Norms116.Costa Rica Market Historic : US\$ Million176.French Guiana Market Historic : US\$ Million117.Costa Rica Market Forecast : US\$ Million177.French Guiana Market Forecast : US\$ Million118.Costa Rica Financials Historic178.French Guiana Financials Historic119.Costa Rica Financials Forecast179.French Guiana Financials Forecast120.Costa Rica Industry Norms180.French Guiana Industry Norms121.Croatia Market Historic : US\$ Million181.Georgia Market Historic : US\$ Million122.Croatia Market Forecast : US\$ Million182.Georgia Financials Historic123.Croatia Financials Historic183.Georgia Financials Historic124.Croatia Financials Forecast184.Georgia Financials Forecast125.Croatia Industry Norms185.Georgia Industry Norms126.Cuba Market Historic : US\$ Million186.Germany Market Historic : US\$ Million127.Cuba Market Forecast : US\$ Million187.Germany Market Forecast : US\$ Million128.Cuba Financials Historic188.Germany Financials Historic129.Cuba Financials Forecast189.Germany Financials Forecast				
115.Colombia Industry Norms175.France Industry Norms116.Costa Rica Market Historic : US\$ Million176.French Guiana Market Historic : US\$ Million117.Costa Rica Market Forecast : US\$ Million177.French Guiana Market Forecast : US\$ Million118.Costa Rica Financials Historic178.French Guiana Financials Historic119.Costa Rica Industry Norms180.French Guiana Financials Forecast120.Costa Rica Industry Norms180.French Guiana Industry Norms121.Croatia Market Historic : US\$ Million181.Georgia Market Historic : US\$ Million122.Croatia Market Forecast : US\$ Million182.Georgia Market Forecast : US\$ Million123.Croatia Financials Historic183.Georgia Financials Historic124.Croatia Industry Norms185.Georgia Industry Norms125.Croatia Industry Norms185.Georgia Industry Norms126.Cuba Market Historic : US\$ Million186.Germany Market Historic : US\$ Million127.Cuba Market Forecast : US\$ Million187.Germany Market Forecast : US\$ Million128.Cuba Financials Historic188.Germany Financials Historic129.Cuba Financials Forecast189.Germany Financials Forecast	_			
 116. Costa Rica Market Historic: US\$ Million 117. Costa Rica Market Forecast: US\$ Million 117. French Guiana Market Forecast: US\$ Million 118. Costa Rica Financials Historic 119. Costa Rica Financials Forecast 120. Costa Rica Industry Norms 121. Croatia Market Historic: US\$ Million 122. Croatia Market Forecast: US\$ Million 123. Croatia Financials Historic 124. Croatia Financials Forecast 125. Croatia Financials Forecast 126. Cuba Market Historic: US\$ Million 127. Cuba Market Historic: US\$ Million 128. Georgia Industry Norms 129. Cuba Financials Historic 180. French Guiana Financials Forecast 180. French Guiana Financials Forecast 180. French Guiana Financials Forecast 181. Georgia Market Historic: US\$ Million 182. Georgia Market Historic: US\$ Million 183. Georgia Financials Historic 184. Georgia Financials Forecast 185. Georgia Industry Norms 186. Germany Market Historic: US\$ Million 187. Germany Market Forecast: US\$ Million 188. Germany Financials Historic 189. Germany Financials Forecast 				
117.Costa Rica Market Forecast : US\$ Million177.French Guiana Market Forecast : US\$ Million118.Costa Rica Financials Historic178.French Guiana Financials Historic119.Costa Rica Financials Forecast179.French Guiana Financials Forecast120.Costa Rica Industry Norms180.French Guiana Industry Norms121.Croatia Market Historic : US\$ Million181.Georgia Market Historic : US\$ Million122.Croatia Market Forecast : US\$ Million182.Georgia Market Forecast : US\$ Million123.Croatia Financials Historic183.Georgia Financials Historic124.Croatia Financials Forecast184.Georgia Financials Forecast125.Croatia Industry Norms185.Georgia Industry Norms126.Cuba Market Historic : US\$ Million186.Germany Market Historic : US\$ Million127.Cuba Market Forecast : US\$ Million187.Germany Market Forecast : US\$ Million128.Cuba Financials Historic188.Germany Financials Historic129.Cuba Financials Forecast189.Germany Financials Forecast				
118.Costa Rica Financials Historic178.French Guiana Financials Historic119.Costa Rica Financials Forecast179.French Guiana Financials Forecast120.Costa Rica Industry Norms180.French Guiana Industry Norms121.Croatia Market Historic : US\$ Million181.Georgia Market Historic : US\$ Million122.Croatia Market Forecast : US\$ Million182.Georgia Market Forecast : US\$ Million123.Croatia Financials Historic183.Georgia Financials Historic124.Croatia Financials Forecast184.Georgia Financials Forecast125.Croatia Industry Norms185.Georgia Industry Norms126.Cuba Market Historic : US\$ Million186.Germany Market Historic : US\$ Million127.Cuba Market Forecast : US\$ Million187.Germany Market Forecast : US\$ Million128.Cuba Financials Historic188.Germany Financials Historic129.Cuba Financials Forecast189.Germany Financials Forecast				
119.Costa Rica Financials Forecast179.French Guiana Financials Forecast120.Costa Rica Industry Norms180.French Guiana Industry Norms121.Croatia Market Historic : US\$ Million181.Georgia Market Historic : US\$ Million122.Croatia Market Forecast : US\$ Million182.Georgia Market Forecast : US\$ Million123.Croatia Financials Historic183.Georgia Financials Historic124.Croatia Financials Forecast184.Georgia Financials Forecast125.Croatia Industry Norms185.Georgia Industry Norms126.Cuba Market Historic : US\$ Million186.Germany Market Historic : US\$ Million127.Cuba Market Forecast : US\$ Million187.Germany Market Forecast : US\$ Million128.Cuba Financials Historic188.Germany Financials Historic129.Cuba Financials Forecast189.Germany Financials Forecast				
120.Costa Rica Industry Norms180.French Guiana Industry Norms121.Croatia Market Historic : US\$ Million181.Georgia Market Historic : US\$ Million122.Croatia Market Forecast : US\$ Million182.Georgia Market Forecast : US\$ Million123.Croatia Financials Historic183.Georgia Financials Historic124.Croatia Financials Forecast184.Georgia Financials Forecast125.Croatia Industry Norms185.Georgia Industry Norms126.Cuba Market Historic : US\$ Million186.Germany Market Historic : US\$ Million127.Cuba Market Forecast : US\$ Million187.Germany Market Forecast : US\$ Million128.Cuba Financials Historic188.Germany Financials Historic129.Cuba Financials Forecast189.Germany Financials Forecast				
121.Croatia Market Historic : US\$ Million181.Georgia Market Historic : US\$ Million122.Croatia Market Forecast : US\$ Million182.Georgia Market Forecast : US\$ Million123.Croatia Financials Historic183.Georgia Financials Historic124.Croatia Financials Forecast184.Georgia Financials Forecast125.Croatia Industry Norms185.Georgia Industry Norms126.Cuba Market Historic : US\$ Million186.Germany Market Historic : US\$ Million127.Cuba Market Forecast : US\$ Million187.Germany Market Forecast : US\$ Million128.Cuba Financials Historic188.Germany Financials Historic129.Cuba Financials Forecast189.Germany Financials Forecast				
122.Croatia Market Forecast : US\$ Million182.Georgia Market Forecast : US\$ Million123.Croatia Financials Historic183.Georgia Financials Historic124.Croatia Financials Forecast184.Georgia Financials Forecast125.Croatia Industry Norms185.Georgia Industry Norms126.Cuba Market Historic : US\$ Million186.Germany Market Historic : US\$ Million127.Cuba Market Forecast : US\$ Million187.Germany Market Forecast : US\$ Million128.Cuba Financials Historic188.Germany Financials Historic129.Cuba Financials Forecast189.Germany Financials Forecast		•		
123.Croatia Financials Historic183.Georgia Financials Historic124.Croatia Financials Forecast184.Georgia Financials Forecast125.Croatia Industry Norms185.Georgia Industry Norms126.Cuba Market Historic : US\$ Million186.Germany Market Historic : US\$ Million127.Cuba Market Forecast : US\$ Million187.Germany Market Forecast : US\$ Million128.Cuba Financials Historic188.Germany Financials Historic129.Cuba Financials Forecast189.Germany Financials Forecast				
124.Croatia Financials Forecast184.Georgia Financials Forecast125.Croatia Industry Norms185.Georgia Industry Norms126.Cuba Market Historic : US\$ Million186.Germany Market Historic : US\$ Million127.Cuba Market Forecast : US\$ Million187.Germany Market Forecast : US\$ Million128.Cuba Financials Historic188.Germany Financials Historic129.Cuba Financials Forecast189.Germany Financials Forecast				
125.Croatia Industry Norms185.Georgia Industry Norms126.Cuba Market Historic : U\$\$ Million186.Germany Market Historic : U\$\$ Million127.Cuba Market Forecast : U\$\$ Million187.Germany Market Forecast : U\$\$ Million128.Cuba Financials Historic188.Germany Financials Historic129.Cuba Financials Forecast189.Germany Financials Forecast				
126.Cuba Market Historic : US\$ Million186.Germany Market Historic : US\$ Million127.Cuba Market Forecast : US\$ Million187.Germany Market Forecast : US\$ Million128.Cuba Financials Historic188.Germany Financials Historic129.Cuba Financials Forecast189.Germany Financials Forecast				
127.Cuba Market Forecast : US\$ Million187.Germany Market Forecast : US\$ Million128.Cuba Financials Historic188.Germany Financials Historic129.Cuba Financials Forecast189.Germany Financials Forecast				
 128. Cuba Financials Historic 129. Cuba Financials Forecast 188. Germany Financials Historic 189. Germany Financials Forecast 				
129. Cuba Financials Forecast 189. Germany Financials Forecast				
130. Cuba industry Norms 190. Germany Industry Norms				
	130.	Cuba industry Norms	190.	Germany Industry Norms

Tables			
191.	Ghana Market Historic : US\$ Million	251.	Italy Market Historic : US\$ Million
192.	Ghana Market Forecast : US\$ Million	252.	Italy Market Forecast : US\$ Million
193.	Ghana Financials Historic	253.	Italy Financials Historic
194.	Ghana Financials Forecast	254.	Italy Financials Forecast
195.	Ghana Industry Norms	255.	Italy Industry Norms
196.	Greece Market Historic : US\$ Million	256.	Jamaica Market Historic : US\$ Million
197.	Greece Market Forecast : US\$ Million	257.	Jamaica Market Forecast : US\$ Million
198.	Greece Financials Historic	258.	Jamaica Financials Historic
199.	Greece Financials Forecast	259.	Jamaica Financials Forecast
200.	Greece Industry Norms	260.	Jamaica Industry Norms
200.	Guyana Market Historic : US\$ Million	261.	Japan Market Historic : US\$ Million
201.		261. 262.	
	Guyana Market Forecast : US\$ Million		Japan Market Forecast : US\$ Million
203.	Guyana Financials Historic	263. 264.	Japan Financials Historic
204.	Guyana Financials Forecast		Japan Financials Forecast
205.	Guyana Industry Norms	265.	Japan Industry Norms
206.	Honduras Market Historic : US\$ Million	266.	Kazakhstan Market Historic : US\$ Million
207.	Honduras Market Forecast : US\$ Million	267.	Kazakhstan Market Forecast : US\$ Million
208.	Honduras Financials Historic	268.	Kazakhstan Financials Historic
209.	Honduras Financials Forecast	269.	Kazakhstan Financials Forecast
210.	Honduras Industry Norms	270.	Kazakhstan Industry Norms
211.	Hong Kong Market Historic : US\$ Million	271.	Kenya Market Historic : US\$ Million
212.	Hong Kong Market Forecast : US\$ Million	272.	Kenya Market Forecast : US\$ Million
213.	Hong Kong Financials Historic	273.	Kenya Financials Historic
214.	Hong Kong Financials Forecast	274.	Kenya Financials Forecast
215.	Hong Kong Industry Norms	275.	Kenya Industry Norms
216.	Hungary Market Historic : US\$ Million	276.	Kuwait Market Historic : US\$ Million
217.	Hungary Market Forecast : US\$ Million	277.	Kuwait Market Forecast : US\$ Million
218.	Hungary Financials Historic	278.	Kuwait Financials Historic
219.	Hungary Financials Forecast	279.	Kuwait Financials Forecast
220.	Hungary Industry Norms	280.	Kuwait Industry Norms
221.	Iceland Market Historic : US\$ Million	281.	Kyrgyzstan Market Historic : US\$ Million
221.	Iceland Market Firstone: 03\$ Million	282.	Kyrgyzstan Market Forecast : US\$ Million
223.		283.	
223. 224.	Iceland Financials Historic	263. 284.	Kyrgyzstan Financials Historic
	Iceland Financials Forecast		Kyrgyzstan Financials Forecast
225.	Iceland Industry Norms	285.	Kyrgyzstan Industry Norms
226.	India Market Historic : US\$ Million	286.	Laos Market Historic : US\$ Million
227.	India Market Forecast : US\$ Million	287.	Laos Market Forecast : US\$ Million
228.	India Financials Historic	288.	Laos Financials Historic
229.	India Financials Forecast	289.	Laos Financials Forecast
230.	India Industry Norms	290.	Laos Industry Norms
231.	Indonesia Market Historic : US\$ Million	291.	Latvia Market Historic : US\$ Million
232.	Indonesia Market Forecast : US\$ Million	292.	Latvia Market Forecast : US\$ Million
233.	Indonesia Financials Historic	293.	Latvia Financials Historic
234.	Indonesia Financials Forecast	294.	Latvia Financials Forecast
235.	Indonesia Industry Norms	295.	Latvia Industry Norms
236.	Iran Market Historic : US\$ Million	296.	Lebanon Market Historic : US\$ Million
237.	Iran Market Forecast : US\$ Million	297.	Lebanon Market Forecast : US\$ Million
238.	Iran Financials Historic	298.	Lebanon Financials Historic
239.	Iran Financials Forecast	299.	Lebanon Financials Forecast
240.	Iran Industry Norms	300.	Lebanon Industry Norms
241.	Ireland Market Historic : US\$ Million	301.	Lithuania Market Historic: US\$ Million
242.	Ireland Market Forecast: US\$ Million	302.	Lithuania Market Forecast : US\$ Million
243.	Ireland Financials Historic	303.	Lithuania Financials Historic
244.	Ireland Financials Forecast	304.	Lithuania Financials Forecast
245.	Ireland Industry Norms	305.	Lithuania Industry Norms
246.	Israel Market Historic : US\$ Million	306.	Luxembourg Market Historic : US\$ Million
240. 247.	Israel Market Firstofic : US\$ Million	307.	Luxembourg Market Forecast : US\$ Million
247. 248.		307. 308.	
	Israel Financials Historic		Luxembourg Financials Historic
249. 250	Israel Industry Norma	309.	Luxembourg Financials Forecast
250.	Israel Industry Norms	310.	Luxembourg Industry Norms

lables			
311.	Malawi Market Historic : US\$ Million	371.	Peru Market Historic : US\$ Million
312.	Malawi Market Forecast : US\$ Million	372.	Peru Market Forecast : US\$ Million
313.	Malawi Financials Historic	373.	Peru Financials Historic
314.	Malawi Financials Forecast	374.	Peru Financials Forecast
315.	Malawi Industry Norms	375.	Peru Industry Norms
316.	Malaysia Market Historic : US\$ Million	376.	Philippines Market Historic : US\$ Million
317.	Malaysia Market Forecast : US\$ Million	377.	Philippines Market Forecast : US\$ Million
318.	Malaysia Financials Historic	378.	Philippines Financials Historic
319.	Malaysia Financials Forecast	379.	Philippines Financials Forecast
320.	Malaysia Industry Norms	380.	Philippines Industry Norms
321.	Mexico Market Historic : US\$ Million	381.	Poland Market Historic : US\$ Million
322.	Mexico Market Forecast : US\$ Million	382.	Poland Market Forecast : US\$ Million
323.	Mexico Financials Historic	383.	Poland Financials Historic
324.	Mexico Financials Forecast	384.	Poland Financials Forecast
325.	Mexico Industry Norms	385.	Poland Industry Norms
326.	Morocco Market Historic : US\$ Million	386.	Portugal Market Historic : US\$ Million
327.	Morocco Market Forecast : US\$ Million	387.	Portugal Market Forecast : US\$ Million
328.	Morocco Financials Historic	388.	Portugal Financials Historic
329.	Morocco Financials Forecast	389.	Portugal Financials Forecast
330.	Morocco Industry Norms	390.	Portugal Industry Norms
331.	Netherlands Market Historic : US\$ Million	391.	Romania Market Historic : US\$ Million
332.	Netherlands Market Forecast : US\$ Million	392.	Romania Market Forecast : US\$ Million
333.	Netherlands Financials Historic	393.	Romania Financials Historic
334.	Netherlands Financials Forecast	394.	Romania Financials Forecast
335.	Netherlands Industry Norms	395.	Romania Industry Norms
336.	New Zealand Market Historic : US\$ Million	396.	Russia Market Historic : US\$ Million
337.	New Zealand Market Forecast : US\$ Million	397.	Russia Market Forecast : US\$ Million
338.	New Zealand Financials Historic	398.	Russia Financials Historic
339.	New Zealand Financials Forecast	399.	Russia Financials Forecast
340.	New Zealand Industry Norms	400.	Russia Industry Norms
341.	Nicaragua Market Historic : US\$ Million	401.	Saudi Arabia Market Historic : US\$ Million
342.	Nicaragua Market Forecast : US\$ Million	402.	Saudi Arabia Market Forecast : US\$ Million
343.	Nicaragua Financials Historic	403.	Saudi Arabia Financials Historic
344.	Nicaragua Financials Forecast	404.	Saudi Arabia Financials Forecast
345.	Nicaragua Industry Norms	405.	Saudi Arabia Industry Norms
346.	Nigeria Market Historic : US\$ Million	406.	Serbia & Montenegro Market Historic : US\$ Million
347.	Nigeria Market Forecast : US\$ Million	407.	Serbia & Montenegro Market Forecast : US\$ Million
348.	Nigeria Financials Historic	408.	Serbia and Montenegro Financials Historic
349.	Nigeria Financials Forecast	409.	Serbia and Montenegro Financials Forecast
350.	Nigeria Industry Norms	410.	Serbia and Montenegro Industry Norms
351.	Norway Market Historic : US\$ Million	411.	Singapore Market Historic : US\$ Million
352.	Norway Market Forecast : US\$ Million	412.	Singapore Market Forecast : US\$ Million
353.	Norway Financials Historic	413.	Singapore Financials Historic
354.	Norway Financials Forecast	414.	Singapore Financials Forecast
355.	Norway Industry Norms	415.	Singapore Industry Norms
356.	Pakistan Market Historic : US\$ Million	416.	Slovakia Market Historic : US\$ Million
357.	Pakistan Market Forecast : US\$ Million	417.	Slovakia Market Forecast : US\$ Million
358.	Pakistan Financials Historic	418.	Slovakia Financials Historic
359.	Pakistan Financials Forecast	419.	Slovakia Financials Forecast
360.	Pakistan Industry Norms	420.	Slovakia Industry Norms
361.	Panama Market Historic : US\$ Million	421.	Slovenia Market Historic : US\$ Million
362.	Panama Market Forecast : US\$ Million	422.	Slovenia Market Forecast : US\$ Million
363.	Panama Financials Historic	423.	Slovenia Financials Historic
364.	Panama Financials Forecast	424.	Slovenia Financials Forecast
365.	Panama Industry Norms	425.	Slovenia Industry Norms
366.	Paraguay Market Historic : US\$ Million	426.	South Africa Market Historic: US\$ Million
367.	Paraguay Market Forecast : US\$ Million	427.	South Africa Market Forecast : US\$ Million
368.	Paraguay Financials Historic	428.	South Africa Financials Historic
369.	Paraguay Financials Forecast	429.	South Africa Financials Forecast
370.	Paraguay Industry Norms	430.	South Africa Industry Norms

Tables

lables			
431.	South Korea Market Historic : US\$ Million	486.	Uganda Market Historic : US\$ Million
432.	South Korea Market Forecast : US\$ Million	487.	Uganda Market Forecast : US\$ Million
433.	South Korea Financials Historic	488.	Uganda Financials Historic
434.	South Korea Financials Forecast	489.	Uganda Financials Forecast
435.	South Korea Industry Norms	490.	Uganda Industry Norms
436.	Spain Market Historic : US\$ Million	491.	Ukraine Market Historic : US\$ Million
437.	Spain Market Forecast : US\$ Million	492.	Ukraine Market Forecast : US\$ Million
438.	Spain Financials Historic	493.	Ukraine Financials Historic
439.	Spain Financials Forecast	494.	Ukraine Financials Forecast
440.	Spain Industry Norms	495.	Ukraine Industry Norms
441.	Sri Lanka Market Historic : US\$ Million	496.	United Arab Emirates Market Historic: US\$ Million
442.	Sri Lanka Market Forecast : US\$ Million	497.	United Arab Emirates Market Forecast : US\$ Million
443.	Sri Lanka Financials Historic	498.	United Arab Emirates Financials Historic
444.	Sri Lanka Financials Forecast	499.	United Arab Emirates Financials Forecast
445.	Sri Lanka Industry Norms	500.	United Arab Emirates Industry Norms
446.	Suriname Market Historic : US\$ Million	501.	United Kingdom Market Historic: US\$ Million
447.	Suriname Market Forecast : US\$ Million	502.	United Kingdom Market Forecast : US\$ Million
448.	Suriname Financials Historic	503.	United Kingdom Financials Historic
449.	Suriname Financials Forecast	504.	United Kingdom Financials Forecast
450.	Suriname Industry Norms	505.	United Kingdom Industry Norms
451.	Sweden Market Historic : US\$ Million	506.	United States Market Historic : US\$ Million
452.	Sweden Market Forecast : US\$ Million	507.	United States Market Forecast : US\$ Million
453.	Sweden Financials Historic	508.	United States Financials Historic
454.	Sweden Financials Forecast	509.	United States Financials Forecast
455.	Sweden Industry Norms	510.	United States Industry Norms
456.	Switzerland Market Historic : US\$ Million	511.	Uruguay Market Historic : US\$ Million
457.	Switzerland Market Forecast : US\$ Million	512.	Uruguay Market Forecast : US\$ Million
458.	Switzerland Financials Historic	513.	Uruguay Financials Historic
459.	Switzerland Financials Forecast	514.	Uruguay Financials Forecast
460.	Switzerland Industry Norms	515.	Uruguay Industry Norms
461.	Taiwan Market Historic : US\$ Million	516.	Uzbekistan Market Historic : US\$ Million
462.	Taiwan Market Forecast : US\$ Million	517.	Uzbekistan Market Forecast : US\$ Million
463.	Taiwan Financials Historic	518.	Uzbekistan Financials Historic
464.	Taiwan Financials Forecast	519.	Uzbekistan Financials Forecast
465.	Taiwan Industry Norms	520.	Uzbekistan Industry Norms
466.	Tanzania Market Historic : US\$ Million	521.	Venezuela Market Historic : US\$ Million
467.	Tanzania Market Forecast : US\$ Million	522.	Venezuela Market Forecast : US\$ Million
468.	Tanzania Financials Historic	523.	Venezuela Financials Historic
469.	Tanzania Financials Forecast	524.	Venezuela Financials Forecast
470.	Tanzania Industry Norms	525.	Venezuela Industry Norms
471.	Thailand Market Historic : US\$ Million	526.	Vietnam Market Historic : US\$ Million
472.	Thailand Market Forecast : US\$ Million	527.	Vietnam Market Forecast : US\$ Million
473.	Thailand Financials Historic	528.	Vietnam Financials Historic
474.	Thailand Financials Forecast	529.	Vietnam Financials Forecast
475.	Thailand Industry Norms	530.	Vietnam Industry Norms
476.	Tunisia Market Historic : US\$ Million	531.	Zambia Market Historic : US\$ Million
477.	Tunisia Market Forecast : US\$ Million	532.	Zambia Market Forecast : US\$ Million
478.	Tunisia Financials Historic	533.	Zambia Financials Historic
479.	Tunisia Financials Forecast	534.	Zambia Financials Forecast
480.	Tunisia Industry Norms	535.	Zambia Industry Norms
481.	Turkey Market Historic : US\$ Million		
482.	Turkey Market Forecast : US\$ Million		
483.	Turkey Financials Historic		
484.	Turkey Financials Forecast		
485.	Turkey Industry Norms		

Countries Covered

Cuba

Algeria Greece Peru Argentina Guyana **Philippines** Australia Honduras Poland Austria Hong Kong Portugal Azerbaijan Hungary Romania Bahrain Iceland Russia Bangladesh India Saudi Arabia

Belarus Indonesia Serbia & Montenegro

Belgium Iran Singapore Bolivia Slovakia Ireland Bosnia & Herzegovina Slovenia Israel Italy South Africa Botswana Jamaica South Korea Brazil Bulgaria Japan Spain Cambodia Kazakhstan Sri Lanka Canada Suriname Kenya Chile Kuwait Sweden Colombia Kyrgyzstan Switzerland Costa Rica Laos Taiwan Croatia Tanzania Latvia

Thailand

CyprusLithuaniaThe NetherlandsCzech RepublicLuxembourgTunisiaDenmarkMalawiTurkeyEcuadorMalaysiaUgandaEqyptMexicoUkraine

Lebanon

El Salvador United Arab Emirates Morocco Estonia New Zealand United Kingdom Finland **United States** Nicaragua France Nigeria Uruguay French Guiana Norway Uzbekistan Pakistan Georgia Venezuela Germany Panama Vietnam Ghana Paraguay Zambia

Data Caveat

The report databases are designed to give a common definition, unit of measure and quantification of markets in over 200 countries. The reports rely on data collection at various levels of the product flow; this effectively means, the producer, the distribution channels and the end user or consumers. This data is then correlated with any national and international statistical data produced by official agencies. Unfortunately, product flow data gathering in some countries is difficult, and furthermore the official statistical data is both inaccurate and sparse. In such circumstances, in some countries, we have to flag a Data Caveat as a warning. What this means is that in some countries the data is not sufficiently verifiable for statistical purposes and in those cases the data may not be presented.

Market Notes & Definitions

ALL BUYING/PURCHASING DATA FIGURES ARE IN REAL TERMS: US\$

REAL TERMS are figures excluding the effects of inflation, thus the Forecasts and figures given can be readily converted into units or volume. This is done by applying the average prices for the base year and dividing the figures by this price for all years. Thus it is possible to easily ascertain both historic and forecasted product volume.

A "most recent published accounts" base is used because most company accounts are historic and thus clients will be able to compare the figures given in this report with their own company figures without the need for conversion or the need for inflators or multiplying factors.

AVERAGE SALES PRICES ARE NOT APPROPRIATE OR APPLICABLE TO THIS DATABASE

The effect of using Real Terms figures is that the forecasted figures will be depressed, as they do not include inflation, and figures from former years (i.e. before the Base Year) will be increased.

The Current or Base Year is at the convergent point as is the Current cost. This Current Cost usually increases because of the effects of inflation. The Real Terms figures do not include the effects of inflation and thus only increases or decreases if the actual product volume or units increase or decrease. In this way it is possible to evaluate the market and other figures more realistically.

The figures and the Trend figures represent an overall median probability trend line that is plotted to give the most probable course amongst the annual forecast scatter. Thus, the figures do not reflect year-on-year depressions and peaks in absolute terms, but instead represents a year-on-year modified trend line. The various SCENARIOS provided in the database reflect the differential forecasts specific to the factors being forecast.

The U.S. government uses the term Constant dollars (or "real" dollars) and this is defined thus: Output values converted to a base price level, calculated by dividing current (or actual) dollars by a deflator. Use of constant dollars eliminates the effects of price changes between the year of measurement and the base year and allows calculation of real changes in output.

HISTORIC & FORECAST DATA TRANSITION PERIODS

The HISTORIC DATA covers the last 7 years to the current year, and the MEDIAN FORECAST DATA series covers the next 7 years. There is always a transition period; which is in fact during the last two quarters, i.e. whilst the historic data is being collated. In addition the data given for the next two quarters is considered an estimate rather than a forecast. Thus the 12 month period around the database output date is an estimate.

THE MARKET ENVIRONMENT

There are four basic issues to investigate when considering the market environment:

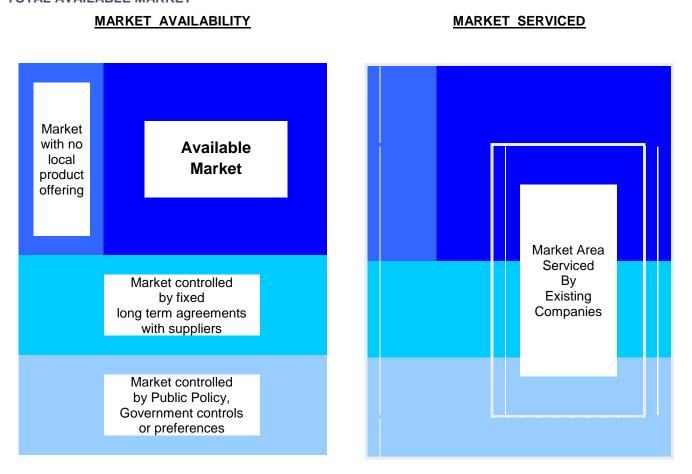
1. Market Growth

3. Market/s Serviced

2. Market Structure

- 4. Customer & End User Factors
- 1. MARKET GROWTH (both short-term and medium term) is fully analysed in these sections.
- 2. THE MARKET STRUCTURE is critical for profitability.
- 3. MARKET SERVICED denotes the function between the products & services offered by companies and the particular market sector the marketing effort reaches. In addition, there is the MARKET AVAILABILITY which represents the 'real market' available to any particular company or supplier.

TOTAL AVAILABLE MARKET



Thus the Market Area Serviced is the sector of the market for which companies are offering a suitable product or service and Available Markets the sector of the market reached by a company's marketing effort. The areas marked as the overlap in the Market Area Serviced, i.e. the market sector for which companies are offering suitable product/s or services and which may theoretically be reached by a company's marketing activities, but of which part is controlled by either other Purchasers or Suppliers. The Market Availability is the total market perceived by the total Purchaser universe; however the Available Markets the market which is actually available to individual Suppliers.

The Market Area Serviced is the true market in terms of product/s and services, however parts of this market may be difficult or impossible to attain due to the control exerted by either the controlling Purchasers or Suppliers.

HISTORIC DATA & TIME SERIES

Last 7 Years to Current Year

This standard HISTORIC format is the most popular time series demanded by readers. Many readers feel that it is more important to know what is likely to happen in the recent past rather that what has transpired in the long-term past. The HISTORIC DATA in the database covers the years from 1997 to the Current Year.

FORECAST DATA & TIME SERIES: MEDIAN MARKET FORECAST

From the Current Year to the next 7 Years

The MEDIAN FORECAST DATA covers the next 7 years. This standard FORECAST format is the most popular format demanded by readers.

We can of course provide readers with other data on long-range forecast data and this is done as part of the After-Sales Service.

1. ALL FIGURES IN THIS SECTION ARE IN REAL TERMS: Current Year BASE

REAL TERMS are prices excluding the effects of inflation, thus the Market figure given can be readily converted into units or volume. This is done by applying the average sales prices for the Current Year and dividing the Market figures by this price for all years. Thus it is possible to easily ascertain previous and forecasted product volume.

A base year is used because company accounts are historic and thus readers will be able to compare the figures given in this volume with their own figures without the need for conversion or the need for inflators or multiplying factors.

The effect of using Real Terms figures is that the forecasted figures will be depressed, as they do not include inflation, and figures from former years will be increased.

- 2. The Market figures and the Trend figures represent an overall median probability trend line which is plotted to give the most probable course amongst the annual market forecast scatter. Thus the figures do not reflect year-on-year depressions and peaks in absolute terms, but instead represents a year-on-year modified trend line.
- 3. All analyses are based on correlations of the results of the Surveys of Suppliers, Distribution and Customers. Thus, for example, an analysis of Market Sectors will gain data firstly from the End User Surveys and secondly confirmations and correlations will be gained from the Surveys of Suppliers / Distributors. This in the opinion of the publishers is a very accurate method and is far superior than, for example, that which is used in the compilation of the majority of published governmental statistics.
- 4. All figures given in this volume refer only to the product/s covered and not to any other product or systems which may be connected or associated with the products covered.
- 5. The TREND figures given in the Industry section of this volume refers to the average year-on-year change in the period specified.
- 6. The YEAR-ON-YEAR TREND figures given in this volume refer to the average year-on-year change in the period specified

The AVERAGE GROWTH TRENDS figures refer to the long term trends over the period.

Thus the actual Trend is given by a year-on-year figure and the long-term Trends are given as a Real Terms Forecast.

DATABASE LONG-RANGE DATA & TIME SERIES

From 1972 until the Next 28 Years

The database contains a LONG-RANGE HISTORIC time series which covers the years from 1972. This is the standard long range HISTORIC format. We provide readers with this time series (on request) to enable long range regressional analysis for forecasting models which require an extended time period analysis.

The database contains a LONG-RANGE FORECAST time series which covers a period for the next 28 years. This is the standard long range forecast format and is usually used for planning production plant / capital projects, macro-economic trends and demographics data.

We can of course provide readers with other data on long-range historic and forecast data and this is done as part of the After-Sales Service.

EXCHANGE RATES + PURCHASING POWER PARITY

The report database and forecasting models do not use current market or bank exchange rates as these can be deceptive. The rates used are those of the base year in addition to a number of real value factors which reflect the actual or forecasted value of the product in each of the national markets over the period 1974 to 2028. A simple conversion of local currency into U.S. Dollars or any other national currency cannot be used to adequately represent products or services.

The report database and forecasting models are attempting to show the relative values of products or markets free from any extraneous effects of currency movements or government fiscal policy which arbitrarily alter currency exchange rates. Thus the currency calculations and data in the database are indicating relative unit values or the relative cost of the product or service in the national market.

We do not indicate the Currency Conversion Rate that you can use with any calculations and readers will have to apply their own discretion in this respect. Beware however, such calculations involving currency conversions can be artificial and do not reflect real values of either products or markets.

The diagram shows the problem of relating Product or Market Values or Costs in Real Terms (+), the National Currency Value in Real Terms (i.e. excluding the effects of Inflation) and the Value of another currency (the Converted Currency, given as \$) in relation to the National Currency.

PRODUCT PARITY

The basis of the data provided is to allow users to produce business plans and forecasting models across national and statistically diverse boundaries. Thus it is necessary to adopt a standard product definition which can be then applied across national borders. The product definition chosen is the U.S. government's NAICS product codes (and the previous SIC product codes where relevant). The problem is to apply these product definitions across the national boundaries. The U.S. government stubbornly clings to the imperial system of measurement and this further complicates the matter.

The use of PRODUCT PARITY is intended to allow trans-national business planning and forecasting (however readers can request data based on national product definitions), and in general terms Product Parity means that equivalent products are compared even where the exact technical specification, or quantification, of the product is not the same. Thus a 12oz liquid container as defined in the (Imperial measuring system) NAICS product codes is quantitatively equivalent to 35.5ml, however for the purposes of Product Parity it will be the equivalent of a 33ml liquid container in countries with a Metric measuring system. Similarly in non-Metric markets a 16oz or 1lb Imperial measure, whilst actually equivalent to 454g, will equate to a 450g product in Metric measure markets.

For many products this 'Product Parity' will be based on the 'Purchasing Parity unit costs' -v- 'product performance', rather than 'unit cost' -v- 'technical specifications'. This is because national markets impose different technical specifications on products which essentially fulfil the same customer requirement, and thus these products have a Product Parity which can be used for uniform, cross border, business planning and forecasting.

Financial Notes & Definitions

HISTORIC & FORECAST FINANCIAL DATA TRANSITION PERIODS

The HISTORIC DATA covers the last 7 years, and the FORECAST DATA series covers the next 7 years. There is always a transition period; which is in fact during the last two quarters, i.e. whilst the historic data is being collated. In addition the data given for the next two quarters is considered an estimate rather than a forecast. Thus the 12 month period around the output date is an estimate.

For the various Financial Scenarios it must be assumed that the Scenario factor or strategy being considered will not exert an impact on the forecast immediately and will not become evident for some time after its inception. Whilst the forecasting models used operates on a monthly time scale and does also take account of other temporal factors (for example seasonality of demand, industry accounting periods, stock taking scheduling, et al) it would be too pedantic to express the transition year in greater detail. Therefore in the forecast data a straight line plot is produced between the BASE year, through the transition period to the first full forecast year.

The data in this section derives data from 32,006 worldwide companies and organisations (Suppliers and Distribution Channel members).

ALL FINANCIAL DATA FIGURES ARE IN REAL TERMS

FINANCIAL BALANCE SHEETS

Row	TITLE	LEGEND
	TOTAL SALES	
1	The TOTAL SALES figures given are synchronized with the Median Market Forecast and not to the individual Market Scenario Forecasts. This ensures that one can use a standardized market measure to compare the Financial data and not have the additional complication of interpreting the financial data in relation to the market scenarios.	
2	DOMESTIC SALES	% Sales
3	EXPORTS	% Sales
4	PRE-TAX PROFIT	% Sales
5	INTEREST PAID	% Sales
6	NON-TRADING INCOME	% Sales
7	OPERATING PROFIT	% Sales
8	DEPRECIATION: STRUCTURES	% Sales
9	DEPRECIATION: PLANT AND EQUIPMENT	% Sales
10	DEPRECIATION: MISCELLANEOUS ITEMS	% Sales
11	TOTAL DEPRECIATION	% Sales
12	TRADING PROFIT	% Sales
13	INTANGIBLE ASSETS	% Sales
14	INTERMEDIATE ASSETS	% Sales
15	FIXED ASSETS: STRUCTURES	% Sales
16	FIXED ASSETS: PLANT AND EQUIPMENT	% Sales
17	FIXED ASSETS: MISCELLANEOUS ITEMS	% Sales
18	FIXED ASSETS	% Sales
19	CAPITAL EXPENDITURE ON STRUCTURES	% Sales
20	CAPITAL EXPENDITURE ON PLANT AND EQUIPMENT	% Sales
21	CAPITAL EXPENDITURE ON VEHICLES	% Sales
22	CAPITAL EXPENDITURE ON DATA PROCESSING EQUIPMENT	% Sales
23	CAPITAL EXPENDITURE ON MISCELLANEOUS ITEMS	% Sales
24	TOTAL CAPITAL EXPENDITURE	% Sales
25	RETIREMENTS: STRUCTURES	% Sales
26	RETIREMENTS: PLANT AND EQUIPMENT	% Sales
27	RETIREMENTS: MISCELLANEOUS ITEMS	% Sales
28	TOTAL RETIREMENTS	% Sales

Row	TITLE	LEGEND
29	TOTAL FIXED ASSETS	% Sales
30	FINISHED PRODUCT STOCKS	% Sales
31	WORK IN PROGRESS AS STOCKS	% Sales
32	MATERIALS AS STOCKS	% Sales
33	TOTAL STOCKS & INVENTORY	% Sales
34	DEBTORS	% Sales
35	MISCELLANEOUS CURRENT ASSETS	% Sales
36	TOTAL CURRENT ASSETS	% Sales
37	TOTAL ASSETS	% Sales
38	CREDITORS	% Sales
39	SHORT TERM LOANS	% Sales
40	MISCELLANEOUS CURRENT LIABILITIES	% Sales
41	TOTAL CURRENT LIABILITIES	% Sales
42	NET ASSETS / CAPITAL EMPLOYED	% Sales
	SHAREHOLDERS FUNDS	% Sales % Sales
43 44	LONG TERM LOANS	% Sales % Sales
	MISCELLANEOUS LONG TERM LIABILITIES	% Sales
45		
46	WORKERS HOURS WORKED	persons Hours
47		
48	WORK IN 1ST QUARTER WORK IN 2ND QUARTER	% of Annual % of Annual
49	WORK IN 3RD QUARTER	% of Annual
50	WORK IN 3RD QUARTER WORK IN 4TH QUARTER	% of Annual
51		
52	TOTAL EMPLOYEES	persons % Sales
53 54	RAW MATERIALS COST FINISHED MATERIALS COST	% Sales
55	FUEL COST	% Sales
56	ELECTRICITY COST	% Sales
57	TOTAL INPUT SUPPLIES / MATERIALS AND ENERGY COSTS	% Sales
58	PAYROLL COSTS	% Sales
59	WAGES	% Sales
60	DIRECTORS' REMUNERATIONS	% Sales
61	EMPLOYEE BENEFITS	% Sales
62	COMMISSIONS & INCENTIVES PAID	% Sales
63	TOTAL REMUNERATIONS	% Sales
64	SUB CONTRACTORS	% Sales
	RENTAL & LEASING: STRUCTURES	% Sales
65	RENTAL & LEASING: STRUCTURES RENTAL & LEASING: PLANT AND EQUIPMENT	% Sales
66	TOTAL RENTAL & LEASING COSTS	% Sales
67		
68	MAINTENANCE: STRUCTURES MAINTENANCE: PLANT AND EQUIPMENT	% Sales
69		% Sales
70	TOTAL MAINTENANCE COSTS SERVICES PURCHASED	% Sales % Sales
71		% Sales
72 72	COMMUNICATIONS COSTS MISCELLANEOUS EXPENSES	
73		% Sales
74 75	SALES PERSONNEL VARIABLE & COMMISSION COSTS	% Sales
75 76	SALES EXPENSES AND COSTS	% Sales
76 77	SALES MATERIALS COSTS	% Sales
77	TOTAL SALES COSTS	% Sales
78	DISTRIBUTION VARIABLE COSTS	% Sales
79	DISTRIBUTION VARIABLE COSTS WAREHOUSING FIXED COSTS	% Sales % Sales
80	MANDED MICHAEL EIVELLENCIS	W Salec

Row	TITLE	LEGEND
81	WAREHOUSING VARIABLE COSTS	% Sales
82	PHYSICAL HANDLING FIXED COSTS	% Sales
83	PHYSICAL HANDLING VARIABLE COSTS	% Sales
84	PHYSICAL PROCESS FIXED COSTS	% Sales
85	PHYSICAL PROCESS VARIABLE COSTS	% Sales
86	TOTAL DISTRIBUTION AND HANDLING COSTS	% Sales
87	MAILING & CORRESPONDENCE COSTS	% Sales
88	MEDIA ADVERTISING COSTS	% Sales
89	ADVERTISING MATERIALS & PRINT COSTS	% Sales
90	POS & DISPLAY COSTS	% Sales
91	EXHIBITION & EVENTS COSTS	% Sales
92	TOTAL ADVERTISING COSTS	% Sales
93	PRODUCT RETURNS & REJECTION COSTS	% Sales
94	PRODUCT INSTALLATION & RE-INSTALLATION COSTS	% Sales
95	PRODUCT BREAKDOWN & POST INSTALLATION COSTS	% Sales
96	PRODUCT SYSTEMS & CONFIGURATION COSTS	% Sales
97	PRODUCT SERVICE & MAINTENANCE COSTS	% Sales
98	CUSTOMER PROBLEMS & CUSTOMER COMPLAINT COSTS	% Sales
99	TOTAL AFTER-SALES COSTS	% Sales
100	TOTAL MARKETING COSTS	% Sales
101	NEW TECHNOLOGY EXPENDITURE	% Sales
102	NEW PRODUCTION TECHNOLOGY EXPENDITURE	% Sales
103	TOTAL RESEARCH AND DEVELOPMENT EXPENDITURE	% Sales
104	TOTAL OPERATIONAL & PROCESS COSTS	% Sales
105	DEBTORS WITHIN AGREED TERMS	% Sales
106	DEBTORS OUTSIDE AGREED TERMS	% Sales
107	UN-RECOVERABLE DEBTS	% Sales

COMPANY FINANCIAL DATA DEFINITIONS

Data given on:	Definition:
	The best estimate of the percentage of immediate customers accounting for 50% of the sales of
Revenue	the business.
% SHARE OF 4 LARGEST FIRMS	The combined market shares of the four leading firms in the industry, expressed as a percentage.
ACTUAL RETURN ON INVESTMENT	The actual, pre-tax net income expressed as a percentage of investment for the business, used to adjust the future estimates of ROI.
ASSET UTILIZATION	Sales as a ratio of total sales.
AVERAGE REMUNERATION	Total employee remuneration divided by the number of employees.
BORROWING RATIO	Total debt as a ratio of net worth.
CAPACITY UTILIZATION	The average % percentage of standard capacity utilized during the year. Standard capacity is the sales value of the maximum output the business can sustain with:
	a) facilities normally in operation andb) current constraints (e.g. technology, work rules, labour practices, etc.)
CAPITAL EMPLOYED	The sum of long term liabilities. It represents the counterpart of the net assets employed by the firm.
CREDIT PERIOD	Debtors over sales times 365 days.
CREDITORS RATIO	Creditors over sales times 365 days.
CREDITORS	Trade creditors and bills payable within one year.
CURRENT RATIO	Current assets as a ratio of current liabilities.
DEBT GEARING RATIO	Long term loans as a ratio of net worth.
DEBTORS	Trade debtors and trade bills receivable due within one year.
DEPRECIATION	Includes amounts written off tangible fixed assets, including leased assets.
DIRECTORS REMUNERATION	Includes all payments made to directors including pension fund contributions, ex-gratia payments and payments to directors' family.
DISCOUNT CASH FLOW YIELD RATE	The internal rate of return after tax earned in this business when this strategy is executed. It is the time discount rate at which discounted cash flow plus residual is equal to initial investment.
DISCOUNTED CASH FLOW	The cash generated over ten years from net income, less the cash absorbed by increases in the net investment in the business. The annual cash flows are discounted to a present value, using the time discount rate.
DISCOUNTED NET INCOME (10 YEARS)	From pre-tax net income in each year is deducted a capital charge on the increase in investment since the base period to reflect the cost of these funds. The time discount rate is then applied to obtain the present value of the income stream for the 10 year period.
DOMESTIC REVENUES	Wherever applicable, domestic Revenues represent the proportion of total turnover generated locally less exports produced by the same companies.
EMPLOYEES UNIONIZED	The percentage of total employees of the business who are unionized.
EQUITY GEARING	Shareholders' funds as a ratio of total liabilities.
EXPORTS / REVENUES	Exports divided by Revenues.
EXPORTS	This figure will be shown where it has been disclosed.
FIFO VALUATION	The accounting method used for inventory valuation FIFO, or other method (e.g. LIFO).
FIXED ASSETS / EMPLOYEES	Fixed assets divided by the number of employees.
FIXED ASSETS	Property, plant, fixtures and fittings, office equipment and motor vehicles wholly owned and shown at their written down book value.
FIXED CAPITAL INTENSITY	Gross book value of plant & equipment expressed as a percentage of Revenues. Gross book value includes original value of buildings, real estate manufacturing & transportation equipment.
FIXED CAPITAL INTENSITY	The gross book value of plant and equipment, expressed as a percentage of Revenues.
FORECAST REAL MARKET GROWTH RATE (% / YEAR)	An estimate of the future annual real growth rate of the served market.
FORECAST SELLING GROWTH RATE % p.a.	A forecast of the annual growth rate of the selling prices.
IMMEDIATE CUSTOMER	The proportion of the total number of immediate customers accounting for 50% of total Revenues,

FRAGMENTATION	expressed as a percentage. For example, if 5 of a business's 100 immediate customers represent 50% Revenue, immediate customer fragmentation is 5%.
INCOME GEARING	Interest paid as a percentage of profit before tax and before interest paid.
INDUSTRY (SIC/NAICS) GROWTH, LONG RUN	The annual long term (10 year) growth rate of the SIC/NAICS industry in which the business is located, expressed as a percentage.
INDUSTRY CONCENTRATION RATIO	The amount of industry shipments accounted for by the four largest firms in the industry expressed as a percentage.
INTANGIBLE ASSETS	Non-tangible assets such as good will, trademarks, patents and copyrights owned.
INTEREST PAID	Gross interest paid. It should be noted that many private companies either do not disclose this figure in full or aggregate short-term, long-term and hire purchase interest together.
INTERMEDIATE ASSETS	Includes investments in subsidiary and associated companies, trade investments and other unquoted investments, insurance premiums on life policies, and Advanced Corporation Tax recoverable. In addition, amounts due from other Group companies (as necessary), associated and affiliated companies, receivable after one year and with no stated fixed repayment terms will be included. Long term portions of trade and sundry debtors will also be included, wherever they are disclosed separately in the accounts.
INVENTORY / REVENUES	The sum of raw materials, work-in-process inventory and finished goods inventory (each net of reserve for losses) as a percentage of Revenues.
INVESTMENT / REVENUES	Investment as a percentage of Revenues. Investment can be measured in any of the following ways:
	a) net book value of plant and equipment plus working capitalb) equity plus long-term debtc) total assets employed minus current liabilities attributable to the business.
INVESTMENT / VALUE	Investment expressed as a percentage of value added. Value added is adjusted for profits to
ADDED INVESTMENT PER	minimize that portion of the relationship with ROI which is caused by under or overstated earnings. Average investment, expressed in monetary units per employee.
EMPLOYEE	
LONG TERM LOANS	Includes long term portions of bank & other institutional loans, mortgages, hire purchase repayments and leasing obligations, all of which are due after one year. Also, amounts due to group, associated & affiliated companies payable after one year are included.
	a) MARKET SHARE: the share of the served market for the business, expressed as a percentage. b) RELATIVE MARKET SHARE: the market share of the business relative to the combined market share of the three leading competitors, expressed as a percentage. For example if ones business has 30% of the market and the three largest competitors have 20%, 10% and 10%: 30 divided by (20+10+10) = 75%.
MARKET SHARE GROWTH RATE	The annual growth rate of market share expressed as a percentage.
MARKET SHARE INSTABILITY	The instability of the market share of the business, measured as the sum of the absolute values of the business's annual market share changes.
MARKET SHARE	The share of the served market expressed as a percentage.
MARKETING EXPENSES / REVENUES	The sum of salesforce, advertising, promotion and other marketing expenses expressed as a percentage of Revenues. Does not include costs of physical distribution.
MISCELLANEOUS CURRENT ASSETS	Cash and near cash items such as quoted investments and tax reserve certificates. Also sundry debtors, prepayments & accrued income due within one year, plus amounts due from group companies, associated & affiliated companies receivable within one year.
MISCELLANEOUS CURRENT LIABILITIES	Sundry creditors, accrued expenses and prepaid income including dividends, corporation tax, social security and other sundry amounts payable within one year.
MISCELLANEOUS LONG TERM LIABILITIES	Deferred and future taxation, minority interests, pension funds and similar liabilities, provisions for liabilities and charges due.
NET ASSETS	The net assets employed are obtained by subtracting total current liabilities from the total assets.
NET WORTH	Equals shareholders' funds less the intangible assets.
NEW PRODUCT SALES / REVENUES	Percentage of sales accounted for by new products. New products are those products introduced during the three preceding years.
NEWNESS OF PLANT & EQUIPMENT (NBV / GBV)	Newness of plant and equipment, measured as the ratio of Net Book Value to Gross Book Value.
NON-TRADING INCOME	Comprises Investment income received, such as income from quoted & unquoted investments, rents received, share of profit from associated companies; as well as Reserves adjustments, such as transfers from capital grant reserve, interest relief grants.
AULIMED OF	T
NUMBER OF EMPLOYEES + THEIR	The average number of employees together with their aggregate wages and salaries.

REMUNERATION	
OPERATING PROFIT MARGIN	Operating profit as a percentage of sales.
OPERATING PROFIT	Pre-tax profit plus interest, less non-trading income.
PRE-TAX PROFIT MARGIN	Pre-tax profits as a percentage of sales.
PRE-TAX PROFIT	The net trading profit figure declared after deducting all operating expenses including depreciation & finance charges but before deduction of tax, dividends, subventions or group relief and other appropriations. Consolidated data is included where applicable in respect of the share of profits & losses of associated companies. Items described as exceptional are included. Those described as extraordinary items are excluded.
PROFIT / EMPLOYEES	Profit before tax divided by the number of employees.
PURCHASE AMOUNT IMMEDIATE CUSTOMERS	The typical amount of products or services bought by an immediate customer in a single transaction.
QUICK RATIO	Current assets less stocks as a ratio of current liabilities.
RESEARCH & DEVELOPMENT EXPENSES / REVENUES	Product or Service R & D expenses plus Process R & D expenses expressed as a % Revenue. Product or Service R&D expenses include all expenses for innovation & advances in the products or services; including improvements in packaging, product design, features and functions. Process R & D expenses include all expenses for process improvements to reduce the cost of producing, processing and handling of goods. Sales are the net Revenues billed including lease revenues.
REAL MARKET GROWTH, SHORT-RUN	The annual growth rate of the size of served market, deflated by the selling price index, expressed as a percentage.
REAL MARKET GROWTH RATE	The historical annual real (unit) growth rate of the market which the business serves, expressed as a percentage.
RELATIVE COMPENSATION	The average of hourly wage rates relative to leading competitors and salary levels relative to competitors. Competitors' wage rates and salary levels are 100%; if ones wage rates and salary levels are 5% higher, ones relative hourly wage rates are 105%, relative salaries are 105%, and ones average relative compensation is 105%.
RELATIVE INTEGRATION BACKWARD	The degree of backward vertical integration (i.e. toward suppliers) of the business relative to its leading competitors.
RELATIVE INTEGRATION FORWARD	The degree of forward vertical integration (i.e. toward customers) of the business relative to its leading competitors (less than, the same as, more than).
RELATIVE MARKET SHARE	The market share of the business, relative to the combined market shares of the three leading competitors, expressed as a percentage.
RELATIVE PRICE	The average level of selling prices of the products & services relative to the average level of the leading competitors. The average price of the competitors is 100%; if the average prices of the business are 5% higher when its price relative to competition is 105%.
RELATIVE PRODUCT QUALITY	The percentage of sales volume from products and service that, from the perspective of the consumer, are judged as superior to those available from leading competitors minus the percentage judged as inferior.
RETURN ON ASSETS	Pre-tax profits as a percentage of total assets.
RETURN ON CAPITAL	Pre-tax profits as a percentage of capital employed.
RETURN ON SHAREHOLDERS FUNDS	Pre-tax profits as a percentage of shareholders' funds.
ROI = NET INCOME / INVESTMENT	Pre-tax net income, including special non-recurring costs, minus corporate overhead costs, as a percentage of average investment including fixed and working capital at book value, but excluding corporate investment not particular to the business.
SALES / EMPLOYEES	Sales divided by the number of employees.
SALES / FIXED ASSETS	Sales as a ratio of fixed assets.
SALES	Gross turnover recorded, including overseas sales, inter-group sales and exports, but excluding Value Added Tax or Sales Tax.
SALES	The net sales billed, including lease revenues.
RATE	The annual growth rate of selling prices charged, expressed as a percentage.
SHAREHOLDERS FUNDS	The sum of issued, ordinary, and preference share capital, all reserves, the profit and loss balance (retained profits) and government grants.
SHORT TERM LOANS	Includes short term portions of loans, bank overdrafts, hire purchase repayments & leasing obligations, due within one year. Plus amounts due to affiliated entities within one year.
STANDARD PRODUCTS / SERVICES	The products or services of the business more or less standardized for all customers, or are they designed or produced to order for individual customers.
STOCK TURNOVER	Sales as a ratio of stocks.

STOCKS	Stocks and work in progress (net of progress repayments) held.
TOTAL CURRENT ASSETS	The sum of stocks, debtors and other current assets, representing the portion assets which is realizable within a year.
TOTAL CURRENT LIABILITIES	The sum of trade creditors, short term debt and other current liabilities.
TOTAL DEBT / WORKING CAPITAL	Total debt as a ratio of working capital.
TOTAL DEBT	This amount is obtained by adding short term loans to the long term loans.
TOTAL LIABILITIES	The sum of capital employed and total current liabilities.
TRADING PROFIT MARGIN	Trading profit as a percentage of sales.
TRADING PROFIT	Operating profit plus depreciation.
VALUE ADDED / EMPLOYEES	Value added (adjusted for profits) expressed in monetary terms per employee.
VERTICAL INTEGRATION	Value added as a percentage of sales. Both value added & sales are adjusted for profits to minimize that portion of the relationship with ROI affected by under or overstated earnings.
WAGES / REVENUES	Employee remuneration divided by Revenues.
WORKING CAPITAL / REVENUES	Working capital over Revenues.
WORKING CAPITAL	The short-term funding to carry out day to day trading activities, it is obtained by subtracting total current liabilities from the current assets.

Industry Norms Definitions

The data in this section derives data from 32,006 worldwide companies and organisations (Suppliers and Distribution Channel members).

Norms for the Product industry are shown in this section. This represents the major industry sector data for the industry in each country and as such forms the basis of international comparison.

Only the most critical factors should be compared with the various scenarios given above as industry averages can at best represent an indication and not a specific point of measure.

Reliance on Industry Norms is often used by analysts in order to support theories and suppositions and these are in turn used for investment scenarios. In fact Industry Norms or Averages are not tangible as they combine and manipulate data from companies in wide ranging activities.

Much of the benefit in the analysis of Industry Norms is to use the data to provide guide-lines or parameters which can be seen to define and identify issues for the target industry sector.

Since these Industry Norms should be representative of the entire industry it is wise to provide an average which encompasses all the major countries in the trade cell.

INDUSTRY NOTES + DEFINITIONS

- 01. OEM & Manufacturers Market Level
- 02. Wholesale & Distributor Market Level
- Retailer & Added Value Retailer Market Level
- 04. End User & Consumer Market Level
- 05. Discounted & Promotional Market Level
- 06. Plant & Equipment Average Annual Investment
- Product Prices / Market Average Index
- 08. New Products Introduction Index
- 09. Relative output of Products of a Superior Quality Index
- 10. Index of Comparative Salesforce and Selling Expenditure
- 11. Index of Comparative Advertising Expenditure
- 12. Index of Comparative General Promotional Expenditure
- 13. Product Adoption Rates
- 14. Product Sales Conversion Rates
- 15. Average Annual Sales Growth Rate
- 16. Capacity Utilization as a measure of Standard Capacity
- 17. Standardized Products & Services Index
- 18. Relative Employee Compensation Index
- 19. Instable Market Share as an Index of Total Market Share
- 20. Relative Forward Integration Index
- 21. Plant and Equipment Investment greater than Depreciation
 - Plant and Equipment Investment Equal to Depreciation
 - Plant and Equipment Investment Less than Depreciation
 - Plant and Equipment Investment Unallocated
- 22. Plant and Equipment in Use within the range 0-3 years

Plant and Equipment in Use within the range 3-6 years

Plant and Equipment in Use within the range 6-9 years

Plant and Equipment in Use over years 9 old / Unallocated

23. Supplier Concentration = 8 Largest

Supplier Concentration = 20 Largest

Supplier Concentration = 50 Largest

Supplier Concentration = Unspecified / Unallocated

24. Immediate Wholesale & Retail Customers

Immediate OEM and Manufacturing Customers

Immediate Consumer and End User Customers

Immediate Non-Specific Customers / Unallocated

25. Enterprises within the Range 1-19 Employees

Enterprises within the Range 20-99 Employees

Enterprises within the Range 100+ Employees

Enterprises within Unspecified / Unallocated Employee Ranges

26. Buyer Age Profile in the range 0-19 Years

Buyer Age Profile in the range 20-24 Years

Buyer Age Profile in the range 25-34 Years

Buyer Age Profile in the range 35-44 Years

Buyer Age Profile in the range 45-54 Years

Buyer Age Profile in the range 55-64 Years

Buyer Age Profile in the range 65+ / Unallocated Years

27. Buyer Profile in the AB Social Group

Buyer Profile in the C1 Social Group

Buyer Profile in the C2 Social Group

Buyer Profile in the DE / Unallocated Social Group

28. End User Age Profile in the range 0-19 Years

End User Age Profile in the range 20-24 Years

End User Age Profile in the range 25-34 Years

End User Age Profile in the range 35-44 Years

End User Age Profile in the range 45-54 Years

End User Age Profile in the range 55-64 Years

End User Age Profile in the range 65+ / Unallocated Years

29. End User Profile in the AB Social Group

End User Profile in the C1 Social Group

End User Profile in the C2 Social Group

01. End User Profile in the DE / Unallocated Social Group

32,006 Companies Personal & Household Goods Maintenance Miscellaneous Revenues



Corporate Data

Personal & Household Goods Maintenance Miscellaneous Revenues

This database contains data on 32,006 significant worldwide Companies (Suppliers and Distribution Channel members).

Once users have identified from the **PDF** *Express* document the Products or Services of interest, together with the Countries of interest (based on the Markets, Profitability, Industry data, and other criteria) a next step is to access data on the Company Targets, i.e. the individual Companies, Organisations and other Entities.

Users can get the data in several sections.

The **Procurement Data** provides information on the \$ Values and/or Quantities/Volumes of Materials, Products and Services purchased by individual Companies and Organisations. In addition to the Materials, Products & Services listed above, additional breakdowns and more detailed product and service data is available from the raw surveys.

The **Sales Data** provides information on the \$ Values and/or Quantities/Volumes of Products and Services sold by individual Companies and Organisations. In addition to the Products & Services listed above, additional breakdowns and more detailed product and service data is available from the raw surveys.

The **Trade Buyer & End User Data** provides information on the Trade Buyers and End Users of individual Companies and Organisations.

The **Survey Data** provides information on the Surveys of Products & Services, Operations, Buyer & Decision Maker Profiles, Trading Area, and Competitors.

The **Corporate Data** provides information on target companies or organisations and this will give readers a detailed understanding of the target.

Cost + Delivery

Costs depend on the data required. A quotation of cost and delivery will be provided on request from the After-Sales Service (see below).

Procurement & Input Data

Demand for Input Materials, Products & Services

The Procurement Data provides information on the \$ Values and/or Quantities/Volumes of Materials, Products and Services purchased by individual Companies and Organisations.

In addition to the Materials, Products & Services listed, additional breakdowns and more detailed product and service data is available from the raw surveys.

This will always include data, by year Historic: from 1997, and a Forecast by year to 2049. Data can be provided for up to 200 countries.

The client can specify Input Materials / Product / Services breakdowns as needed.

Sales Data

Sales of Products & Services

The Sales Data provides information on the \$ Values and/or Quantities/Volumes of Products and Services sold by individual Companies and Organisations.

In addition to the Products & Services listed above, additional breakdowns and more detailed product and service data is available from the raw surveys.

This will always include data, by year Historic: from 1997, and a Forecast by year to 2049. Data can be provided for up to 200 countries.

The client can specify Product / Services Market breakdowns as needed.

Trade Buyers & End User Data

Trade Buyers

This data can investigate the Trade Buyers in the selected industries. The data is based on a series of existing Databases and raw survey data. The client can specify information as needed.

End Users

This data can investigate the End Users in the selected industries. The data is based on a series of existing Databases and raw survey data. The client can specify information as needed.

Survey Data

Survey Data for the Products & Industries

Each survey (Suppliers, Distribution Channels, Decision Makers, Trade Buyers and End Users) contains 5 subsets for Products, Physical Operations, Buyer & End Users, Trading Area, & Competitors in the selected Industries.

Products	The client can specify information as needed.
Physical Operations	The client can specify information as needed.
Buyer & Decision Maker Profiles	The client can specify information as needed.
Trading Area	The client can specify information as needed.
Competitors	The client can specify information as needed.

These surveys cover the Industries, Products, Competitors, Operations and Product Flows in terms of the Suppliers, Distributors, Decision Makers, and End Users.

Industry & Supplier Performance

One can investigate the product Industry in the selected Industries. Industry Performance Survey results. The client can specify information as needed.

Distribution Channels

One can investigate the product Distribution Channels in the selected Industries. Distribution Survey results. The client can specify information as needed.

Decision Makers

One can investigate the product Buyers and Purchasing Decision Makers in the selected Industries. Purchasing Decision Makers Survey results. The client can specify information as needed.

Trade Buyers & End Users

One can investigate the End Users in the selected Industries. Trade Buyer & End User Survey results. The client can specify information as needed.

Corporate Data

This database contains data on 32,006 significant Companies (Suppliers and Distribution Channel members) worldwide.

The Corporate Data provides information on target companies or organisations and this will give readers a detailed understanding of the target company.





This part is provided as a PDF file or a Word file, as specified by the client.

Sample Data Objectives for each Target Company

The data objectives have to be set by the client and were possible these will be achieved by the research. For example:-

- 1. Financials: historical sales, forecasted sales, gross profit margin.
 - a. By industry sector and application sector as defined by the client.

For example, for the sales made by a Target Company those products sold to specific categories of customers, how much of their revenue is generated from providing various products, or application to specific categories of customers, et cetera.

- 2. A list of products produced by the Target Company or sourced from other suppliers.
- Type of distribution channel, e.g. direct sales to End Users, OEM sales, via specifiers, via importers or distributor, partnering with third party providers, et cetera.
- 4. Partners by type (e.g. specifiers, product distributor, customer service partner) per country
- 5. Pricing by product sector defined by the client.
- 6. Discount structures
- 7. Capacity by product/market defined
- 8. Availability of products (% of product in stock versus product to be ordered)
- Sales by the type of Support for all categories specified by the client.
- 10. The average Modernization and Upgrades period by Product Sector defined by the client.
- 11. Customer Perceptions
- 12. The size (in terms of number) of management team per country, number of field sales persons per country, number of customer service staff per country.
- 13. Countries covered by the competitors, production sites (city), customer service sites (city), headcount, documentation.
- 14. Technology and innovation: innovative technology or application developments.
- 15. Et cetera... The client can specify any particular data which needs to be covered.

List of Target Companies

The Client may either select the target themselves, or can specify the Top 10 or Top 15 in the World / Europe / individual Country / et cetera. The client can specify here which Target Companies are to be covered.

Base data objectives for the Target Company

Key Personnel:

- 1. Chairman
- 2. Chief Executive
- Directors:
- 4. Executives:

Corporate Summary:

- 5. Company Description
- 6. Company History
- Company Finalory
 Legal Entity & Ownership
 Company Facilities
 Company Key Assets

- 10. Mainline product / service
- 11. Product / services provided
- 12. Parent Company
- 13. Bankers
- 14. Year established
- 15. Current employees
- 16. Issued capital
- 17. Shareholders
- 18. Last published turnover
- 19. Subsidiaries
- 20. Associated companies
- 21. Companies represented
- 22. Agencies
- 23. Physical processing locations
- 24. Capital investment
- 25. Advertising expenditure
- 26. Advertising media
- 27. Advertising posture
- 28. Sales promotion activity
- 29. Method of selling
- 30. Distribution
- 31. Distribution network
- 32. Use of distribution channels

Future Strategy Planning & Implementation:

- 57. Philosophy
- 58. Product Development
- 59. Internet Strategy
- 60. Marketing Strategy
- 61. Sales Strategy
- 62. Strategic Alliances
- 63. Operations

Exit Strategies:

Management:

- 72. Organisational Structure
- 73. Leadership
- 74. Staff Members

Corporate Observations:

- 33. Premises
- 34. Product Brands
- 35. Product Sales Channels
- 36. Products Carried & Services Offered
- 37. Consumer Features & Benefits
- 38. Current Industry Analysis
- 39. Competition
- 40. Competitive Advantage
- 41. Target Industries
- 42. Target Customers
- 43. Current Strategy & Implementation
- 44. Current Management
- 45. Current Financial Plan
- 46. Investment Fund Sources & Use of Funds
- 47. Future Target Customers
- 48. Future Process Trends
- 49. Future Industry Analysis
- 50. Projected Industry Size
- 51. Planned Products & Services
- 52. Development Plans

SWOT Analysis:

- 53. Strengths
- 54. Weaknesses
- 55. Opportunities
- 56. Threats

Goals:

- 64. Renovations, stocking, staff & marketing.
- 65. Industry Penetration
- 66. Penetrate & raise awareness in markets.
- 67. Achieving a higher profit margin.
- 68. Building the customer base.
- 69. Generate repeat and referral sales.
- 70. Expansion potential.
- 71. Reputation as a quality Supplier.

Financial Plans:

- 75. Finance Requirements
- 76. Use of Funds
- 77. Cash Flow
- 78. Balance Sheet Topics
- 79. Financial Assumptions

Specific Additional corporate data required on Target Companies

The client can specify any particular corporate data which is needed:

80. -

81. -

82. - .../

These above items are a qualitative analysis of the Target Company. This data is derived from the Surveys of Industry sources, Distribution Channels and Buyers of the products supplied by the target company. This data is not quantified, but is presented as the qualified and subjective opinions of those responding to the surveys.

Financial Data for the Target Company

The financial data is provided in sections:-

- 1. the most salient Management figures and margins, and
- 2. a full Balance Sheet and Management Accounts simulation.

Management Accounts

Management figures for the Target Company: Management figures for the Manageme

- 1. Product Revenue
- 2. Product Profitability as a % Revenue
- 3. Total Process Space
- 4. Average Site Process Space
- 5. Average Site Revenues
- 6. Average Site Establishment Cost7. Fixed Assets: Premises
- 8. Fixed Assets: Equipment
- 9. Fixed Assets: Miscellaneous Items
- 10. Fixed Assets
- 11. Capital Expenditure on Premises
- 12. Capital Expenditure on Plant
- 13. Capital Expenditure on Equipment
- 14. Cap. Expend. on Data Processing
- 15. Capital Expenditure on Misc. Items
- 16. Total Capital Expenditure
- 17. Retirements: Premises
- 18. Retirements: Plant & Equipment
- 19. Retirements: Miscellaneous Items
- 20. Total Retirements

- 21. Total Fixed Assets
- 22. Finished Product Stocks
- 23. Work in Progress as Stocks
- 24. Materials as Stocks
- 25. Total Stocks / Inventory
- 26. Debtors
- 27. Miscellaneous Current Assets
- 28. Total Current Assets
- 29. Total Assets
- 30. Creditors
- 31. Short Term Loans
- 32. Miscellaneous Current Liabilities
- 33. Total Current Liabilities
- 34. Net Assets / Capital Employed
- 35. Long Term Loans
- 36. Miscellaneous Long Term Liabilities
- 37. Shareholders' Funds
- 38. Process Workers
- 39. Total Employees

Specific Additional Financial data required on Target Companies

The client can specify any particular Financial data which is needed.

Balance Sheet and Management Ratios

Balance Sheet and Management Accounts for the Target Company: Management Accounts for the Management Accounts

- Return on Capital
- Return on Assets
- Return on Shareholders' Funds 3.
- Pre-tax Profit Margins
- Operating Profit Margin
- Trading Profit Margin
- Return on Investment
- 8. Assets Utilisation (Sales to Total Assets)
- Sales as a ratio of Fixed Assets
- 10. Stock Turnover (Sales as a ratio of Stocks)
- 11. Credit Period
- 12. Creditors' Ratio
- 13. Default Debtors / Ratio of Total Debtors
- 14. Un-Recoverable Debts Ratio of Total Debts
- 15. Working Capital / Sales
- 16. Materials & Energy Costs as a % Revenue
- 17. Added Value
- 18. Investment as a Ratio of Added Value
- 19. Value of Plant & Equipment % Revenue
- 20. Vertical Integration (Value Added % Revenue)
- 21. Research & Development Investment
- 22. Capital Expenditure Investment % Revenue
- 23. Marketing Costs as a % Revenue
- 24. Current Ratio (Current Assets/Liabilities)
- 25. Quick Ratio
- 26. Borrowing Ratio Total Debt ratio of Net Worth)
- 27. Equity Ratio (Shareholders Funds : Liabilities)
- 28. Income Gearing
- 29. Total Debt as a ratio of Working Capital
- 30. Debt Gearing Ratio
- 31. Average Remuneration (all employees)
- 32. Profit per Employee
- 33. Sales per Employee
- 34. Remunerations / Sales
- 35. Fixed Assets per Employee
- 36. Capital Employed per Employee
- 37. Total Assets per Employee
- 38. Value of Average Investment per Employee
- 39. Value Added per Employee
- 40. Materials Costs as a % Revenue
- 41. Wage Costs as a % Revenue
- 42. Payroll and Wages as a Ratio to Materials
- 43. Variable Costs as a % Revenue
- 44. Fixed Costs as a % Revenue
- 45. Fixed Costs as a Ratio of Variable Costs
- 46. Distribution Costs as a % Revenue
- 47. Warehousing Costs as a % Revenue
- 48. Physical Costs as a % Revenue
- 49. Fixed as a Ratio of Variable Distribution Costs
- 50. Fixed Ratio of Variable Warehousing Costs
- 51. Fixed as a Ratio of Variable Physical Costs
- 52. Fixed Ratio of Variable Total Distribution Costs
- 53. Product Returns Costs % Revenue
- 54. Product Installation Costs as a % Revenue
- 55. Product Breakdown Costs as a % Revenue
- 56. Product Systems Costs as a % Revenue
- 57. Product Service & Associated Costs
- 58. Customer & Associated Costs % Revenue
- 59. Work in Progress: Finished Products
- 60. Stock

- 61. Un-recoverable Debts Ratio of Total Debt
- 62. Un-recoverable Debts Ratio Within Terms
- 63. Total Sales Costs as a % Revenue
- 64. Total Distribution Costs as a % Revenue
- 65. Total Advertising Costs as a % Revenue
- 66. Total After-Sales Costs as a % Revenue 67. Total Customer Compensation Costs
- 68. Total Variable Marketing Costs % Revenue
- 69. Total Fixed Marketing Costs % Revenue
- 70. Total Fixed Marketing Costs: Variable Costs
- 71. Variable Sales Personnel Costs: Marketing
- 72. Variable Distribution Ratio Marketing Costs
- 73. Variable Advertising Costs: Marketing
- 74. Variable After-Sales Costs: Marketing Costs
- 75. Sales Personnel Variable Costs: Sales
- 76. Sales Personnel Variable Costs: Debtors
- 77. Sales Personnel Variable Costs
- 78. Exports as a % Revenue
- 79. \$ Hourly Pay Rate
- 80. \$ Hourly Wage Rate
- 81. Capital Employed
- 82. Return on Capital
- 83. Return on Assets
- 84. Return on Shareholders' Funds
- 85. Pre-tax Profit Margins
- 86. Operating Profit Margin
- 87. Trading Profit Margin
- 88. Return on Investment
- 89. Assets Utilisation (Sales: Total Assets)
- 90. Sales / Fixed Assets Ratio Work in Progress
- 91. Stock Turnover (Sales as a ratio of Stocks)
- 92. Credit Period
- 93. Creditors' Ratio
- 94. Default Debtors Ratio of Total Debtors
- 95. Un-Recoverable Debts Ratio of Total Debts
- 96. Working Capital / Sales
- 97. Materials & Energy Costs as a % Revenue
- 98. Added Value
- 99. Investment as a Ratio of Added Value
- 100. Value of Plant & Equipment as a % Revenue
- Vertical Integration Ratio 101.
- 102. Research & Development Investment
- 103. Capital Expenditure Investment % Revenue
- 104. Marketing Costs as a % Revenue
- 105. **Current Ratio**
- 106. Quick Ratio
- **Borrowing Ratio** 107.
- **Equity Ratio** 108.
- 109. Income Gearing
- Total Debt as a ratio of Working Capital 110.
- 111. **Debt Gearing Ratio**
- 112. Average Remuneration (all employees)
- Profit per Employee 113.
- Sales per Employee 114.
- 115. Remunerations / Sales
- Fixed Assets per Employee 116.
- Capital Employed per Employee 117.
- 118. Total Assets per Employee 119. Value of Average Investment / Employee
- 120. Value Added per Employee

Supplementary Data

The client can specify information as needed.

This section can be used to specify non-Industry or non-Corporate data and research, for example:-

- Product Data
- Distribution Data
- Processes
- Technologies
- Macro-Economic Issues
- Political Issues
- National Legislation and Regulations
- Product Certification and Conformity Issues
- Demographic Data
- Physical & Geographical data (for example, Highways, Elevations, et al)
- Business Resources
- Et cetera...

PureData Database



Personal & Household Goods Maintenance Miscellaneous Revenues

Database Editions

Upgrade to the full *Database* Edition at a reduced cost

To upgrade to the full Database Edition you can use the coupon in the PDF *Express* Edition to order the upgrade database edition you need at a reduced cost.

To claim your Coupon please contact your usual Dealer, and you will be supplied with the Database Edition of your choice.

World Database: Cost \$ 2850, less the Coupon value of \$500.

Regional Database: Cost \$ 1850, less the Coupon value of \$300.

Country & City Database: Cost \$ 2850, less the Coupon value of \$500.


Country Database: Cost \$ 1250, less the Coupon value of \$300.

Delivery

Online delivery of a Zipped file in 24 hours; plus an optional back-up DVD shipped in 1 working day.

<u>PureData</u> Database

Personal & Household Goods Maintenance Miscellaneous Revenues















established in 1974, and a



brand since 1981.

www.datagroup.org



Personal & Household Goods Maintenance Miscellaneous Revenues World Report Database



PERSONAL + HOUSEHOLD GOODS MAINTENANCE
MISCELLANEOUS REVENUES WORLD REPORT
The Personal & household goods maintenance Miscellaneous
Lines Report has the following information. The base report has
59 chapters, plus the Excel spreadsheets & Access databases
specified.

This research provides World Data on Personal and household goods repair and maintenance Miscellaneous Product Lines. The report is available in several Editions and Parts and the contents and cost of each part is shown below. The Client can choose the Edition required; and subsequently any Parts that are required from the After-Sales Service.

Report Description

Personal & Household Goods Maintenance Miscellaneous Revenues

The Personal & Household Goods Maintenance Miscellaneous Revenues World Report + Database provides data on the net market for the Products and Services covered in each of 205 countries. The Products and Services covered (Personal & household goods maintenance Miscellaneous Lines) are classified by the 5-Digit United States Commerce Department Major Product Codes and each Product and Services is then further defined and analysed by each 6 to 10-Digit United States Commerce Department Product Codes.

32 Products/Markets are covered, 2127 pages, 9884 spreadsheets, 9710 database tables, 544 illustrations.

Updated monthly. 12 month After-Sales Service.

Overview

PERSONAL + HOUSEHOLD GOODS MAINTENANCE MISCELLANEOUS REVENUES WORLD REPORT + DATABASE

The Personal & Household Goods Maintenance Miscellaneous Revenues World Report + Database gives Market Consumption for Products + Services for over 200 countries by 6 to 10-Digit NAICS Product Codes by 3 Time series: From 2007, Forecast to 2028 & 2045.

Countries covered: Albania, Algeria, Angola, Argentina, Armenia, Aruba, Australia, Austria, Azerbaijan, Bahamas, Bahrain, Bangladesh, Barbados, Belarus, Belgium, Belize, Bolivia, Bosnia and Herzegovina, Botswana, Brazil, Bulgaria, Cambodia, Cameroon, Canada, Chile, China, Colombia, Costa Rica, Cote d'Ivoire, Croatia, Cuba, Cyprus, Czech Republic, Denmark, Dominica, Dominican Republic, Ecuador, Egypt, Eire, El Salvador, Eritrea, Estonia, Ethiopia, Finland, France, French Guiana, Gabon, Gambia, Georgia, Germany, Ghana, Greece, Guadeloupe, Guatemala, Guinea, Guinea-Bissau, Guyana, Haiti, Honduras, Hungary, Iceland, India, Indonesia, Iran, Iraq, Israel, Italy, Jamaica, Japan, Jordan, Kazakhstan, Kenya, Kuwait, Kyrgyzstan, Laos, Latvia, Lebanon, Lesotho, Liberia, Libya, Lithuania, Luxembourg, Macedonia, Madagascar, Malawi, Malaysia, Malta, Martinique, Mexico, Moldova, Montenegro, Morocco, Mozambique, Namibia, Netherlands, Netherlands Antilles, New Zealand, Nicaragua, Nigeria, Norway, Oman, Pakistan, Panama, Papua New Guinea, Paraguay, Peru, Philippines, Poland, Portugal, Puerto Rico, Qatar, Reunion, Romania, Russia, Saudi Arabia, Senegal, Sierra Leone, Singapore, Slovakia, Slovenia, South Africa, South Korea, Spain, Sri Lanka, Sudan (2 states), Suriname, Swaziland, Sweden, Switzerland, Syria, Taiwan, Tajikistan, Tanzania, Thailand, Trinidad and Tobago, Tunisia, Turkey, Turkmenistan, Uganda, Ukraine, United Arab Emirates, United Kingdom, United States, Uruguay, Uzbekistan, Venezuela, Vietnam, Zambia, Zimbabwe.

59 MARKET RESEARCH CHAPTERS

SPREADSHEET CHAPTERS: Market Consumption - in US\$ by Country by Product/Service by Year. Market, Financial, Competitive, Market Segmentation, Industry, Critical Parameters, Marketing Costs, Markets, Decision Makers, Performance, Product Launch.

WORLD & COUNTRY DATA
MARKET DATABASES & SPREADSHEETS
FINANCIAL DATABASES & SPREADSHEETS
INDUSTRY DATABASES & SPREADSHEETS

Data includes Market Consumption by individual Product / Service, Per-Capita Consumption, Marketing Costs & Margins, Product Launch Data, Buyers, End Users & Customer Profile, Consumer Demographics. Historic Balance Sheets, Forecast Financial Data, Industry Profile, National Data.

The report and database is supplied as a Zip file containing the reports and databases.

32 Products/Markets covered.

The World Report + Database will contain about 21,000 files, including:

- 1. World Summary Report (PDF) of about 867 pages
- 2. World Summary Report (Word Format) of about 867 pages
- 3. Executive Summary (.htm) about 900 pages
- 4. Executive Briefing (.htm) about 90 pages
- 5. Data Pages about 2127 pages
- 6. Chapters and General (.htm) Pages: about 9,000 pages
- 7. Reference documents (PDF): 140
- 8. Templates which can be used to produce internal reports or documents (Word): 160
- 9. Excel spreadsheet: about 9884
- 10. 4 Access databases: about 9710 tables
- 11. Excel templates, Software tools & utilities, and reference documents: 200 documents
- 12. Maps & Diagrams: 544

Note:

All HTM (.htm) files can be opened in Word and are designed to be paginated and indexed; and can then be output as a Word document, a PDF document, a PowerPoint file, printed hardcopy, et cetera.

All Excel spreadsheets can be opened and processed with Excel; and can be used to produce other Microsoft office document formats, PDF files, printed hardcopy, et cetera.

All Access database tables can be used and processed programmatically. The database are not locked or protected in any way.

Merge text, tables & databases for your own reports, spreadsheet calculations & modelling.

The Excel spreadsheets and Access tables are designed to be an analogue of the U.S. Government databases, specifically the U.S. Census of Manufactures and the U.S. Business Census. As such these reports are presented as Excel spreadsheets and Access tables which are compatible in structure and field names to U.S. Government databases.

There are a large number of Excel spreadsheets and Access tables in each report which are compatible with governmental and NGO databases as well as proprietary database handling software.

The Report + Database are dynamically generated, date stamped and output for each client order; and the client name is shown on the reports & databases.

Clients usually receive their orders via a download link in about 2-3 hours after the publishers receive the order.

Updated monthly. 12 month After-Sales Service.

A 65 page Methodology Manual is available on request.

Toolkits are available on request: 5 DVDs containing over 20GB of Reference documents, Database Utilities, Enterprise Planning, Integrated Development Environment tools, Statistical tools, Software packages, Server add-ons, et al.

This database covers NAICS/SIC code: 81149_L.

Contents

PERSONAL + HOUSEHOLD GOODS MAINTENANCE MISCELLANEOUS REVENUES WORLD REPORT + DATABASE

The Market for Personal & Household Goods Maintenance Miscellaneous Revenues in each country by Products & Services.

This database covers NAICS/SIC code: 81149_L. Products/Services classified by 5-Digit US Commerce Department Code and then defined by each 6 to 10-Digit Product Codes.

The Personal & Household Goods Maintenance Miscellaneous Revenues World Report + Database covers:

TIME SERIES: Historic from 2007, Forecast to 2028 & 2045. Data given at industry / distribution channel / service or product line level.

PRODUCTS & MARKETS COVERED

PERSONAL + HOUSEHOLD GOODS MAINTENANCE MISCELLANEOUS REVENUES

- 1. Personal & household goods maintenance Miscellaneous Lines
- 2. Motor vehicle mechanical & electrical repair + maintenance
- 3. Motor vehicle body, paint, & interior repair
- 4. Other motor vehicle care & maintenance
- 5. Commercial & industrial machinery & equipment repair + maintenance
- 6. Electronic & precision equipment repair + maintenance
- 7. Computer and data processing equipment repair + maintenance
- 8. Communications equipment repair + maintenance
- 9. Consumer electronics repair, incl radio, television, and VR
- 10. Medical, dental, and laboratory equipment repair + maintenance
- 11. Other electronic and precision equipment repair + maintenance
- 12. Personal & household goods repair + maintenance
- 13. Home and garden equipment repair
- 14. Appliance repair
- 15. Pleasure Vehicle repair + maintenance
- 16. Motorcycle and other personal motorized transportation equipment repair + maintenance
 - 17. Bicycle repair

- 18. Reupholstery and furniture repair
- 19. Musical instrument repair, maintenance, and tuning
- 20. Garment alteration and repair
- 21. Shoe and leather goods repair
- 22. Other personal and household goods repair
- 23. Other repair + maintenance
- 24. Merchandise sales
- 25. Merchandise sales: Fuels & lubricants
- 26. Parts sold separately, not included in repair work performed
- 27. Sale of new equipment & merchandise, excl parts
- 28. Sale of used equipment & merchandise, excl parts
- 29. Rental or lease of goods and / or equipment
- 30. All other receipts
- 31. All other operating receipts

59 MARKET RESEARCH CHAPTER

- 1 Administration
- 2 Advertising
- 3 Buyers Commercial Operations
- 4 Buyers Competitors
- 5 Buyers Major City
- 6 Buyers Products
- 7 Buyers Trade Cell
- 8 Competitive Industry Analysis
- 9 Competitor Analysis
- 10 Country Focus
- 11 Distribution
- 12 Business Decision Scenarios
- 13 Capital Costs Scenarios
- 14 Cashflow Option Scenarios
- 15 Cost Structure Scenarios
- 16 Historic Industry Balance Sheet
- 17 Historic Marketing Costs & Margins
- 18 Investment + Cost Reduction Scenarios
- 19 Market Climate Scenarios
- 20 Marketing Costs
- 21 Marketing Expenditure Scenarios
- 22 Marketing Margins
- 23 Strategic Options Scenarios
- 24 Survival Scenarios
- 25 Tactical Options Scenarios
- 26 Geographic Data
- 27 Industry Norms
- 28 Major City Market Analysis
- 29 Capital Access Scenarios
- 30 Market Cashflow Scenarios
- 31 Economic Climate Scenarios
- 32 Market Investment + Costs Scenarios
- 33 Marketing Expenditure Scenarios
- 34 Market Risk Scenarios
- 35 Market Strategic Options
- 36 Market Survival Options

- 37 Market Tactical Options
- 38 Marketing Expenditure -v- Market Share
- 39 Marketing Strategy Development
- 40 Markets
- 41 Operational Analysis
- 42 Overseas Development
- 43 Personnel Management
- 44 Physical Distribution + Customer Handling
- 45 Pricing
- 46 Process + Order Handling
- 47 Product Analysis
- 48 Product Development
- 49 Product Marketing Factors
- 50 Product Mix
- 51 Product Summary
- 52 Profit Risk Scenarios
- 53 Promotional Mix
- 54 Salesforce Decisions
- 55 Sales Promotion
- 56 Surveys
- 57 Targets Product + Market
- 58 Technology
- 59 Trade Cell Analysis.

SPREADSHEET CHAPTERS

PRODUCT CONSUMPTION - in US\$ by Country by Product/Service by Year: From 2007, Forecast to 2028 & 2045. Market, Financial, Competitive, Market Segmentation, Industry, Critical Parameters, Marketing Costs, Markets, Decision Makers, Performance, Product Launch.

WORLD & NATIONAL REPORT MARKET DATABASE & SPREADSHEETS: 1332 World Database tables & Spreadsheets covering business scenarios. 1435 World Database tables & Spreadsheets covering Markets, Market Forecast, Financial Forecast, Financial Margins, Historic Financial, Historic Costs, Industry Norms for each country. 3816 National Database tables & Spreadsheets covering business scenarios.

FINANCIAL SPREADSHEETS & DATABASES: 188 Balance Sheet, Financial Margins & Ratios for each of 103 Business Scenarios - by Country by Year - From 2007, Forecast to 2028 & 2045.

INDUSTRY SPREADSHEETS & DATABASES: 820 Database tables & Spreadsheets covering Historic Industry Balance Sheet Data, Forecast Industry Financial Data, Industry Profiles & Norms - by Country by Year - From 2007, Forecast to 2028 & 2045.

NATIONAL DATA - by Country by Year.

The report and database is supplied as a Zip file containing the reports and databases. Readers can access & reproduce the information for their own documents or reports. Tables & databases as Access & Excel formats enable readers to produce their own spreadsheet calculations and modelling.

32 Products covered for over 200 Countries: 2127 pages, 9884 spreadsheets, 9710 database tables, 544 diagrams & maps.

This database is updated monthly. 12 months Full After-Sales Services & Updates available from the publishers.

This report is also available as 9 Regional Reports: Canada and the USA, Central America (31 countries), South America (13 countries), Europe (45 countries), Eurasia (4 countries), Middle East (19 Countries), Africa (54 countries), Asia (48 countries), and Oceania (20 countries). This report is also available for individual countries.

DATABASE EDITIONS

Personal & Household Goods Maintenance Miscellaneous Revenues

The report on Personal & Household Goods Maintenance Miscellaneous Revenues is available is several editions, and also there are various additional elements available from the After-Sales Service.

World Report

The World Report gives market data for Personal & Household Goods Maintenance Miscellaneous Revenues on each of the Product and Market Sectors for about 200 countries. There are data caveats on country data because in certain countries the data may not be available.

Cost: \$ 2850

Regional Report

There are 9 Regional reports available which give market data for Personal & Household Goods Maintenance Miscellaneous Revenues on each of the Product and Market Sectors for countries in a particular Region. There are data caveats for some country data because in certain countries the data may not be available.

- 1. Canada & USA
- 2. Central America (31 Countries)
- 3. South America (13 Countries)
- 4. Europe (44 Countries)
- 5. Eurasia (4 Countries)
- 6. Middle East (19 Countries)
- 7. Africa (54 Countries)
- 8. Asia (24 Countries)
- 9. Oceania (17 Countries)

See the countries in each Regional Report: Appendix 1

Cost: \$ 1850

Country Report

There are Personal & Household Goods Maintenance Miscellaneous Revenues Country Reports available for most countries. Country Reports provide detailed information on the target country.

Cost: \$ 1250

Town & Country Report

The Personal & Household Goods Maintenance Miscellaneous Revenues Town + Country Reports provides users with commercial intelligence on markets and industry in a particular country, plus market, financial and industry data on each of the significant Cities and Towns in the country. For the larger countries, like China, India, the USA, Brazil, et al, the data is generally limited to the top 500 Cities and Towns within the country.

Cost: \$ 2850

PERSONAL + HOUSEHOLD GOODS MAINTENANCE MISCELLANEOUS REVENUES

Markets & Products

The report will give market data for each of the below Personal & Household Goods Maintenance Miscellaneous Revenues Product and Market Sectors, by year Historic: from 2007, and a Forecast by year to 2028. Data will be given for about 200 countries.

To see what such Country spreadsheets looks like see:

http://www.datagroup.org/M0M.xls

http://www.datagroup.org/XLS File Samples/Germany Market.xls

http://www.datagroup.org/XLS_File_Samples/Germany_Market_Values.xls (US\$, Euros, Yen & Yuan)

In addition aggregate Market data is given as:

World / Global Totals (in US\$, Euros, Yen and Yuan)

http://www.datagroup.org/XLS_File_Samples/WORLD_Market_Values_Dollar_Euro.xls_http://www.datagroup.org/XLS_File_Samples/WORLD_Market_Values_Yen_Yuan.xls_

9 Regional (Canada & USA, Central America, South America, Europe, Eurasia, Middle East, Africa, Asia, Oceania) Totals (in US\$, Euros, Yen and Yuan):

http://www.datagroup.org/XLS_File_Samples/Europe_Market_Values_Dollar_Euro.xls http://www.datagroup.org/XLS_File_Samples/Europe_Market_Values_Yen_Yuan.xls

Year / Country Totals (2007 to 2028).

http://www.datagroup.org/XLS File Samples/Year 2010 Country Values Dollars.xls

The Personal & Household Goods Maintenance Miscellaneous Revenues World Report + Database provides data on the net market for the Products and Services covered in each of 205 countries. The Products and Services covered (Personal & household goods maintenance Miscellaneous Lines) are classified by the Major Products and each Product / Service is then further defined and analysed by subsidiary Product. 32 Products/Markets are covered, 2148 pages, 9654 spreadsheets, 9670 database tables, 577 illustrations. Updated monthly. 12 month After-Sales Service.

NAICS / SIC Product definition: 81149_L : Personal and household goods repair and maintenance Miscellaneous Product Lines

Products & Markets covered

PERSONAL + HOUSEHOLD GOODS MAINTENANCE MISCELLANEOUS REVENUES

- 1. Personal & household goods maintenance Miscellaneous Lines
- 2. Motor vehicle mechanical & electrical repair + maintenance
- 3. Motor vehicle body, paint, & interior repair
- 4. Other motor vehicle care & maintenance
- 5. Commercial & industrial machinery & equipment repair + maintenance
- 6. Electronic & precision equipment repair + maintenance
- 7. Computer and data processing equipment repair + maintenance
- 8. Communications equipment repair + maintenance
- 9. Consumer electronics repair, incl radio, television, and VR
- 10. Medical, dental, and laboratory equipment repair + maintenance
- 11. Other electronic and precision equipment repair + maintenance
- 12. Personal & household goods repair + maintenance
- 13. Home and garden equipment repair
- 14. Appliance repair
- 15. Pleasure Vehicle repair + maintenance
- 16. Motorcycle and other personal motorized transportation equipment repair + maintenance
 - 17. Bicycle repair
 - 18. Reupholstery and furniture repair
 - 19. Musical instrument repair, maintenance, and tuning
 - 20. Garment alteration and repair
- 21. Shoe and leather goods repair
- 22. Other personal and household goods repair
- 23. Other repair + maintenance
- 24. Merchandise sales
- 25. Merchandise sales: Fuels & lubricants
- 26. Parts sold separately, not included in repair work performed
- 27. Sale of new equipment & merchandise, excl parts
- 28. Sale of used equipment & merchandise, excl parts
- 29. Rental or lease of goods and / or equipment
- 30. All other receipts
- 31. All other operating receipts

Geographic Coverage

Albania Germany Nicaragua Algeria Ghana Nigeria Angola Greece Norway Argentina Guadeloupe **Oman** Armenia Guatemala **Pakistan Panama** Aruba Guinea Australia Guinea-Bissau Papua **Austria** Guyana **Paraguay** Azerbaijan Haiti Peru Bahamas **Honduras Philippines** Poland Bahrain Hong Kong Bangladesh Hungary **Portugal Barbados** Iceland Puerto Rico **Belarus** India Qatar Belgium Indonesia Reunion **Belize** Iran Romania **Bhutan** Iraq Russia **Bolivia** Ireland Saudi Arabia Bosnia + Herzegovina Israel Senegal Serbia + Montenegro **Botswana** Italy **Brazil Jamaica** Sierra Leone Brunei Japan **Singapore** Bulgaria Jordan Slovakia Slovenia Burma Kazakhstan

Cambodia Kenya South Africa Cameroon Korea South **Spain** Canada Kuwait Sri Lanka Chile Kyrgyzstan Sudan China Laos Suriname Colombia Latvia **Swaziland** Republic of Congo Lebanon Sweden D R Congo - Zaire Lesotho Switzerland Costa Rica Syria Liberia Cote d'Ivoire Taiwan Libya **Tajikistan** Lithuania Croatia Tanzania Luxembourg Cuba Macedonia **Thailand** Cyprus Czech Republic Madagascar **Trinidad** Denmark Malawi **Tunisia** Turkey **Dominica** Malaysia **Dominican Republic** Martinique Turkmenistan

Ecuador Mauritius Uganda **Egypt** Micronesia Ukraine El Salvador Mexico **United Arab Emirates United Kingdom** Estonia Moldova Ethiopia Mongolia **United States** Finland Morocco Uruguay Uzbekistan France Mozambique French Guiana Namibia Venezuela Gabon **Netherlands** Vietnam

Gabon Netherlands Vietnam
Gambia Netherlands Antilles Zambia
Georgia New Zealand Zimbabwe

See Data Caveat below.

Financial data

The databases will give Financial data for each of the below Personal & Household Goods Maintenance Miscellaneous Revenues Financial Data and Margins, by country, by year Historic from 2007, and a Forecast by year to 2028. Data will be given for EACH of the countries covered.

Balance Sheet Data

To see what such a spreadsheet looks like: http://www.datagroup.org/FOM.xls

Total Sales, Domestic Sales, Exports, Pre-tax Profit, Interest Paid, Non-trading Income, Operating Profit, Depreciation: Plant and Equipment, Depreciation: Miscellaneous Items, Total Depreciation, Trading Profit, Intangible Assets, Intermediate Assets, Fixed Assets: Structures, Fixed Assets: Plant and Equipment, Fixed Assets: Miscellaneous Items, Fixed Assets, Capital Expenditure on Structures, Capital Expenditure on Plant and Equipment, Capital Expenditure on Vehicles, Capital Expenditure on Data Processing Equipment, Capital Expenditure on Miscellaneous Items, Total Capital Expenditure, Retirements: Structures, Retirements: Plant and Equipment, Retirements: Miscellaneous Items, Total Retirements, Total Fixed Assets, Finished Product Stocks, Work in Progress as Stocks, Materials as Stocks, Total Stocks / Inventory, Debtors, Total Maintenance Costs, Services Purchased, Miscellaneous Current Assets, Total Current Assets, Total Assets, Creditors, Short Term Loans, Miscellaneous Current Liabilities, Total Current Liabilities, Net Assets / Capital Employed, Shareholders Funds, Long Term Loans, Miscellaneous Long Term Liabilities, Workers, Hours Worked, Work in 1st Quarter, Work in 2nd Quarter, Work in 3rd Quarter, Work in 4th Quarter, Total Employees, Raw Materials Cost, Finished Materials Cost, Fuel Cost, Electricity Cost, Total Input Supplies / Materials and Energy Costs, Payroll Costs, Wages, Directors' Remunerations, Employee Benefits, Employee Commissions, Total Employees Remunerations, Sub Contractors, Rental & Leasing: Structures, Rental & Leasing: Plant and Equipment, Total Rental & Leasing Costs, Maintenance: Structures, Maintenance: Plant and Equipment, Communications Costs, Miscellaneous Expenses, Sales Personnel Variable & Commission Costs, Sales Expenses and Costs, Sales Materials Costs, Total Sales Costs, Distribution Fixed Costs, Distribution Variable Costs, Warehousing Fixed Costs, Warehousing Variable Costs, Physical Handling Fixed Costs, Physical Handling Variable Costs, Physical Process Fixed Costs, Physical Process Variable Costs, Total Distribution and Handling Costs, Mailing & Correspondence Costs, Media Advertising Costs, Advertising Materials & Print Costs, POS & Display Costs, Exhibition & Events Costs, Total Advertising Costs, Product Returns & Rejection Costs, Product Installation & Re-Installation Costs, Product Breakdown & Post Installation Costs, Product Systems & Configuration Costs, Product Service & Maintenance Costs, Customer Problem Solving & Customer Complaint Costs, Total After-Sales Costs, Total Marketing Costs, New Technology Expenditure, New Production Technology Expenditure, Total Research and Development Expenditure, Total Operational & Process Costs, Debtors within Agreed Terms, Debtors Outside Agreed Terms, Un-recoverable Debts.

Financial Margins & Ratios Data

To see what such a spreadsheet looks like: http://www.datagroup.org/G0M.xls

Return on Capital, Return on Assets, Return on Shareholders' Funds, Pre-tax Profit Margins, Operating Profit Margin, Trading Profit Margin, Return on Investment, Assets Utilisation (given as a ratio of Sales to Total Assets), Sales as a ratio of Fixed Assets, Stock Turnover (Sales as a ratio of Stocks), Credit Period, Creditors' Ratio (given as Creditors divided by Sales times 365 days), Default Debtors given as a Ratio of Total Debtors, Un-Recoverable Debts given as a Ratio of Total Debts, Working Capital / Sales, Materials & Energy Costs as a % of Sales, Added Value, Investment as a Ratio of Added Value, Value of Plant & Equipment as a % of Sales, Vertical Integration (Value Added as a % of Sales), Research & Development Investment as a % of Sales, Capital Expenditure Investment as a % of Sales, Marketing Costs as a % of Sales, Current Ratio (Current Assets as a ratio of Current Liabilities), Quick Ratio, Borrowing Ratio (or Total Debt as a ratio of Net Worth), Equity Ratio (Shareholders Funds as a ratio of Total Liabilities), Income Gearing, Total Debt as a ratio of Working Capital, Debt Gearing Ratio (Long Term Loans as a ratio of Net Worth), Average Remuneration (all employees - full and part), Profit per Employee, Sales per Employee, Remunerations / Sales, Fixed Assets per Employee, Capital Employed per Employee, Total Assets per Employee, Value of Average Investment per Employee, Value Added per Employee, Materials Costs as a % of Sales, Wage Costs as a % of Sales, Payroll and Wages as a Ratio to Materials, Variable Costs as a % of Sales, Fixed Costs as a % of Sales, Fixed Costs as a Ratio of Variable Costs, Distribution Costs as a % of Sales, Warehousing Costs as a % of Sales, Physical Costs as a % of Sales, Fixed as a Ratio of Variable Distribution Costs, Fixed as a Ratio of Variable Warehousing Costs, Fixed as a Ratio of Variable Physical Costs, Fixed as a Ratio of Variable Total Distribution & Handling Costs, Product Returns & Rejections Costs as a % of Sales, Product Installation & Associated Costs as a % of Sales, Product Breakdown & Associated Costs as a % of Sales, Product Systems & Associated Costs as a % of Sales, Product Service & Associated Costs as a % of Sales, Customer Complaint & Associated Costs as a % of Sales, Stock Work in Progress & Materials as a Ratio of Finished Products, Stock Materials as a Ratio of Work in Progress, Un-recoverable Debts as a Ratio of Total Debt, Un-recoverable Debts as a Ratio of Debts Within Agreed Terms, Total Sales Costs as a % of Sales, Total Distribution & Handling Costs as a % of Sales, Total Advertising Costs as a % of Sales, Total After-Sales Costs as a % of Sales, Total Customer Compensation Costs as a % of Sales, Total Variable Marketing Costs as a % of Sales, Total Fixed Marketing Costs as a % of Sales, Total Fixed Marketing Costs as a Ratio of Total Variable Marketing Co, Variable Sales Personnel Costs as a Ratio of Marketing Costs, Variable Distribution & Handling Costs as a Ratio of Marketing Costs, Variable Advertising Costs as a Ratio of Marketing Costs, Variable After-Sales Costs as a Ratio of Marketing Costs, Sales Personnel Variable Costs as a Ratio of Sales, Sales Personnel Variable Costs as a Ratio of Debtors, Sales Personnel Variable Costs as a Ratio of Un-Recoverable Debtors, Exports as a % of Sales, \$ Hourly Pay Rate, \$ Hourly Wage Rate, Capital Employed.

General Contents

Personal & Household Goods Maintenance Miscellaneous Revenues World Report

This report provides users with commercial intelligence on markets and industries in over 200 countries. The report analyses the world markets with a basic point of reference, namely a base country. The Client can select the base reference country when ordering the database.

These reports are formatted to give both a narrative description of the various matters covered as well as provide readers with the ability to directly use the Chapters (via Microsoft Word or compatible word processors) to produce their own reports and documentation. Experienced users will be able to use the spreadsheet and databases to generate highly detailed narrative reports, charts and graphics - as well as sophisticated business and commercial forecasts and models. The databases are provided in both Excel spreadsheets and an Access database. Explanatory notes are provided as Word documents or in PDF formats.

As an entry level product the narrative is necessarily illustrative in its terminology and seeks to provide a basic degree of business logic and theory which indicates the rational applied in the forecasting and modelling methodology.

The databases are specifically designed to provide users with a uniform and consistent numeric measure of both (normally) quantifiable values as well as conceptual factors which are (usually) only capable of qualification. Experienced users will know how to apply forecasting and modelling software to the numeric data provided to generate highly detailed and discrete business planning models. The databases provided in this report can be used directly with databases on other product, markets and industries in other countries. The databases are specifically designed to be transnational, currency neutral, inflation and purchasing parity adjusted, product parity and product equivalent adjusted, opportunity cost adjusted, and numerically compatible; they all can be linked or merged programmatically in business planning models to provide multi-national and multi-level analysis.

The report databases are designed to give a common definition, unit of measure and quantification of markets in over 200 countries. These reports rely on data collection at various levels of the product flow; this effectively means, the producer, the distribution channels and the end user or consumers. This data is then correlated with any national and international statistical data produced by official agencies. Unfortunately, product flow data gathering in some countries is difficult, and furthermore the official statistical data is both inaccurate and sparse. In such circumstances, in some countries, we have to flag a Data Caveat as a warning.

Choice of Base Reference Country

As report databases are generated specifically for each client order, the client can select which Base Country the database uses. The choice of a Base Country is important as it puts the database into the client's own perspective. This is important, for example, in respect of Purchasing Parity data or the results of End User Survey data where the world data is presented from the relative position of the Base Country. Where a client does not specify a Base Reference country, the database is generated with the Base Reference country being the same country as the client.

Market Research Contents

Please also see the Notes to the contents: Notes

Within each heading there are links with detailed descriptions and explanation of the contents; these can be opened when the link is clicked.

Chapters	Pages	Volumes	Diagrams, Maps & Illustrations	Spreadsheets & Database tables
59	2148	Online & DVD	c. 550	Excel Spreadsheets: 9654 Access tables: 9670

The Personal & Household Goods Maintenance Miscellaneous Revenues World Report + Database provides data on the net market for the Products and Services covered in each of 205 countries. The Products and Services covered (Personal & household goods maintenance Miscellaneous Lines) are classified by the Major Products and each Product / Service is then further defined and analysed by subsidiary Product. 32 Products/Markets are covered, 2148 pages, 9654 spreadsheets, 9670 database tables, 577 illustrations. Updated monthly. 12 month After-Sales Service.

NAICS / SIC coded reports and databases

This database is a Market database which is designed to be compatible with U.S. government databases.

For NAICS / SIC coded reports & databases, the report structures, datasets, field names, et al, are analogues of U.S. Department of Commerce and U.S. Census databases, and are designed to provide compatibility with U.S. Government databases, but in a worldwide context. The products are described under their NAICS or SIC coding. This coding system classifies products within Product Codes.

For a full explanation of the NAICS coding system see: http://www.census.gov/eos/www/naics/

These product / revenue lines codes are of course determined by the U.S. Government agencies.

However if users want additional data then this can be extracted from the various databases and surveys as part of the After-Sales Service.

Databases & Structures

Root Folder

Personal & Household Goods Maintenance Miscellaneous Revenues Report Database

This folder contains a number of general files, plus the various main Chapter Files.

Summary Documents

The Report contains 2 Summary documents for the Market Research which can be opened in a Browser or as a Word document and paginated. If required these files can then be saved as PDF files:-

- 1. MR_Executive_Summary_Brief.html will render into about 70 pages.
- 2. MR_Executive_Summary.html will render into about 950 pages.

Market Research

This folder contains the main Market Research files.

Corporate Research

Where the database is specified as having Corporate Intelligence, this folder contains the main Corporate Research files.

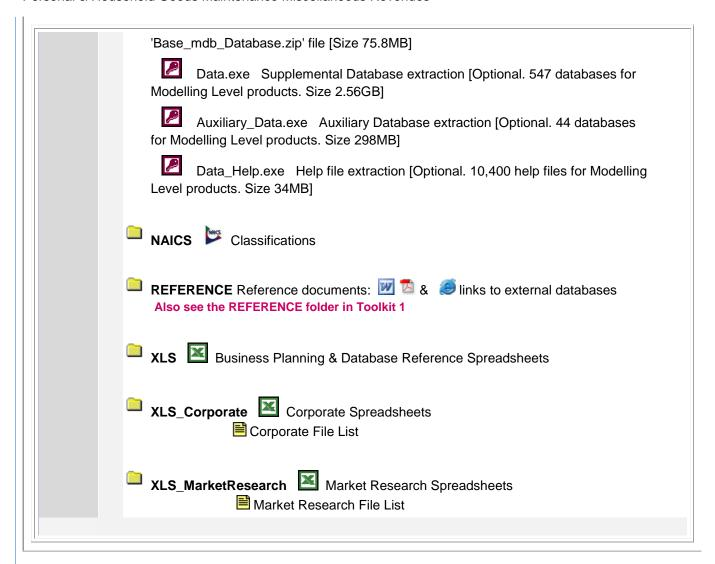
Research Data

This folder contains the Market Research files which are specific to this edition of the report.

BUSINESS PLANNING

This folder contains the Business Plan Documents & Boilerplates
Also see the Business Plan Images folder in Toolkit 1

- BASE_FOLDERS Significant folders include:-
 - CHAPTERS in HTM HTM files listing the Chapter contents
 - Cities HTM files listing Cities & Towns in the database
 - HELP Help documents Also see the HELP folder in Toolkit 1
 - MAPS
 - MDB Access databases
 - MarketResearch.mdb
 - MarketResearch.mdb Table List
 - World.mdb
 - World.mdb Table List
 - World_Product_Sectors.mdb
 - World_Product_Sectors.mdb Table List
 - Corporate.mdb
 - Corporate.mdb Table List
 - Base.mdb General & Database Reference tables in



Documents & Manuals

There are additional resources to be found in Toolkit 1 which can be used to assist the interpretation and manipulation of the database. These are:-

- 1. Data Manuals on the Report Contents
- Documents & Templates on the Report Contents
 Help files on the Report Contents
- 4. Manuals & Templates on the Report Contents

For a detailed Table of Contents for each chapter, database or spreadsheet: **click** on the Blue **headings shown below. This will open a page in your browser which fully specifies the contents of that heading.**

Product Launch

Spreadsheets

Financial Competitive Critical Parameters

Market Decision Makers

Market Segmentation

Marketing Costs

Performance

Chapters

- 1 OVERSEAS DEVELOPMENT
- 2 ADMINISTRATION
- 3 ADVERTISING
- 4 BUYERS COMMERCIAL OPERATIONS
- 5 BUYERS COMPETITORS
- 6 BUYERS MAJOR CITY
- 7 BUYERS PRODUCTS
- 8 BUYERS TRADE CELL
- 9 COMPETITIVE INDUSTRY ANALYSIS
- 10 COMPETITOR ANALYSIS
- 11 COUNTRY FOCUS
- 12 DISTRIBUTION
- 13 FINANCIAL BUSINESS DECISION SCENARIOS
- 14 FINANCIAL CAPITAL COSTS FINANCIAL SCENARIOS
- 15 FINANCIAL CASHFLOW OPTION SCENARIOS
- 16 FINANCIAL COST STRUCTURE SCENARIOS
- 17 FINANCIAL HISTORIC INDUSTRY BALANCE SHEET
- 18 FINANCIAL HISTORIC MARKETING COSTS & MARGINS
- 19 FINANCIAL INVESTMENT + COST REDUCTION SCENARIOS
- 20 FINANCIAL MARKET CLIMATE SCENARIOS
- 21 FINANCIAL MARKETING COSTS
- 22 FINANCIAL MARKETING EXPENDITURE SCENARIOS
- 23 FINANCIAL MARKETING MARGINS
- 24 FINANCIAL STRATEGIC OPTIONS SCENARIOS
- 25 FINANCIAL SURVIVAL SCENARIOS
- 26 FINANCIAL TACTICAL OPTIONS SCENARIOS
- 27 GEOGRAPHIC DATA
- 28 INDUSTRY NORMS
- 29 MAJOR CITY MARKET ANALYSIS
- 30 MARKET CAPITAL ACCESS SCENARIOS
- 31 MARKET CASHFLOW SCENARIOS

- 32 MARKET ECONOMIC CLIMATE SCENARIOS
- 33 MARKET INVESTMENT + COSTS SCENARIOS
- 34 MARKET MARKETING EXPENDITURE SCENARIOS
- 35 MARKET RISK SCENARIOS
- 36 MARKET STRATEGIC OPTION SCENARIOS
- 37 MARKET SURVIVAL OPTION SCENARIOS
- 38 MARKET TACTICAL OPTION SCENARIOS
- 39 MARKETING EXPENDITURE -v- MARKET SHARE
- 40 MARKETING STRATEGY DEVELOPMENT
- 41 MARKETS
- 42 OPERATIONAL ANALYSIS
- 43 PERSONNEL MANAGEMENT
- 44 PHYSICAL DISTRIBUTION + CUSTOMER HANDLING
- 45 PRICING
- 46 PROCESS + ORDER HANDLING
- 47 PRODUCT ANALYSIS
- 48 PRODUCT DEVELOPMENT
- 49 PRODUCT MARKETING FACTORS
- 50 PRODUCT MIX
- 51 PRODUCT SUMMARY
- 52 PROFIT RISK SCENARIOS
- 53 PROMOTIONAL MIX
- 54 SALESFORCE DECISIONS
- 55 SALES PROMOTION
- 56 SURVEYS
- 57 TARGETS PRODUCT + MARKET
- 58 TECHNOLOGY
- 59 TRADE CELL ANALYSIS

Countries	Market	Market Forecast	Financial Forecast	Financial Margins	Historic Financial	Historic Costs	Industry Norms
Albania	Market	Forecast	Forecast	Forecast	Historic	Historic	Norms
Algeria	Market	Forecast	Forecast	Forecast	Historic	Historic	Norms
Angola	Market	Forecast	Forecast	Forecast	Historic	Historic	Norms
Argentina	Market	Forecast	Forecast	Forecast	Historic	Historic	Norms
Armenia	Market Market	Forecast Forecast	Forecast Forecast	Forecast Forecast	Historic Historic	Historic Historic	Norms Norms
Aruba Australia	Market	Forecast	Forecast	Forecast	Historic	Historic	Norms
Austria	Market	Forecast	Forecast	Forecast	Historic	Historic	Norms
Azerbaijan	Market	Forecast	Forecast	Forecast	Historic	Historic	Norms
Bahamas	Market	Forecast	Forecast	Forecast	Historic	Historic	Norms
Bahrain	Market	Forecast	Forecast	Forecast	Historic	Historic	Norms
Bangladesh	Market	Forecast	Forecast	Forecast	Historic	Historic	Norms
Barbados	Market	Forecast	Forecast	Forecast	Historic	Historic	Norms
Belarus	Market	Forecast	Forecast	Forecast	Historic	Historic	Norms
Belgium Belize	Market Market	Forecast Forecast	Forecast Forecast	Forecast Forecast	Historic Historic	Historic Historic	Norms Norms
Bermuda	Market	Forecast	Forecast	Forecast	Historic	Historic	Norms
Bhutan	Market	Forecast	Forecast	Forecast	Historic	Historic	Norms
Bolivia	Market	Forecast	Forecast	Forecast	Historic	Historic	Norms
Bosnia & Herzegovina	Market	Forecast	Forecast	Forecast	Historic	Historic	Norms
Botswana	Market	Forecast	Forecast	Forecast	Historic	Historic	Norms
Brazil	Market	Forecast	Forecast	Forecast	Historic	Historic	Norms
Brunei	Market	Forecast	Forecast	Forecast	Historic	Historic	Norms
Bulgaria Cambodia	Market Market	Forecast Forecast	Forecast Forecast	Forecast Forecast	Historic Historic	Historic Historic	Norms Norms
Cameroon	Market	Forecast	Forecast	Forecast	Historic	Historic	Norms
Canada	Market	Forecast	Forecast	Forecast	Historic	Historic	Norms
Chad	Market	Forecast	Forecast	Forecast	Historic	Historic	Norms
Chile	Market	Forecast	Forecast	Forecast	Historic	Historic	Norms
China	Market	Forecast	Forecast	Forecast	Historic	Historic	Norms
Colombia	Market	Forecast	Forecast	Forecast	Historic	Historic	Norms
Costa Rica	Market	Forecast	Forecast	Forecast	Historic	Historic	Norms
Cote d'Ivoire Croatia	Market Market	Forecast Forecast	Forecast Forecast	Forecast Forecast	Historic Historic	Historic Historic	Norms Norms
Cuba	Market	Forecast	Forecast	Forecast	Historic	Historic	Norms
Cyprus	Market	Forecast	Forecast	Forecast	Historic	Historic	Norms
Czech Republic	Market	Forecast	Forecast	Forecast	Historic	Historic	Norms
Denmark	Market	Forecast	Forecast	Forecast	Historic	Historic	Norms
Dominica	Market	Forecast	Forecast	Forecast	Historic	Historic	Norms
Dominican Republic	Market	Forecast	Forecast	Forecast	Historic	Historic	Norms
Ecuador	Market Market	Forecast Forecast	Forecast Forecast	Forecast Forecast	Historic Historic	Historic Historic	Norms Norms
Egypt El Salvador	Market	Forecast	Forecast	Forecast	Historic	Historic	Norms
Estonia	Market	Forecast	Forecast	Forecast	Historic	Historic	Norms
Ethiopia	Market	Forecast	Forecast	Forecast	Historic	Historic	Norms
Finland	Market	Forecast	Forecast	Forecast	Historic	Historic	Norms
France	Market	Forecast	Forecast	Forecast	Historic	Historic	Norms
French Guiana	Market	Forecast	Forecast	Forecast	Historic	Historic	Norms
Gabon Gambia	Market Market	Forecast Forecast	Forecast Forecast	Forecast Forecast	Historic Historic	Historic Historic	Norms Norms
Georgia	Market	Forecast	Forecast	Forecast	Historic	Historic	Norms
Germany	Market	Forecast	Forecast	Forecast	Historic	Historic	Norms
Ghana	Market	Forecast	Forecast	Forecast	Historic	Historic	Norms
Greece	Market	Forecast	Forecast	Forecast	Historic	Historic	Norms
Guadeloupe	Market	Forecast	Forecast	Forecast	Historic	Historic	Norms
Guatemala	Market	Forecast	Forecast	Forecast	Historic	Historic	Norms
Guinea	Market	Forecast	Forecast	Forecast	Historic	Historic	Norms
Guinea-Bissau	Market Market	Forecast	Forecast	Forecast	Historic	Historic	Norms
Guyana Haiti	Market Market	Forecast Forecast	Forecast Forecast	Forecast Forecast	Historic Historic	Historic Historic	Norms Norms
Honduras	Market	Forecast	Forecast	Forecast	Historic	Historic	Norms
Hong Kong	Market	Forecast	Forecast	Forecast	Historic	Historic	Norms
Hungary	Market	Forecast	Forecast	Forecast	Historic	Historic	Norms
Iceland	Market	Forecast	Forecast	Forecast	Historic	Historic	Norms
India	Market	Forecast	Forecast	Forecast	Historic	Historic	Norms
Indonesia	Market	Forecast	Forecast	Forecast	Historic	Historic	Norms
Iran	Market	Forecast	Forecast	Forecast	Historic	Historic	Norms

Incident	Iraq	Market	Forecast	Forecast	Forecast	Historic	Historic	Norms
Israel Market Forecast Forecast Forecast Historic Morrar	Iraq							
Isaly								
Jaminica Japan Market Forecast Forecast Forecast Historic Historic Norma Market Forecast Forecast Forecast Historic Historic Norma Kazakhstan Market Forecast Forecast Forecast Historic Historic Norma Kazakhstan Market Forecast Forecast Forecast Historic Historic Norma Kenya Market Forecast Forecast Forecast Historic Historic Norma Kenya Market Forecast Forecast Forecast Historic Historic Norma Kyrysystan Market Forecast Forecast Forecast Historic Historic Norma Kyrysystan Market Forecast Forecast Forecast Historic Historic Norma Kyrysystan Market Forecast Horocast Historic Historic Norma Historic Historic Norma Market Forecast Historic Historic Norma Historic Historic Norma Norma Market Forecast Historic Historic Norma Latvia Market Forecast Forecast Forecast Historic Historic Norma Market Forecast Forecast Historic Historic Norma Market Forecast Forecast Historic Historic Norma Macdedonia Market Forecast Forecast Forecast Historic Historic Norma Macdedonia Market Forecast Forecast Forecast Historic Historic Norma Macdedonia Market Forecast Forecast Forecast Historic Historic Norma Market Forecast Forecast Forecast Historic Historic Norma Macdedonia Market								
Japan Market Forecast Forecast Forecast Historic Historic Norms Kazakhstan Market Forecast Forecast Historic Historic Norms Kazakhstan Market Forecast Forecast Forecast Historic Historic Norms Kazakhstan Market Forecast Forecast Forecast Historic Historic Norms Kreyay Market Forecast Forecast Forecast Historic Historic Norms Kreyay Market Forecast Forecast Forecast Historic Historic Norms Market Forecast Forecast Historic Historic Norms Market Forecast Forecast Forecast Historic Historic Norms Macedonia Market Forecast Forecast Forecast Historic Historic Norms Malayai Market Forecast For	1							
Jordan Market Forecast Forecast Forecast Forecast Historic Historic Norms Kenya Market Forecast Forecast Forecast Historic Historic Norms Kenya Market Market Forecast Forecast Forecast Historic Historic Norms Kyryyzstan Market Forecast Forecast Forecast Historic Historic Norms Kyryyzstan Market Forecast Forecast Forecast Historic Historic Norms Market Forecast Historic Historic Norms Historic Norms Historic Historic Norms Historic Norms Historic Historic Historic Norms Historic Historic Norms Historic Historic Norms Historic Norms Historic Historic Norms Historic Norms Historic Historic Norms Historic Norms Historic Norms Historic Historic Norms Historic Historic Norms Historic Historic Norms Market Forecast Forecast Forecast Historic Historic Norms Macedonia Market Forecast Forecast Forecast Historic Historic Norms Macadagascar Market Forecast Forecast Forecast Historic Historic Norms Madagascar Market Forecast Forecast Historic Norms Madagascar Market Forecas								
Kazakhslan Market Forecast Forecast Historic Historic Norma Market Forecast Forecast Forecast Forecast Historic Historic Norma Market Forecast Forecast Forecast Forecast Historic Historic Norma Market Forecast Forecast Historic Historic Norma Market Forecast Forecast Forecast Historic Historic Norma Market Forecast Forecast Forecast Historic Historic Norma Market Forecast Forecast Forecast Historic Histori								
Kenyal Kuwalt Market Forecast Forecast Forecast Historic Historic Norms Kyrgyzskan Market Forecast Forecast Forecast Historic Historic Norms Historic Norms Historic Norms Historic Norms Historic Norms Historic Norms Market Forecast Latvia Market Forecast Forecast Forecast Historic Historic Norms Latvia Latvia Market Forecast Latvia Latvia Market Forecast Latvia Market Forecast Lebanon Market Forecast Forecast Forecast Historic Historic Norms Market Forecast Forecast Forecast Historic Historic Norms Macadonia Market Forecast Horecast Forecast Historic Historic Norms Macadonia Market Forecast Forecast Forecast Historic Historic Norms Macadonia Market Forecast Forecast Forecast Historic Historic Historic Norms Macadonia Market Forecast Forecast Forecast Historic Historic Norms Malayvia Market Forecast Forecast Forecast Historic Historic Historic Norms Malayvia Market Forecast Forecast Forecast Historic Historic Norms Malayvia Market Forecast Forecast Forecast Historic Historic Norms Market Market Forecast Historic Historic Norms Market Market Forecast Historic Historic Norms Market Market Forecast Historic Historic Norms Market Fore								
Kuwatit Kyrguzstan Market Forecast Forecast Forecast Historic Historic Norms Laos Market Forecast Forecast Forecast Historic Historic Norms Liberia Market Forecast Forecast Forecast Historic Historic Norms Market Forecast Forecast Forecast Historic Historic Norms Market Forecast Forecast Historic Historic Norms Market Forecast Forecast Forecast Historic Historic Norms Macadonia Market Forecast Forecast Forecast Historic Historic Norms Macadonia Market Forecast Forecast Forecast Historic Historic Norms Macadossacar Market Forecast Forecast Forecast Historic Historic Norms Madagascar Market Forecast Forecast Forecast Historic Historic Norms Malaysia Market Forecast Forecast Forecast Historic Historic Norms Malaysia Market Forecast Forecast Forecast Historic Historic Norms Maximity Market Forecast Forecast Forecast Historic Historic Norms Moraco Market Forecast Forecast Forecast Historic Historic Norms Moraco Market Fore								
Expression Market Forecast Forecast Forecast Historic Norms Laboa Market Forecast Forecast Forecast Historic Morns Labrain Market Forecast Forecast Forecast Historic Morns Lebanon Market Forecast Forecast Forecast Historic Morns Lebanon Market Forecast Forecast Forecast Historic Morns Lebanon Market Forecast Forecast Forecast Historic Morns Libyria Market Forecast Forecast Forecast Historic Morns Macedonia Market Forecast Forecast Forecast Historic Morns Macedonia Market Forecast Forecast Forecast Historic Morns Macedonia Market Forecast Forecast Forecast Historic Morns Malaysia Market Forecast Forecast Forecast Historic Morns Malaysia Market Forecast Forecast Forecast Historic Morns Marinique Market Forecast Forecast Forecast Historic Morns Mornaco Market Forecast Forecas								
Lao's Market Forecast Forecast Forecast Historic Historic Norms Market Market Forecast Forecast Forecast Historic Historic Norms Macedonia Market Forecast Forecast Forecast Historic Historic Norms Macedonia Market Forecast Forecast Forecast Historic Historic Norms Madagascar Market Forecast Forecast Forecast Historic Historic Norms Malaysia Market Forecast Forecast Forecast Historic Historic Norms Malaysia Market Forecast Forecast Forecast Historic Historic Norms Martinique Market Forecast Forecast Forecast Historic Historic Norms Martinique Market Forecast Forecast Forecast Historic Historic Norms Martinique Market Forecast Forecast Forecast Historic Historic Norms Moraco Market Forecast Forecast Forecast Historic Historic Norms Norms Moraco Market Forecast Forecast Forecast								
Lebanon Marlet Forecast Forecast Forecast Historic Historic Norms Lesotho Marlet Forecast Forecast Forecast Historic Historic Norms Lesotho Marlet Forecast Forecast Forecast Historic Historic Norms Libya Marlet Forecast Forecast Forecast Historic Norms Libya Marlet Forecast Forecast Historic Norms Libya Marlet Forecast Forecast Forecast Historic Norms Libya Marlet Forecast Forecast Historic Norms Marlet Forecast Forecast Forecast Historic Norms Macedonia Marlet Forecast Forecast Forecast Historic Norms Macedonia Marlet Forecast Forecast Forecast Historic Historic Norms Macedonia Marlet Forecast Forecast Forecast Historic Historic Norms Malaywi Marlet Forecast Forecast Forecast Historic Historic Norms Mallaywi Marlet Forecast Forecast Forecast Historic Historic Norms Mallay Marlet Forecast Forecast Forecast Historic Historic Norms Mallay Marlet Forecast Forecast Forecast Historic Historic Norms Mallay Marlet Forecast Forecast Forecast Historic Historic Norms Marlinique Marlet Forecast Forecast Forecast Historic Historic Norms Marlinique Marlet Forecast Forecast Forecast Historic Historic Norms Marlinius Marlet Forecast Forecast Forecast Historic Historic Norms Morioco Marlet Forecast Forecast Forecast Historic Norms Morioco Marlet Forecast Forecast Forecast Historic Historic Norms Normal Marlet Forecast Forecast Forecast Historic Historic Norms Normal Marlet Forecast Forecast Forecast Historic His	1							
Lebanon Market Forecast Forecast Forecast Historic Historic Norms Liberia Market Forecast Forecast Forecast Historic Mistoric Norms Liberia Market Forecast Forecast Forecast Historic Mistoric Norms Libya Market Forecast Forecast Forecast Historic Mistoric Norms Lithuania Market Forecast Forecast Forecast Historic Mistoric Norms Lithuania Market Forecast Forecast Forecast Historic Mistoric Norms Macadonia Market Forecast Forecast Forecast Historic Mistoric Norms Macadonia Market Forecast Forecast Forecast Historic Mistoric Norms Macadagascar Market Forecast Forecast Forecast Historic Historic Norms Madagascar Market Forecast Forecast Forecast Historic Historic Norms Malaysia Market Forecast Forecast Forecast Historic Historic Norms Malaysia Market Forecast Forecast Forecast Historic Norms Malaysia Market Forecast Forecast Forecast Historic Norms Martinique Market Forecast Forecast Forecast Historic Norms Morioco Market Forecast Forecast Forecast Historic Historic Norms Morioco Ma								
Lesotho Liberia Market Forecast Forecast Forecast Forecast Forecast Historic Norms Libya Market Forecast Forecast Forecast Forecast Forecast Historic Historic Norms Libya Market Forecast Forecast Forecast Forecast Historic Historic Norms Libuania Libuania Market Forecast Forecast Forecast Forecast Forecast Historic Historic Norms Maccedonia Market Forecast Forecast Forecast Forecast Forecast Forecast Historic Historic Norms Macagascer Market Forecast Forecast Forecast Forecast Forecast Historic Historic Norms Malaywi Market Forecast Forecast Forecast Forecast Forecast Forecast Historic Historic Norms Malaysia Market Forecast Forecast Forecast Forecast Forecast Historic Historic Norms Malaysia Market Forecast Forecast Forecast Forecast Forecast Historic Historic Norms Malayia Market Forecast Forecast Forecast Forecast Forecast Historic Historic Norms Maritinique Market Forecast Forecast Forecast Forecast Historic Historic Norms Maritinis Market Forecast Forecast Forecast Forecast Historic Historic Norms Maritinius Market Forecast Forecast Forecast Forecast Historic Historic Norms Monitinis Monaco Market Forecast Forecast Forecast Historic Historic Norms Monaco Market Forecast Forecast Forecast Historic Historic Norms Monaco Market Forecast Forecast Forecast Forecast Historic Historic Norms Monaco Market Forecast Forecast Forecast Historic Historic Norms Nopal Market Forecast Forecast Forecast Forecast Historic Historic Norms Nopal Market Forecast Forecast Forecast Historic Historic Norms Nopal Market Fore								
Libería Market Forecast Forecast Forecast Historic Historic Norms Liberhenstein Market Forecast Forecast Forecast Forecast Historic Historic Norms Liberhenstein Market Forecast Forecast Forecast Forecast Historic Historic Norms Luxembourg Market Forecast Forecast Forecast Forecast Historic Historic Norms Madagascar Market Forecast Forecast Forecast Forecast Historic Historic Norms Madagascar Market Forecast Forecast Forecast Forecast Historic Historic Norms Madagascar Market Forecast Forecast Forecast Forecast Historic Historic Norms Madagascar Market Forecast Forecast Forecast Historic Historic Norms Madaysia Market Forecast Forecast Forecast Historic Historic Norms Malaysia Market Forecast Forecast Forecast Historic Historic Norms Malaysia Market Forecast Forecast Forecast Historic Historic Norms Malaysia Market Forecast Forecast Forecast Historic Historic Norms Martinique Market Forecast Forecast Forecast Historic Historic Norms Martinique Market Forecast Forecast Forecast Historic Historic Norms Mortificue Market Forecast Forecast Forecast Historic Historic Norms Normal Marke		Market	Forecast	Forecast	Forecast	Historic		Norms
Libya Market Forecast Forecast Forecast Historic Historic Norms Lithuania Market Forecast Forecast Forecast Historic Historic Norms Macedonia Market Forecast Forecast Forecast Historic Historic Norms Madagascar Market Forecast Forecast Forecast Historic Historic Norms Malaysia Market Forecast Forecast Forecast Forecast Historic Historic Norms Malaysia Market Forecast Forecast Forecast Historic Historic Norms Malaysia Market Forecast Forecast Forecast Historic Historic Norms Malaysia Market Forecast Forecast Forecast Historic Historic Norms Martinique Market Forecast Forecast Forecast Historic Historic Norms Mexico Market Forecast Forecast Forecast Historic Historic Norms Monaco Market Forecast Forecast Forecast Historic Historic Norms Morambique Market Forecast Forecast Forecast Historic Historic Norms Morambique Market Forecast Forecast Forecast Historic Historic Norms Narmbia Market Forecast Forecast Forecast Historic Historic Norms Netherlands Antilles Market Forecast Forecast Forecast Historic Historic Norms Netherlands Antilles Market Forecast Forecast Forecast Historic Historic Norms Netherlands Antilles Market Forecast Forecast Forecast Historic Historic Norms New Zealand Market Forecast Forecast Forecast Historic Historic Norms New Zealand Market Forecast Forecast Forecast Historic Historic Norms New Zealand Market Forecast Forecast Forecast His		Market	Forecast	Forecast	Forecast	Historic		Norms
Liechtenstein Market Forecast Forecast Forecast Historic Historic Norms Luxembourg Market Forecast Forecast Forecast Historic Historic Norms Macedonia Market Forecast Forecast Forecast Historic Historic Norms Macedonia Market Forecast Forecast Forecast Historic Historic Norms Madagascar Market Forecast Forecast Forecast Historic Historic Norms Madagascar Market Forecast Forecast Forecast Historic Historic Norms Madaysia Market Forecast Forecast Forecast Historic Historic Norms Malaysia Market Forecast Forecast Forecast Historic Historic Norms Malaysia Market Forecast Forecast Forecast Historic Historic Norms Malaysia Market Forecast Forecast Forecast Historic Historic Norms Martinique Market Forecast Forecast Forecast Historic Historic Norms Martinique Market Forecast Forecast Forecast Historic Historic Norms Martinique Market Forecast Forecast Forecast Historic Historic Norms Marvitius Market Forecast Forecast Forecast Historic Historic Norms Marvitius Market Forecast Forecast Forecast Historic Historic Norms Monaco Market Forecast Forecast Forecast Historic Historic Norms Morecoc Market Forecast Forecast Forecast Historic Historic Norms Morecoc Market Forecast Forecast Forecast Historic Historic Norms Negal Market Forecast Forecast Forecast Historic Historic Norms Netherlands Antilles Market Forecast Forecast Forecast Historic Historic Norms Netherlands Market Forecast Forecast Forecast Historic Historic Norms Netward Antilles Market Forecast Forecast Forecast Historic Historic Norms New Caledonia Market Forecast Forecast Forecast Historic Historic Norms New Caledonia Market Forecast Forecast Forecast Historic Historic Norms New Caledonia Market Forecast Forecast Forecast Historic Historic Norms New Caledonia Market Forecast Forecast Forecast Historic Hi		Market	Forecast	Forecast	Forecast	Historic	Historic	Norms
Luxembourg Market Forecast Forecast Forecast Historic Historic Norms Macedonia Market Forecast Forecast Forecast Historic Historic Norms Madagascar Market Forecast Forecast Forecast Historic Historic Norms Malaysia Market Forecast Forecast Forecast Historic Historic Norms Martinique Market Forecast Forecast Forecast Historic Historic Norms Martinique Market Forecast Forecast Forecast Historic Historic Norms Martinitus Market Forecast Forecast Forecast Historic Historic Norms Molidova Market Forecast Forecast Forecast Historic Historic Norms Molidova Market Forecast Forecast Forecast Historic Historic Norms Monaco Market Forecast Forecast Forecast Historic Historic Norms Morocco Market Forecast Forecast Forecast Historic Historic Norms Morocco Market Forecast Forecast Forecast Historic Historic Norms Morambique Market Forecast Forecast Forecast Historic Historic Norms Mozambique Market Forecast Forecast Forecast Historic Historic Norms Nepal Market Forecast Forecast Forecast Historic Historic Norms Netherlands Antilles Market Forecast Forecast Forecast Historic Historic Norms Netherlands Market Forecast Forecast Forecast Historic Historic Norms Netherlands Market Forecast Forecast Forecast Historic Historic Norms Netherlands Market Forecast Forecast Forecast Historic Historic Norms New Caledonia Market Forecast Forecast Forecast Historic Historic Norms New Caledonia Market Forecast Forecast Forecast Historic Historic Norms New Caledonia Market Forecast Forecast Forecast Historic Historic Norms New Caledonia Market Forecast Forecast Forecast Historic Historic Norms New Caledonia Market Forecast Forecast Forecast Historic Historic Norms New Caledonia Market Forecast Forecast Forecast Historic Historic Norms New Caledonia Market Forecast Forecast Forec		Market	Forecast	Forecast	Forecast	Historic	Historic	Norms
Luxembourg Market Forecast Forecast Forecast Historic Historic Norms Macedonia Market Forecast Forecast Forecast Historic Historic Norms Madagascar Market Forecast Forecast Forecast Historic Historic Norms Madagascar Market Forecast Forecast Forecast Historic Historic Norms Malaysia Market Forecast Forecast Forecast Historic Historic Norms Malaysia Market Forecast Forecast Forecast Historic Historic Norms Malaysia Market Forecast Forecast Forecast Historic Historic Norms Maritingue Market Forecast Forecast Forecast Historic Historic Norms Monaco Market Forecast Forecast Forecast Historic Historic Norms Monaco Market Forecast Forecast Forecast Historic Historic Norms Monaco Market Forecast Forecast Forecast Historic Historic Norms Morocco Market Forecast Forecast Forecast Historic Historic Norms Morocco Market Forecast Forecast Forecast Historic Historic Norms Morocco Market Forecast Forecast Forecast Historic Historic Norms Morambique Market Forecast Forecast Forecast Historic Historic Norms Normalia Market Forecast Forecast Forecast Historic Historic Norms Netherlands Antilles Market Forecast Forecast Forecast Historic Historic Norms Netherlands Market Forecast Forecast Forecast Historic Historic Norms New Caledonia Market Forecast Forecast Forecast Historic Historic Norms New Caledonia Market Forecast Forecast Forecast Historic Historic Norms New Caledonia Market Forecast Forecast Forecast Historic Historic Norms New Caledonia Market Forecast Forecast Forecast His	Lithuania	Market	Forecast	Forecast	Forecast	Historic	Historic	Norms
Macedonia Market Forecast Forecast Forecast Historic Historic Norms Madagascar Market Forecast Forecast Forecast Historic Historic Norms Malawi Market Forecast Forecast Forecast Historic Historic Norms Malaysia Market Forecast Forecast Forecast Historic Historic Norms Malaysia Market Forecast Forecast Forecast Historic Historic Norms Martinique Market Forecast Forecast Forecast Historic Historic Norms Mexico Market Forecast Forecast Forecast Historic Historic Norms Molodova Market Forecast Forecast Forecast Historic Historic Norms Monaco Market Forecast Forecast Forecast Historic Historic Norms Monaco Market Forecast Forecast Forecast Historic Historic Norms Monaco Market Forecast Forecast Forecast Historic Historic Norms Mozambique Market Forecast Forecast Forecast Historic Historic Norms Normaliulus Market Forecast Forecast Forecast Historic Historic Norms Namibia Market Forecast Forecast Forecast Historic Historic Norms Neppal Market Forecast Forecast Forecast Historic Historic Norms Netherlands Market Forecast Forecast Forecast Historic Historic Norms Netherlands Market Forecast Forecast Forecast Historic Historic Norms Netherlands Antilles Market Forecast Forecast Forecast Historic Historic Norms Netherlands Antilles Market Forecast Forecast Forecast Historic Historic Norms New Caledonia Market Forecast Forecast Forecast Historic Historic Norms New Caledonia Market Forecast Forecast Forecast Historic Historic Norms New Caledonia Market Forecast Forecast Forecast Historic Historic Norms New Caledonia Market Forecast Forecast Forecast Historic Historic Norms New Caledonia Market Forecast Forecast Forecast Historic Historic Norms New Caledonia Market Forecast Forecast Forecast Historic Historic Norms Pakistan Market Forecast Forecast Forecast Historic Historic Norms Normal Market Forecast Forecast Forecast		Market	Forecast	Forecast	Forecast	Historic	Historic	Norms
Malawi Market Forecast Forecast Forecast Historic Mistoric Norms Malaysia Market Forecast Forecast Forecast Historic Mistoric Norms Martinique Market Forecast Forecast Forecast Historic Historic Norms Mexico Market Forecast Forecast Forecast Historic Historic Norms Molodova Market Forecast Forecast Forecast Historic Historic Norms Monaco Market Forecast Forecast Forecast Historic Historic Norms Monaco Market Forecast Forecast Forecast Historic Historic Norms Monaco Market Forecast Forecast Forecast Historic Historic Norms Morambique Market Forecast Forecast Forecast Historic Historic Norms Mozambique Market Forecast Forecast Forecast Historic Historic Norms Namibia Market Forecast Forecast Forecast Historic Historic Norms Namibia Market Forecast Forecast Forecast Historic Historic Norms Netherlands Antilles Market Forecast Forecast Forecast Historic Historic Norms Netherlands Antilles Market Forecast Forecast Forecast Historic Historic Norms New Caledonia Market Forecast Forecast Forecast Historic Historic Norms New Caledonia Market Forecast Forecast Forecast Historic Historic Norms New Caledonia Market Forecast Forecast Forecast Historic Historic Norms New Caledonia Market Forecast Forecast Forecast Historic Historic Norms New Caledonia Market Forecast Forecast Forecast Historic Historic Norms New Caledonia Market Forecast Forecast Forecast Historic Historic Norms New Caledonia Market Forecast Forecast Forecast Historic Historic Norms Pakistan Market Forecast Forecast Forecast Historic Historic Norms Pakistan Market Forecast Forecast Forecast Historic Historic Norms Pakistan Market Forecast Forecast F		Market	Forecast	Forecast	Forecast	Historic	Historic	Norms
Malaysia Market Forecast Forecast Forecast Historic Historic Norms Malaysia Market Forecast Forecast Forecast Historic Historic Norms Malata Market Forecast Forecast Forecast Historic Historic Norms Martinique Market Forecast Forecast Forecast Historic Historic Norms Mauritius Market Forecast Forecast Forecast Historic Historic Norms Mauritius Market Forecast Forecast Forecast Historic Historic Norms Mexico Market Forecast Forecast Forecast Historic Historic Norms Molodova Market Forecast Forecast Forecast Historic Historic Norms Monaco Market Forecast Forecast Forecast Historic Historic Norms Moczambique Market Forecast Forecast Forecast Historic Historic Norms Moczambique Market Forecast Forecast Forecast Historic Historic Norms Namibia Market Forecast Forecast Forecast Historic Historic Norms Namibia Market Forecast Forecast Forecast Historic Historic Norms Netherlands Antilles Market Forecast Forecast Forecast Historic Historic Norms Netherlands Market Forecast Forecast Forecast Historic Historic Norms New Caledonia Market Forecast Forecast Forecast Historic Historic Norms New Zealand Market Forecast Forecast Forecast Historic Historic Norms New Zealand Market Forecast Forecast Forecast Historic Historic Norms New Zealand Market Forecast Forecast Forecast Historic Historic Norms New Zealand Market Forecast Forecast Forecast Historic Historic Norms New Zealand Market Forecast Forecast Forecast Historic Historic Norms New Zealand Market Forecast Forecast Forecast Historic Historic Norms New Zealand Market Forecast Forecast Forecast Historic Historic Norms Panama	Madagascar	Market	Forecast	Forecast	Forecast	Historic	Historic	Norms
Martinique Market Forecast Forecast Forecast Historic Historic Norms Martinique Market Forecast Forecast Forecast Historic Historic Norms Mexico Market Forecast Forecast Forecast Historic Historic Norms Mexico Market Forecast Forecast Forecast Historic Historic Norms Monaco Market Forecast Forecast Forecast Historic Historic Norms Morocco Market Forecast Forecast Forecast Historic Historic Norms Mozambique Market Forecast Forecast Forecast Historic Historic Norms Mozambique Market Forecast Forecast Forecast Historic Historic Norms Nepal Market Forecast Forecast Forecast Historic Historic Norms Nepal Market Forecast Forecast Forecast Historic Historic Norms Netherlands Market Forecast Forecast Forecast Historic Historic Norms Netherlands Market Forecast Forecast Forecast Historic Historic Norms New Caledonia Market Forecast Forecast Forecast Historic Historic Norms New Caledonia Market Forecast Forecast Forecast Historic Historic Norms New Caledonia Market Forecast Forecast Forecast Historic Historic Norms Nicaragua Market Forecast Forecast Forecast Historic Historic Norms Nicaragua Market Forecast Forecast Forecast Historic Historic Norms Nicaragua Market Forecast Forecast Forecast Historic Historic Norms Norway Market Forecast Forecast Forecast Historic Historic Norms Norway Market Forecast Forecast Forecast Historic Historic Norms Norway Market Forecast Forecast Forecast Historic Historic Norms Pakistan Market Forecast Forecast Forecast Historic Historic Norms Panama Market Forecast Forecast Forecas		Market	Forecast	Forecast	Forecast	Historic	Historic	Norms
Martinique Market Forecast Forecast Forecast Historic Historic Norms Martinique Market Forecast Forecast Forecast Historic Historic Norms Mexico Market Forecast Forecast Forecast Historic Historic Norms Mexico Market Forecast Forecast Forecast Historic Historic Norms Monaco Market Forecast Forecast Forecast Historic Historic Norms Morocco Market Forecast Forecast Forecast Historic Historic Norms Mozambique Market Forecast Forecast Forecast Historic Historic Norms Mozambique Market Forecast Forecast Forecast Historic Historic Norms Nepal Market Forecast Forecast Forecast Historic Historic Norms Nepal Market Forecast Forecast Forecast Historic Historic Norms Netherlands Market Forecast Forecast Forecast Historic Historic Norms Netherlands Market Forecast Forecast Forecast Historic Historic Norms New Caledonia Market Forecast Forecast Forecast Historic Historic Norms New Caledonia Market Forecast Forecast Forecast Historic Historic Norms New Caledonia Market Forecast Forecast Forecast Historic Historic Norms Nicaragua Market Forecast Forecast Forecast Historic Historic Norms Nicaragua Market Forecast Forecast Forecast Historic Historic Norms Nicaragua Market Forecast Forecast Forecast Historic Historic Norms Norway Market Forecast Forecast Forecast Historic Historic Norms Norway Market Forecast Forecast Forecast Historic Historic Norms Norway Market Forecast Forecast Forecast Historic Historic Norms Pakistan Market Forecast Forecast Forecast Historic Historic Norms Panama Market Forecast Forecast Forecas	Malaysia	Market	Forecast	Forecast	Forecast	Historic	Historic	Norms
Market Forecast Forecast Forecast Historic Historic Norms Mexico Market Forecast Forecast Forecast Forecast Historic Historic Norms Monaco Market Forecast Forecast Forecast Historic Historic Norms Monaco Market Forecast Forecast Forecast Historic Historic Norms Monaco Market Forecast Forecast Forecast Historic Historic Norms Morocco Market Forecast Forecast Forecast Historic Historic Norms Normalia Market Forecast Forecast Forecast Historic Historic Norms Pakistan Market Forecast Forecast Forecast Historic Historic Norms Pagua New Guinea Market Forecast Forecast Forecast Historic Historic Norms Pagua New Guinea Market Forecast Forecast Forecast Historic Historic Norms Pagua New Guinea Market Forecast Forecast Forecast Historic Historic Norms Pagua New Guinea Market Forecast Forecast Forecast Historic Historic Norms Pagua New Guinea Market Forecast Forecast Forecast Historic Historic Norms Paguana M		Market	Forecast	Forecast	Forecast	Historic	Historic	Norms
Morkoo Market Forecast Forecast Forecast Historic Historic Norms Monaco Market Forecast Forecast Forecast Historic Historic Norms Mongolia Market Forecast Forecast Forecast Historic Historic Norms Mongolia Market Forecast Forecast Forecast Historic Historic Norms Mongolia Market Forecast Forecast Forecast Historic Norms Mozambique Market Forecast Forecast Forecast Historic Historic Norms Mozambique Market Forecast Forecast Forecast Historic Historic Norms Mozambique Market Forecast Forecast Forecast Historic Historic Norms Nepal Market Forecast Forecast Forecast Historic Historic Norms Nepal Market Forecast Forecast Forecast Historic Historic Norms Netherlands Market Forecast Forecast Forecast Historic Historic Norms Netherlands Antilles Market Forecast Forecast Forecast Historic Historic Norms New Zealand Market Forecast Forecast Forecast Historic Historic Norms New Zealand Market Forecast Forecast Forecast Historic Historic Norms New Zealand Market Forecast Forecast Forecast Historic Historic Norms Nicaragua Market Forecast Forecast Forecast Historic Historic Norms Nicaragua Market Forecast Forecast Forecast Historic Historic Norms Norway Market Forecast Forecast Forecast Historic Historic Norms Panama Market Forecast Forecast Forecast Historic	Martinique	Market	Forecast	Forecast	Forecast	Historic	Historic	Norms
Moldova Market Forecast Forecast Forecast Historic Historic Norms Monaco Market Forecast Forecast Forecast Historic Historic Norms Morocco Market Forecast Forecast Forecast Historic Historic Norms Morocco Market Forecast Forecast Forecast Historic Historic Norms Morocco Market Forecast Forecast Forecast Historic Historic Norms Mozambique Market Forecast Forecast Forecast Historic Historic Norms Namibia Market Forecast Forecast Forecast Historic Historic Norms Namibia Market Forecast Forecast Forecast Historic Historic Norms Netherlands Market Forecast Forecast Forecast Historic Historic Norms Netherlands Market Forecast Forecast Forecast Historic Historic Norms Netherlands Antilles Market Forecast Forecast Forecast Historic Historic Norms Netherlands Market Forecast Forecast Forecast Historic Historic Norms New Caledonia Market Forecast Forecast Forecast Historic Historic Norms New Zealand Market Forecast Forecast Forecast Historic Historic Norms New Zealand Market Forecast Forecast Forecast Historic Historic Norms Nicaragua Market Forecast Forecast Forecast Historic Historic Norms Nicaragua Market Forecast Forecast Forecast Historic Historic Norms Norway Market Forecast Forecast Forecast Historic Historic Norms Norway Market Forecast Forecast Forecast Historic Historic Norms Pakistan Market Forecast Forecast Forecast Historic Historic Norms Panama Market Forecast Forecast	Mauritius	Market	Forecast	Forecast	Forecast	Historic	Historic	Norms
Monaco Market Forecast Forecast Forecast Historic Historic Norms Monaco Market Forecast Forecast Forecast Forecast Historic Historic Norms Mozambique Market Forecast Forecast Forecast Forecast Historic Historic Norms Mozambique Market Forecast Forecast Forecast Forecast Historic Historic Norms Namibia Market Forecast Forecast Forecast Forecast Historic Historic Norms Nepal Market Forecast Forecast Forecast Forecast Historic Historic Norms Netherlands Market Forecast Forecast Forecast Forecast Historic Historic Norms Netherlands Market Forecast Forecast Forecast Historic Historic Norms New Zoaland Market Forecast Forecast Forecast Forecast Historic Historic Norms New Zoaland Market Forecast Forecast Forecast Forecast Historic Historic Norms Nicaragua Market Forecast Forecast Forecast Forecast Historic Historic Norms Nicaragua Market Forecast Forecast Forecast Forecast Historic Historic Norms Norway Market Forecast Forecast Forecast Forecast Historic Historic Norms Norway Market Forecast Forecast Forecast Historic Historic Norms Norway Market Forecast Forecast Forecast Historic Historic Norms Pakistan Market Forecast Forecast Forecast Forecast Historic Historic Norms Papua New Guinea Market Forecast Forecast Forecast Forecast Historic Historic Norms Papua New Guinea Market Forecast Forecast Forecast Historic Historic Norms Paraguay Market Forecast Forecast Forecast Historic Historic Norms Paraguay Market Forecast Forecast Forecast Historic Historic Norms Paraguay Market Forecast Forecast Forecast Forecast Historic Historic Norms Historic Market Forecast Forecast Forecast Forecast Historic Historic Norms Historic Historic Historic	Mexico	Market	Forecast	Forecast	Forecast	Historic	Historic	Norms
Mongolia Market Forecast Forecast Forecast Historic Historic Norms Morocoo Market Forecast Forecast Forecast Forecast Historic Historic Norms Namibia Market Forecast Forecast Forecast Forecast Historic Historic Norms Namibia Market Forecast Forecast Forecast Forecast Historic Historic Norms Nepal Market Forecast Forecast Forecast Historic Historic Norms Netherlands Market Forecast Forecast Forecast Historic Historic Norms Netherlands Market Forecast Forecast Forecast Historic Historic Norms New Caledonia Market Forecast Forecast Forecast Historic Historic Norms New Caledonia Market Forecast Forecast Forecast Forecast Historic Historic Norms New Caland Market Forecast Forecast Forecast Forecast Historic Historic Norms Nigeria Market Forecast Forecast Forecast Forecast Historic Historic Norms Pakistan Market Forecast Forecast Forecast Forecast Historic Historic Norms Panama Market Forecast Forecast Forecast Forecast Historic Historic Norms Panama Market Forecast Forecast Forecast Forecast Historic Historic Norms Panama Market Forecast Forecast For	Moldova	Market	Forecast	Forecast	Forecast	Historic	Historic	Norms
Morocco Market Forecast Forecast Forecast Historic Historic Norms (Mozambique) Market Forecast Forecast Forecast Forecast Historic Historic Norms (Namibia) Market Forecast Forecast Forecast Historic Historic Norms (Namibia) Market Forecast Forecast Forecast Historic Historic Norms (Nepal) Market Forecast Forecast Forecast Historic Historic Norms (Netherlands) Market Forecast Forecast Forecast Historic Historic Norms (Netherlands Antilles) Market Forecast Forecast Forecast Historic Historic Norms (New Zaladonia) Market Forecast Forecast Forecast Historic Historic Norms (New Zaladonia) Market Forecast Forecast Forecast Historic Historic Norms (New Zaladonia) Market Forecast Forecast Forecast Historic Historic Norms (Nicaragua) Market Forecast Forecast Forecast Historic Historic Norms (Nicaragua) Market Forecast Forecast Forecast Historic Historic Norms (Norway) Market Forecast Forecast Forecast Historic Historic Norms (Norway) Market Forecast Forecast Forecast Historic Historic Norms (Norma) Market Forecast Forecast Forecast Historic Historic	Monaco	Market	Forecast	Forecast	Forecast	Historic	Historic	Norms
Mozambique Market Forecast Forecast Forecast Historic Historic Norms Namibia Market Forecast Forecast Forecast Forecast Historic Historic Norms Netherlands Market Forecast Forecast Forecast Forecast Historic Historic Norms Netherlands Market Forecast Forecast Forecast Forecast Historic Historic Norms New Caledonia Market Forecast Forecast Forecast Forecast Historic Historic Norms New Caledonia Market Forecast Forecast Forecast Forecast Historic Historic Norms New Zealand Market Forecast Forecast Forecast Historic Historic Norms Niceragua Market Forecast Forecast Forecast Historic Historic Norms Niceragua Market Forecast Forecast Forecast Historic Historic Norms Nigeria Market Forecast Forecast Forecast Historic Historic Norms Nigeria Market Forecast Forecast Forecast Historic Historic Norms Norway Market Forecast Forecast Forecast Historic Historic Norms Pakistan Market Forecast Forecast Forecast Historic Historic Norms Pakistan Market Forecast Forecast Forecast Historic Historic Norms Panamam Market Forecast Forecast Forecast Historic Historic Norms Paraguay Market Forecast Forecast Forecast Historic Historic Norms Paraguay Market Forecast Forecast Forecast Historic Historic Norms Paruu Market Forecast Forecast Forecast Historic Historic Norms Pollippines Market Forecast Forecast Forecast Historic Historic Norms Rusia Market Forecast Forecast Forecast H	Mongolia	Market	Forecast	Forecast	Forecast	Historic	Historic	Norms
Nepal Market Forecast Forecast Forecast Historic Historic Norms Netherlands Market Forecast Forecast Forecast Forecast Historic Historic Norms Netherlands Antilles Market Forecast Forecast Forecast Forecast Historic Historic Norms Netherlands Antilles Market Forecast Forecast Forecast Historic Historic Norms New Caledonia Market Forecast Forecast Forecast Historic Historic Norms New Zealand Market Forecast Forecast Forecast Historic Historic Norms New Zealand Market Forecast Forecast Forecast Historic Historic Norms Nicaragua Market Forecast Forecast Forecast Historic Historic Norms Nicaragua Market Forecast Forecast Forecast Historic Historic Norms Norway Market Forecast Forecast Forecast Historic Historic Norms Norway Market Forecast Forecast Forecast Historic Historic Norms Norway Market Forecast Forecast Forecast Historic Historic Norms Pakistan Market Forecast Forecast Forecast Historic Historic Norms Panama Market Forecast Forecast Forecast Historic Historic Norms Panama Market Forecast Forecast Forecast Historic Historic Norms Paraguay Market Forecast Forecast Forecast Historic Historic Norms Paraguay Market Forecast Forecast Forecast Historic Historic Norms Paraguay Market Forecast Forecast Forecast Historic Historic Norms Panama Market Forecast Forecast Forecast Historic Historic Norms Polland Market Forecast Forecast Forecast Historic Historic Norms Romania Market Forecast Forecast Forecast Historic Historic Norms Reunion Market Forecast Forecast Forecast Historic Historic Norms Romania Market Forecast Forecast Forecast Historic Historic Norms Saudi Arabia Market Forecast Forecast Forecast Historic Historic Norms Senegal Market Forecast Forecast Forecast Historic Historic Norms	Morocco	Market	Forecast	Forecast	Forecast	Historic	Historic	Norms
Nepal Market Forecast Forecast Forecast Historic Historic Norms Netherlands Market Forecast Forecast Forecast Historic Historic Norms New Caledonia Market Forecast Forecast Forecast Historic Historic Norms New Caledonia Market Forecast Forecast Forecast Historic Historic Norms New Zealand Market Forecast Forecast Forecast Historic Historic Norms New Zealand Market Forecast Forecast Forecast Historic Historic Norms Niceragua Market Forecast Forecast Forecast Historic Historic Norms Niceragua Market Forecast Forecast Forecast Historic Historic Norms Norway Market Forecast Forecast Forecast Historic Historic Norms Norway Market Forecast Forecast Forecast Historic Historic Norms Orman Market Forecast Forecast Forecast Historic Historic Norms Pakistan Market Forecast Forecast Forecast Historic Historic Norms Panama Market Forecast Forecast Forecast Historic Historic Norms Papua New Guinea Market Forecast Forecast Forecast Historic Historic Norms Paraguay Market Forecast Forecast Forecast Historic Historic Norms Paraguay Market Forecast Forecast Forecast Historic Historic Norms Paraguay Market Forecast Forecast Forecast Historic Historic Norms Pallippines Market Forecast Forecast Forecast Historic Historic Norms Polland Market Forecast Forecast Forecast Historic Historic Norms Polland Market Forecast Forecast Forecast Historic Historic Norms Polland Market Forecast Forecast Forecast Historic Historic Norms Portugal Market Forecast Forecast Forecast Historic Historic Norms Portugal Market Forecast Forecast Forecast Historic Historic Norms Poet Rull Market Forecast Forecast Forecast Historic Historic Norms Reunion Market Forecast Forecast Forecast Historic Historic Norms Russia Market Forecast Forecast Forecast Historic Historic Norms Russia Market Forecast Forecast Forecast Historic Historic Norms Saudi Arabia Market Forecast Forecast Forecast Historic Historic Norms Saudi Arabia Market Forecast Forecast Forecast Historic Historic Norms Singapore Market Forecast Forecast Forecast Historic Historic Norms Siovakia Marke	Mozambique	Market	Forecast	Forecast	Forecast	Historic	Historic	Norms
Netherlands Antilles Market Forecast Forecast Forecast Historic Historic Norms Netherlands Antilles Market Forecast Forecast Forecast Historic Historic Norms New Caledonia Market Forecast Forecast Forecast Historic Historic Norms New Zealand Market Forecast Forecast Forecast Historic Historic Norms Nicaragua Market Forecast Forecast Forecast Historic Historic Norms Nicaragua Market Forecast Forecast Forecast Historic Historic Norms Norway Market Forecast Forecast Forecast Historic Historic Norms Pakistan Market Forecast Forecast Forecast Historic Historic Norms Panama Market Forecast Forecast Forecast Historic Historic Norms Panama Market Forecast Forecast Forecast Historic Historic Norms Panaguay Market Forecast Forecast Forecast Historic Historic Norms Paraguay Market Forecast Forecast Forecast Historic Historic Norms Peru Market Forecast Forecast Forecast Historic Historic Norms Poland Market Forecast Forecast Forecast Historic Historic Norms Postugal Market Forecast Forecast Forecast Historic Historic Norms Romania Market Forecast Forecast Forecast Historic Historic Norms Sandi Arabia Market Forecast Forecast Forecast Historic Historic Norms Sandi Arabia Market Forecast Forecast Forecast Historic Historic Norms Sierra Leone Market Forecast Forecast Forecast Historic Historic Norms Sierra Leone Market Forecast Forecast Forecast Historic Historic Norms Sional Market F	Namibia	Market	Forecast	Forecast	Forecast	Historic	Historic	Norms
Netherlands Antilles New Caledonia Narket Nerocast Norecast Norecast Norecast Nicaragua Narket Norecast Nore	Nepal	Market	Forecast	Forecast	Forecast	Historic	Historic	Norms
New Caledonia Market Forecast Forecast Forecast Historic Historic Norms New Zealand Market Forecast Forecast Forecast Forecast Historic Historic Norms Nigeria Market Forecast Forecast Forecast Historic Historic Norms Nigeria Market Forecast Forecast Forecast Historic Historic Norms Norway Market Forecast Forecast Forecast Historic Historic Norms Norway Market Forecast Forecast Forecast Historic Historic Norms Pakistan Market Forecast Forecast Forecast Historic Historic Norms Pakistan Market Forecast Forecast Forecast Historic Historic Norms Pakistan Market Forecast Forecast Forecast Historic Historic Norms Panama Market Forecast Forecast Forecast Historic Historic Norms Papua New Guinea Market Forecast Forecast Forecast Historic Historic Norms Paraguay Market Forecast Forecast Forecast Historic Historic Norms Paraguay Market Forecast Forecast Forecast Historic Historic Norms Paraguay Market Forecast Forecast Forecast Historic Historic Norms Poland Market Forecast Forecast Forecast Historic Historic Norms Russia Market Forecast Forecast Forecast Historic Historic Norms Russia Market Forecast Forecast Forecast Historic Historic Norms Russia Market Forecast Forecast Forecast Historic Historic Norms Saudi Arabia Market Forecast Forecast Forecast Historic Historic Norms Saudi Arabia Market Forecast Forecast Forecast Historic Historic Norms Saudi Arabia Market Forecast Forecast Forecast Historic Historic Norms Sierra Leone Market Forecast Forecast Forecast Historic Historic Norms Siovakia Market Forecast Forecast Forecast Historic Historic Norms Slovakia Market Forecast Forecast Forecast Historic Historic Norms South Korea Market Forecast Forecast Forecast Historic Historic Norms Suriame Market For	Netherlands	Market	Forecast	Forecast	Forecast	Historic	Historic	Norms
New Zealand Nicaragua Market Forecast F	Netherlands Antilles	Market	Forecast	Forecast	Forecast	Historic	Historic	Norms
Nicaragua Market Forecast Forecast Forecast Historic Historic Norms Nigeria Market Forecast Forecast Forecast Forecast Historic Historic Norms Norway Market Forecast Forecast Forecast Forecast Historic Historic Norms Oman Market Forecast Forecast Forecast Forecast Historic Historic Norms Pakistan Market Forecast Forecast Forecast Forecast Historic Historic Norms Pakistan Market Forecast Forecast Forecast Historic Historic Norms Panama Market Forecast Forecast Forecast Historic Historic Norms Papua New Guinea Market Forecast Forecast Forecast Historic Historic Norms Paraguay Market Forecast Forecast Forecast Historic Historic Norms Paraguay Market Forecast Forecast Forecast Historic Historic Norms Philippines Market Forecast Forecast Forecast Historic Historic Norms Poland Market Forecast Forecast Forecast Historic Historic Norms Poland Market Forecast Forecast Forecast Historic Historic Norms Poland Market Forecast Forecast Forecast Historic Historic Norms Puerto Rico Market Forecast Forecast Forecast Historic Historic Norms Reunion Market Forecast Forecast Forecast Historic Historic Norms Reunion Market Forecast Forecast Forecast Historic Historic Norms Romania Market Forecast Forecast Forecast Historic Historic Norms Saudi Arabia Market Forecast Forecast Forecast Historic Historic Norms Senegal Market Forecast Forecast Forecast Historic Historic Norms Sierra Leone Market Forecast Forecast Forecast Historic Historic Norms Sierra Leone Market Forecast Forecast Forecast Historic Historic Norms Siovakia Market Forecast Forecast Forecast Historic Historic Norms Siovakia Market Forecast Forecast Forecast Historic Historic Norms South Korea Market Forecast Forecast Forecast Historic Historic Norms South Korea Market Forecast Forecast Forecast Historic Historic Norms South Korea Market Forecast Forecast Forecast Historic H			Forecast	Forecast			Historic	
Nigeria Market Forecast Forecast Forecast Historic Historic Norms Norway Market Forecast Forecast Forecast Forecast Historic Historic Norms Oman Market Forecast Forecast Forecast Forecast Historic Historic Norms Pakistan Market Forecast Forecast Forecast Forecast Historic Historic Norms Pakistan Market Forecast Forecast Forecast Historic Historic Norms Panama Market Forecast Forecast Forecast Historic Historic Norms Papua New Guinea Market Forecast Forecast Forecast Historic Historic Norms Paraguay Market Forecast Forecast Forecast Historic Historic Norms Paraguay Market Forecast Forecast Forecast Historic Historic Norms Peru Market Forecast Forecast Forecast Historic Historic Norms Polland Market Forecast Forecast Forecast Historic Historic Norms Portugal Market Forecast Forecast Forecast Historic Historic Norms Portugal Market Forecast Forecast Forecast Historic Historic Norms Portugal Market Forecast Forecast Forecast Historic Historic Norms Puerto Rico Market Forecast Forecast Forecast Historic Historic Norms Reunion Market Forecast Forecast Forecast Historic Historic Norms Reunion Market Forecast Forecast Forecast Historic Historic Norms Russia Market Forecast Forecast Forecast Historic Historic Norms Russia Market Forecast Forecast Forecast Historic Historic Norms Saudi Arabia Market Forecast Forecast Forecast Historic Historic Norms Sanegal Market Forecast Forecast Forecast Historic Historic Norms Senegal Market Forecast Forecast Forecast Historic Historic Norms Senegal Market Forecast Forecast Forecast Historic Historic Norms Signapore Market Forecast Forecast Forecast Historic Historic Norms Slovakia Market Forecast Forecast Forecast Historic Historic Norms South Korea Market Forecast Forecast Forecast Historic Historic Norms Slovakia Market Forecast Forecast Forecast Historic Historic Norms South Korea M								
Norway Market Forecast Forecast Forecast Historic Historic Norms Oman Market Forecast Forecast Forecast Historic Historic Norms Pakistan Market Forecast Forecast Forecast Historic Historic Norms Panama Market Forecast Forecast Forecast Historic Historic Norms Papua New Guinea Market Forecast Forecast Forecast Historic Historic Norms Paraguay Market Forecast Forecast Historic Historic Norms Peru Market Forecast Forecast Historic Historic Norms Poland Market Forecast Forecast Historic Historic Norms Portugal Market Forecast Forecast Historic Historic Norms Portugal Market Forecast Forecast Historic Histori								
Oman Market Forecast Forecast Forecast Historic Historic Norms Pakistan Market Forecast Forecast Forecast Forecast Historic Historic Norms Panama Market Forecast Forecast Forecast Historic Historic Norms Panama Narket Forecast Forecast Forecast Historic Historic Norms Paraguay Market Forecast Forecast Forecast Historic Historic Norms Paraguay Market Forecast Forecast Forecast Historic Historic Norms Paraguay Market Forecast Forecast Forecast Historic Historic Norms Peru Market Forecast Forecast Forecast Historic Historic Norms Pollippines Market Forecast Forecast Forecast Historic Historic Norms Polland Market Forecast Forecast Forecast Historic Historic Norms Polland Market Forecast Forecast Forecast Historic Historic Norms Poltugal Market Forecast Forecast Forecast Historic Historic Norms Quatar Market Forecast Forecast Forecast Historic Historic Norms Quatar Market Forecast Forecast Forecast Historic Historic Norms Reunion Market Forecast Forecast Forecast Historic Historic Norms Reunion Market Forecast Forecast Forecast Historic Historic Norms Romania Market Forecast Forecast Forecast Historic Historic Norms Romania Market Forecast Forecast Forecast Historic Historic Norms Saudi Arabia Market Forecast Forecast Forecast Historic Historic Norms Saudi Arabia Market Forecast Forecast Forecast Historic Historic Norms Senegal Market Forecast Forecast Forecast Historic Historic Norms Sierra Leone Market Forecast Forecast Forecast Historic Historic Norms Sierra Leone Market Forecast Forecast Forecast Historic Historic Norms Slovakia Market Forecast Forecast Forecast Historic Historic Norms Slovakia Market Forecast Forecast Forecast Historic Historic Norms Slovakia Market Forecast Forecast Forecast Historic Historic Norms South Korea Market Forecast Forecast Forecast Historic Historic Norms South Korea Market Forecast Forecast Forecast Historic Historic Norms South Korea Market Forecast Forecast Forecast Historic Historic Norms South Korea Market Forecast Forecast Forecast Historic Historic Norms South Korea Market								
Pakistan Market Forecast Forecast Forecast Historic Historic Norms Panama Market Forecast Forecast Forecast Forecast Historic Historic Norms Papua New Guinea Market Forecast Forecast Forecast Forecast Historic Historic Norms Paraguay Market Forecast Forecast Forecast Forecast Historic Historic Norms Peru Market Forecast Forecast Forecast Forecast Historic Historic Norms Poland Market Forecast Forecast Forecast Historic Historic Norms Puerto Rico Market Forecast Forecast Forecast Historic Historic Norms Reunion Market Forecast Forecast Forecast Historic Historic Norms Reunion Market Forecast Forecast Forecast Historic Historic Norms Romania Market Forecast Forecast Forecast Historic Historic Norms Romania Market Forecast Forecast Forecast Historic Historic Norms Russia Market Forecast Forecast Forecast Historic Historic Norms Saudi Arabia Market Forecast Forecast Forecast Historic Historic Norms Saudi Arabia Market Forecast Forecast Forecast Historic Historic Norms Serbia & Montenegro Market Forecast Forecast Forecast Historic Historic Norms Singapore Market Forecast Forecast Forecast Historic Historic Norms Singapore Market Forecast Forecast Forecast Historic Historic Norms Slovenia Market Forecast Forecast Forecast Historic Historic Norms South Africa Market Forecast Forecast Forecast Historic Historic Norms South Korea Market Forecast Forecast Forecast Historic Historic Norms Spain Market Forecast Forecast Forecast Historic Historic Norms	_ *							
Panama Market Forecast Forecast Forecast Historic Historic Norms Papua New Guinea Market Forecast Forecast Forecast Forecast Historic Historic Norms Paraguay Market Forecast Forecast Forecast Historic Historic Norms Peru Market Forecast Forecast Forecast Historic Historic Norms Philippines Market Forecast Forecast Forecast Historic Historic Norms Poland Market Forecast Forecast Forecast Historic Historic Norms Portugal Market Forecast Forecast Forecast Historic Historic Norms Portugal Market Forecast Forecast Forecast Historic Historic Norms Puerto Rico Market Forecast Forecast Forecast Historic Historic Norms Reunion Market Forecast Forecast Forecast Historic Historic Norms Reunion Market Forecast Forecast Forecast Historic Historic Norms Romania Market Forecast Forecast Forecast Historic Historic Norms Russia Market Forecast Forecast Forecast Historic Historic Norms Russia Market Forecast Forecast Forecast Historic Historic Norms Radid Arabia Market Forecast Forecast Forecast Historic Historic Norms Senegal Market Forecast Forecast Forecast Historic Historic Norms Serbia & Montenegro Market Forecast Forecast Forecast Historic Historic Norms Sierra Leone Market Forecast Forecast Forecast Historic Historic Norms Siovakia Market Forecast Forecast Forecast Historic Historic Norms Slovakia Market Forecast Forecast Forecast Historic Historic Norms South Africa Market Forecast Forecast Forecast Historic Historic Norms South Africa Market Forecast Forecast Forecast Historic Historic Norms Spain Market Forecast Forecast Forecast Historic Historic Norms Spain Market Forecast Forecast Forecast Historic Historic Norms Spain Market Forecast Forecast Forecast Historic Historic Norms Suriname Market Forecast Forecast Forecast Historic Historic Norms Sweden Market Forecast Forecast Forecast Historic Historic Norms	• · · · · · · · · · · · · · · · · · · ·							
Papua New GuineaMarketForecastForecastForecastForecastHistoricHistoricNormsParaguayMarketForecastForecastForecastHistoricHistoricNormsPeruMarketForecastForecastForecastHistoricHistoricNormsPhillippinesMarketForecastForecastForecastHistoricHistoricNormsPolandMarketForecastForecastForecastHistoricHistoricNormsPortugalMarketForecastForecastForecastHistoricHistoricNormsPuerto RicoMarketForecastForecastForecastHistoricHistoricNormsQatarMarketForecastForecastForecastHistoricHistoricNormsReunionMarketForecastForecastForecastHistoricHistoricNormsRussiaMarketForecastForecastForecastHistoricHistoricNormsRussiaMarketForecastForecastForecastHistoricHistoricNormsSenegalMarketForecastForecastForecastHistoricHistoricNormsSerbia & MontenegroMarketForecastForecastForecastHistoricHistoricNormsSierra LeoneMarketForecastForecastForecastHistoricHistoricNormsSloveniaMarketForeca								
Paraguay Market Forecast Forecast Forecast Historic Historic Norms Peru Market Forecast Forecast Forecast Forecast Historic Historic Norms Philippines Market Forecast Forecast Forecast Forecast Historic Historic Norms Poland Market Forecast Forecast Forecast Historic Historic Norms Portugal Market Forecast Forecast Forecast Historic Historic Norms Puerto Rico Market Forecast Forecast Forecast Forecast Historic Historic Norms Reunion Market Forecast Forecast Forecast Historic Historic Norms Reunion Market Forecast Forecast Forecast Historic Historic Norms Romania Market Forecast Forecast Forecast Historic Historic Norms Russia Market Forecast Forecast Forecast Historic Historic Norms Russia Market Forecast Forecast Forecast Historic Historic Norms Saudi Arabia Market Forecast Forecast Forecast Historic Historic Norms Senegal Market Forecast Forecast Forecast Historic Historic Norms Serbia & Montenegro Market Forecast Forecast Forecast Historic Historic Norms Sierra Leone Market Forecast Forecast Forecast Historic Historic Norms Singapore Market Forecast Forecast Forecast Historic Historic Norms Slovakia Market Forecast Forecast Forecast Historic Historic Norms South Africa Market Forecast Forecast Forecast Historic Historic Norms South Korea Market Forecast Forecast Forecast Historic Historic Norms Spain Market Forecast Forecast Forecast Historic Historic Norms Spain Market Forecast Forecast Forecast Historic Historic Norms Spain Market Forecast Forecast Forecast Historic Historic Norms Swaziland Market Forecast Forecast Forecast Historic Historic Norms Swaziland Market Forecast Forecast Forecast Historic Historic Norms Sweden Market Forecast Forecast Forecast Historic Historic Norms								
Peru Market Forecast Forecast Forecast Historic Historic Norms Philippines Market Forecast Forecast Forecast Forecast Historic Historic Norms Poland Market Forecast Forecast Forecast Historic Historic Norms Portugal Market Forecast Forecast Forecast Historic Historic Norms Puerto Rico Market Forecast Forecast Forecast Forecast Historic Historic Norms Puerto Rico Market Forecast Forecast Forecast Historic Historic Norms Reunion Market Forecast Forecast Forecast Historic Historic Norms Reunion Market Forecast Forecast Forecast Historic Historic Norms Romania Market Forecast Forecast Forecast Historic Historic Norms Russia Market Forecast Forecast Forecast Historic Historic Norms Saudi Arabia Market Forecast Forecast Forecast Historic Historic Norms Senegal Market Forecast Forecast Forecast Historic Historic Norms Serbia & Montenegro Market Forecast Forecast Forecast Historic Historic Norms Signapore Market Forecast Forecast Forecast Historic Historic Norms Singapore Market Forecast Forecast Forecast Historic Historic Norms Slovakia Market Forecast Forecast Forecast Historic Historic Norms Slovakia Market Forecast Forecast Forecast Historic Historic Norms Slovahia Market Forecast Forecast Forecast Historic Historic Norms South Africa Market Forecast Forecast Forecast Historic Historic Norms South Korea Market Forecast Forecast Forecast Historic Historic Norms Spain Market Forecast Forecast Forecast Historic Historic Norms Sir Lanka Market Forecast Forecast Forecast Historic Historic Norms Suriname Market Forecast Forecast Forecast Historic Historic Norms Swaziland Market Forecast Forecast Forecast Historic Historic Norms Swaziland Market Forecast Forecast Forecast Historic Historic Norms Swaziland Market Forecast Forecast Forecast Historic Historic Norms Sweden Market Forecast Forecast Forecast Historic Historic Norms								
Philippines Market Forecast Forecast Forecast Forecast Historic Historic Norms Poland Market Forecast Forecast Forecast Forecast Forecast Historic Historic Norms Portugal Market Forecast Forecast Forecast Forecast Historic Historic Norms Qatar Market Forecast Forecast Forecast Forecast Historic Historic Norms Reunion Market Forecast Forecast Forecast Historic Historic Norms Romania Market Forecast Forecast Forecast Historic Historic Norms Romania Market Forecast Forecast Forecast Historic Historic Norms Raussia Market Forecast Forecast Forecast Historic Historic Norms Saudi Arabia Market Forecast Forecast Forecast Historic Historic Norms Senegal Market Forecast Forecast Forecast Historic Historic Norms Serbia & Montenegro Market Forecast Forecast Forecast Historic Historic Norms Sierra Leone Market Forecast Forecast Forecast Historic Historic Norms Singapore Market Forecast Forecast Forecast Historic Historic Norms Slovakia Market Forecast Forecast Forecast Historic Historic Norms Slovakia Market Forecast Forecast Forecast Historic Historic Norms Slovakia Market Forecast Forecast Forecast Historic Historic Norms South Africa Market Forecast Forecast Forecast Historic Historic Norms South Korea Market Forecast Forecast Forecast Historic Historic Norms Spain Market Forecast Forecast Forecast Historic Historic Norms Siri Lanka Market Forecast Forecast Forecast Historic Historic Norms Siri Lanka Market Forecast Forecast Forecast Historic Historic Norms Suriname Market Forecast Forecast Forecast Historic Historic Norms Swaziland Market Forecast Forecast Forecast Historic Historic Norms Swaziland Market Forecast Forecast Forecast Historic Historic Norms Swaziland Market Forecast Forecast Forecast Historic Historic Norms Sweden Market Forecast Forecast Forecast Historic Historic Norms								
Poland Market Forecast Forecast Forecast Historic Historic Norms Portugal Market Forecast Forecast Forecast Forecast Historic Historic Norms Puerto Rico Market Forecast Forecast Forecast Forecast Historic Historic Norms Qatar Market Forecast Forecast Forecast Forecast Historic Historic Norms Reunion Market Forecast Forecast Forecast Historic Historic Norms Romania Market Forecast Forecast Forecast Historic Historic Norms Russia Market Forecast Forecast Forecast Historic Historic Norms Saudi Arabia Market Forecast Forecast Forecast Forecast Historic Historic Norms Senegal Market Forecast Forecast Forecast Historic Historic Norms Serbia & Montenegro Market Forecast Forecast Forecast Historic Historic Norms Sierra Leone Market Forecast Forecast Forecast Historic Historic Norms Slovakia Market Forecast Forecast Forecast Historic Historic Norms Slovakia Market Forecast Forecast Forecast Historic Historic Norms Slovenia Market Forecast Forecast Forecast Historic Historic Norms South Africa Market Forecast Forecast Forecast Historic Historic Norms South Africa Market Forecast Forecast Forecast Historic Historic Norms South Africa Market Forecast Forecast Forecast Historic Historic Norms South Market Forecast Forecast Forecast Historic Historic Norms Spain Market Forecast Forecast Forecast Historic Historic Norms Suriname Market Forecast Forecast Forecast Historic Historic Norms Swaziland Market Forecast Forecast Forecast Historic Historic Norms Swaziland Market Forecast Forecast Forecast Historic Historic Norms Swaziland Market Forecast Forecast Forecast Historic Historic Norms								
Portugal Market Forecast Forecast Forecast Forecast Historic Norms Puerto Rico Market Forecast Forecast Forecast Forecast Historic Historic Norms Qatar Market Forecast Forecast Forecast Historic Historic Norms Reunion Market Forecast Forecast Forecast Historic Historic Norms Romania Market Forecast Forecast Forecast Historic Historic Norms Russia Market Forecast Forecast Forecast Historic Historic Norms Saudi Arabia Market Forecast Forecast Forecast Historic Historic Norms Senegal Market Forecast Forecast Forecast Historic Historic Norms Serbia & Montenegro Market Forecast Forecast Forecast Historic Historic Norms Sierra Leone Market Forecast Forecast Forecast Historic Historic Norms Singapore Market Forecast Forecast Forecast Historic Historic Norms Slovakia Market Forecast Forecast Forecast Historic Historic Norms Slovakia Market Forecast Forecast Forecast Historic Historic Norms Slovenia Market Forecast Forecast Forecast Historic Historic Norms South Africa Market Forecast Forecast Forecast Historic Historic Norms South Korea Market Forecast Forecast Forecast Historic Historic Norms Spain Market Forecast Forecast Forecast Historic Historic Norms Si Lanka Market Forecast Forecast Forecast Historic Historic Norms Swaziland Market Forecast Forecast Forecast Historic Historic Norms Swaziland Market Forecast Forecast Forecast Historic Historic Norms Swaziland Market Forecast Forecast Forecast Historic Historic Norms Sweden Market Forecast Forecast Forecast Historic Historic Norms								
Puerto RicoMarketForecastForecastForecastForecastHistoricHistoricNormsQatarMarketForecastForecastForecastForecastHistoricHistoricNormsReunionMarketForecastForecastForecastHistoricHistoricNormsRomaniaMarketForecastForecastForecastHistoricHistoricNormsRussiaMarketForecastForecastForecastHistoricHistoricNormsSaudi ArabiaMarketForecastForecastForecastHistoricHistoricNormsSenegalMarketForecastForecastForecastHistoricHistoricNormsSerbia & MontenegroMarketForecastForecastForecastHistoricHistoricNormsSierra LeoneMarketForecastForecastForecastHistoricHistoricNormsSingaporeMarketForecastForecastForecastHistoricHistoricNormsSlovakiaMarketForecastForecastForecastHistoricHistoricNormsSloveniaMarketForecastForecastForecastHistoricHistoricNormsSouth KoreaMarketForecastForecastForecastHistoricHistoricNormsSpainMarketForecastForecastForecastHistoricHistoricHistoricNormsSwaz								
QatarMarketForecastForecastForecastForecastHistoricHistoricNormsReunionMarketForecastForecastForecastHistoricHistoricNormsRomaniaMarketForecastForecastForecastHistoricHistoricNormsRussiaMarketForecastForecastForecastHistoricHistoricNormsSaudi ArabiaMarketForecastForecastForecastHistoricHistoricNormsSenegalMarketForecastForecastForecastHistoricHistoricNormsSerbia & MontenegroMarketForecastForecastForecastHistoricHistoricNormsSierra LeoneMarketForecastForecastForecastHistoricHistoricNormsSingaporeMarketForecastForecastForecastHistoricHistoricNormsSlovakiaMarketForecastForecastForecastHistoricHistoricNormsSloveniaMarketForecastForecastForecastHistoricHistoricNormsSouth AfricaMarketForecastForecastForecastHistoricHistoricNormsSpainMarketForecastForecastForecastHistoricHistoricNormsSir LankaMarketForecastForecastForecastHistoricHistoricHistoricNormsSwedenMarket<	I							
Reunion Market Forecast Forecast Forecast Forecast Historic Norms Romania Market Forecast Forecast Forecast Forecast Historic Historic Norms Russia Market Forecast Forecast Forecast Forecast Historic Historic Norms Saudi Arabia Market Forecast Forecast Forecast Forecast Historic Historic Norms Senegal Market Forecast Forecast Forecast Historic Historic Norms Serbia & Montenegro Market Forecast Forecast Forecast Historic Historic Norms Sierra Leone Market Forecast Forecast Forecast Forecast Historic Historic Norms Singapore Market Forecast Forecast Forecast Historic Historic Norms Slovakia Market Forecast Forecast Forecast Historic Historic Norms Slovahafrica Market Forecast Forecast Forecast Historic Historic Norms South Africa Market Forecast Forecast Forecast Historic Historic Norms South Korea Market Forecast Forecast Forecast Historic Historic Norms Spain Market Forecast Forecast Forecast Historic Historic Norms Sri Lanka Market Forecast Forecast Forecast Historic Historic Norms Swaziland Market Forecast Forecast Forecast Historic Historic Norms Swaziland Market Forecast Forecast Forecast Historic Historic Norms Swaziland Market Forecast Forecast Forecast Historic Historic Norms Sweden Market Forecast Forecast Forecast Historic Historic Norms Norms Forecast Forecast Forecast Historic Historic Norms								
Romania Market Forecast Forecast Forecast Historic Historic Norms Russia Market Forecast Forecast Forecast Forecast Historic Historic Norms Saudi Arabia Market Forecast Forecast Forecast Forecast Historic Historic Norms Senegal Market Forecast Forecast Forecast Historic Historic Norms Serbia & Montenegro Market Forecast Forecast Forecast Historic Historic Norms Sierra Leone Market Forecast Forecast Forecast Forecast Historic Historic Norms Singapore Market Forecast Forecast Forecast Historic Historic Norms Slovakia Market Forecast Forecast Forecast Historic Historic Norms Slovenia Market Forecast Forecast Forecast Historic Historic Norms South Africa Market Forecast Forecast Forecast Historic Historic Norms South Korea Market Forecast Forecast Forecast Historic Historic Norms Sri Lanka Market Forecast Forecast Forecast Historic Historic Norms Suriname Market Forecast Forecast Forecast Historic Historic Norms Swaziland Market Forecast Forecast Forecast Historic Historic Norms Swaziland Market Forecast Forecast Forecast Historic Historic Norms Swaziland Market Forecast Forecast Forecast Historic Historic Norms Sweden Market Forecast Forecast Forecast Historic Historic Norms Norms Forecast Forecast Forecast Historic Historic Norms								
Russia Market Forecast Forecast Forecast Forecast Historic Norms Saudi Arabia Market Forecast Forecast Forecast Forecast Historic Historic Norms Senegal Market Forecast Forecast Forecast Forecast Historic Historic Norms Serbia & Montenegro Market Forecast Forecast Forecast Forecast Historic Historic Norms Sierra Leone Market Forecast Forecast Forecast Forecast Historic Historic Norms Singapore Market Forecast Forecast Forecast Historic Historic Norms Slovakia Market Forecast Forecast Forecast Historic Historic Norms Slovenia Market Forecast Forecast Forecast Historic Historic Norms South Africa Market Forecast Forecast Forecast Historic Historic Norms South Korea Market Forecast Forecast Forecast Historic Historic Norms Spain Market Forecast Forecast Forecast Historic Historic Norms Sri Lanka Market Forecast Forecast Forecast Forecast Historic Historic Norms Suriname Market Forecast Forecast Forecast Historic Historic Norms Swaziland Market Forecast Forecast Forecast Historic Historic Norms Sweden Market Forecast Forecast Forecast Historic Historic Norms								
Saudi ArabiaMarketForecastForecastForecastForecastHistoricHistoricNormsSenegalMarketForecastForecastForecastForecastHistoricHistoricNormsSerbia & MontenegroMarketForecastForecastForecastHistoricHistoricNormsSierra LeoneMarketForecastForecastForecastHistoricHistoricNormsSingaporeMarketForecastForecastForecastHistoricHistoricNormsSlovakiaMarketForecastForecastForecastHistoricHistoricNormsSloveniaMarketForecastForecastForecastHistoricHistoricNormsSouth AfricaMarketForecastForecastForecastHistoricHistoricNormsSouth KoreaMarketForecastForecastForecastHistoricHistoricNormsSpainMarketForecastForecastForecastHistoricHistoricNormsSurinameMarketForecastForecastForecastHistoricHistoricNormsSwazilandMarketForecastForecastForecastHistoricHistoricNormsSwedenMarketForecastForecastForecastHistoricHistoricNorms								
SenegalMarketForecastForecastForecastForecastHistoricHistoricNormsSerbia & MontenegroMarketForecastForecastForecastHistoricHistoricNormsSierra LeoneMarketForecastForecastForecastHistoricHistoricNormsSingaporeMarketForecastForecastForecastHistoricHistoricNormsSlovakiaMarketForecastForecastForecastHistoricHistoricNormsSloveniaMarketForecastForecastForecastHistoricHistoricNormsSouth AfricaMarketForecastForecastForecastHistoricHistoricNormsSouth KoreaMarketForecastForecastForecastHistoricHistoricNormsSpainMarketForecastForecastForecastHistoricHistoricNormsSri LankaMarketForecastForecastForecastHistoricHistoricNormsSwazilandMarketForecastForecastForecastHistoricHistoricNormsSwedenMarketForecastForecastForecastHistoricHistoricNorms								
Serbia & Montenegro Market Forecast Forecast Forecast Forecast Historic Norms Sierra Leone Market Forecast Forecast Forecast Forecast Historic Historic Norms Singapore Market Forecast Forecast Forecast Forecast Historic Historic Norms Slovakia Market Forecast Forecast Forecast Forecast Historic Historic Norms Slovenia Market Forecast Forecast Forecast Historic Historic Norms South Africa Market Forecast Forecast Forecast Historic Historic Norms South Korea Market Forecast Forecast Forecast Historic Historic Norms Spain Market Forecast Forecast Forecast Historic Historic Norms Sri Lanka Market Forecast Forecast Forecast Forecast Historic Historic Norms Suriname Market Forecast Forecast Forecast Historic Historic Norms Swaziland Market Forecast Forecast Forecast Historic Historic Norms Swaziland Market Forecast Forecast Forecast Historic Historic Norms Sweden Market Forecast Forecast Forecast Historic Historic Norms								
Sierra Leone Market Forecast Forecast Forecast Historic Norms Singapore Market Forecast Forecast Forecast Forecast Historic Historic Norms Slovakia Market Forecast Forecast Forecast Forecast Historic Historic Norms Slovenia Market Forecast Forecast Forecast Historic Historic Norms South Africa Market Forecast Forecast Forecast Historic Historic Norms South Korea Market Forecast Forecast Forecast Historic Historic Norms Spain Market Forecast Forecast Forecast Historic Historic Norms Sri Lanka Market Forecast Forecast Forecast Historic Historic Norms Suriname Market Forecast Forecast Forecast Historic Historic Norms Swaziland Market Forecast Forecast Forecast Historic Historic Norms Swaziland Market Forecast Forecast Forecast Historic Historic Norms Sweden Market Forecast Forecast Forecast Historic Historic Norms	_							
SingaporeMarketForecastForecastForecastForecastHistoricHistoricNormsSlovakiaMarketForecastForecastForecastHistoricHistoricNormsSloveniaMarketForecastForecastForecastHistoricHistoricNormsSouth AfricaMarketForecastForecastForecastHistoricHistoricNormsSouth KoreaMarketForecastForecastForecastHistoricHistoricNormsSpainMarketForecastForecastForecastHistoricHistoricNormsSri LankaMarketForecastForecastForecastHistoricHistoricNormsSurinameMarketForecastForecastForecastHistoricHistoricNormsSwazilandMarketForecastForecastForecastHistoricHistoricNormsSwedenMarketForecastForecastForecastHistoricHistoricNorms	1							
Slovakia Market Forecast Forecast Forecast Historic Norms Slovenia Market Forecast Forecast Forecast Historic Norms South Africa Market Forecast Forecast Forecast Historic Historic Norms South Korea Market Forecast Forecast Forecast Historic Historic Norms Spain Market Forecast Forecast Forecast Historic Historic Norms Sri Lanka Market Forecast Forecast Forecast Historic Historic Norms Suriname Market Forecast Forecast Forecast Historic Historic Norms Swaziland Market Forecast Forecast Forecast Historic Historic Norms Sweden Market Forecast Forecast Forecast Historic Historic Norms								
SloveniaMarketForecastForecastForecastHistoricHistoricNormsSouth AfricaMarketForecastForecastForecastHistoricHistoricNormsSouth KoreaMarketForecastForecastForecastHistoricHistoricNormsSpainMarketForecastForecastForecastHistoricHistoricNormsSri LankaMarketForecastForecastForecastHistoricHistoricNormsSurinameMarketForecastForecastForecastHistoricHistoricNormsSwazilandMarketForecastForecastForecastHistoricHistoricNormsSwedenMarketForecastForecastForecastHistoricHistoricNorms								
South AfricaMarketForecastForecastForecastHistoricHistoricNormsSouth KoreaMarketForecastForecastForecastHistoricHistoricNormsSpainMarketForecastForecastForecastHistoricHistoricNormsSri LankaMarketForecastForecastForecastHistoricHistoricNormsSurinameMarketForecastForecastForecastHistoricHistoricNormsSwazilandMarketForecastForecastForecastHistoricHistoricNormsSwedenMarketForecastForecastForecastHistoricHistoricNorms								
South KoreaMarketForecastForecastForecastHistoricHistoricNormsSpainMarketForecastForecastForecastHistoricHistoricNormsSri LankaMarketForecastForecastForecastHistoricHistoricNormsSurinameMarketForecastForecastForecastHistoricHistoricNormsSwazilandMarketForecastForecastForecastHistoricHistoricNormsSwedenMarketForecastForecastForecastHistoricHistoricNorms		Market	Forecast	Forecast	Forecast	Historic	Historic	Norms
Sri LankaMarketForecastForecastForecastHistoricHistoricNormsSurinameMarketForecastForecastForecastHistoricHistoricNormsSwazilandMarketForecastForecastForecastHistoricHistoricNormsSwedenMarketForecastForecastForecastHistoricHistoricNorms	South Korea	Market	Forecast	Forecast	Forecast	Historic	Historic	Norms
Sri LankaMarketForecastForecastForecastHistoricHistoricNormsSurinameMarketForecastForecastForecastHistoricHistoricNormsSwazilandMarketForecastForecastForecastHistoricHistoricNormsSwedenMarketForecastForecastForecastHistoricHistoricNorms	Spain	Market	Forecast	Forecast	Forecast	Historic	Historic	Norms
SwazilandMarketForecastForecastForecastHistoricHistoricNormsSwedenMarketForecastForecastForecastHistoricHistoricNorms	1 = 1 - 1	Market	Forecast	Forecast	Forecast	Historic	Historic	Norms
Sweden Market Forecast Forecast Forecast Historic Norms	Suriname	Market	Forecast	Forecast	Forecast	Historic	Historic	Norms
	Swaziland	Market	Forecast	Forecast	Forecast	Historic	Historic	Norms
Switzerland Market Forecast Forecast Forecast Historic Norms	Sweden	Market	Forecast	Forecast	Forecast	Historic	Historic	Norms
	Switzerland	Market	Forecast	Forecast	Forecast	Historic	Historic	Norms

Syria	Market	Forecast	Forecast	Forecast	Historic	Historic	Norms
Taiwan	Market	Forecast	Forecast	Forecast	Historic	Historic	Norms
Tajikistan	Market	Forecast	Forecast	Forecast	Historic	Historic	Norms
Tanzania	Market	Forecast	Forecast	Forecast	Historic	Historic	Norms
Thailand	Market	Forecast	Forecast	Forecast	Historic	Historic	Norms
Trinidad & Tobago	Market	Forecast	Forecast	Forecast	Historic	Historic	Norms
Tunisia	Market	Forecast	Forecast	Forecast	Historic	Historic	Norms
Turkey	Market	Forecast	Forecast	Forecast	Historic	Historic	Norms
Turkmenistan	Market	Forecast	Forecast	Forecast	Historic	Historic	Norms
Uganda	Market	Forecast	Forecast	Forecast	Historic	Historic	Norms
Ukraine	Market	Forecast	Forecast	Forecast	Historic	Historic	Norms
United Arab Emirates	Market	Forecast	Forecast	Forecast	Historic	Historic	Norms
United Kingdom	Market	Forecast	Forecast	Forecast	Historic	Historic	Norms
United States	Market	Forecast	Forecast	Forecast	Historic	Historic	Norms
Uruguay	Market	Forecast	Forecast	Forecast	Historic	Historic	Norms
Uzbekistan	Market	Forecast	Forecast	Forecast	Historic	Historic	Norms
Venezuela	Market	Forecast	Forecast	Forecast	Historic	Historic	Norms
Vietnam	Market	Forecast	Forecast	Forecast	Historic	Historic	Norms
Virgin Islands	Market	Forecast	Forecast	Forecast	Historic	Historic	Norms
Zambia	Market	Forecast	Forecast	Forecast	Historic	Historic	Norms
Zimbabwe	Market	Forecast	Forecast	Forecast	Historic	Historic	Norms

The Data Caveat

The report databases are designed to give a common definition, unit of measure and quantification of markets in over 200 countries. These reports rely on data collection at various levels of the product flow; this effectively means, the producer, the distribution channels and the end user or consumers. This data is then correlated with any national and international statistical data produced by official agencies. Unfortunately, product flow data gathering in some countries is difficult, and furthermore the official statistical data is both inaccurate and sparse. In such circumstances, in some countries, we have to flag a Data Caveat as a warning. What this means is that in some countries the data is not sufficiently verifiable for statistical purposes and in those cases the data may not be presented.

Methodology

For more information on methodology please download a copy of the Methodology Manual:

http://www.datagroup.org/DataGroup_Methodology_Manual.pdf

Deliverables

The Database Edition is provided as follows:

- Executive Summary Word document (848 pages) + Executive Summary PDF (848 pages).
 World Edition: Executive Brief (90 html pages) + Executive Summary (900 html pages).
- 2. Online downloadable Zipped version of the report.
- 3. Back-up DVD with Report and Report Database (Optional).
- 4. 12 months After-Sales Service.
- 5. 1-2 hour Teleconference / Teamviewer presentation if required. See After-Sales Service.
- 6. Dedicated web site access for the report & databases if required. See After-Sales Service.

About this Database

As an entry level product the narrative is necessarily illustrative in its terminology and seeks to provide a basic degree of business logic and theory which indicates the rational applied in the forecasting and modelling methodology. First time users should read the Database Introduction and the Notes & Definitions links found in each Chapter. There are statistical nuances to some of the spreadsheets & databases which will help the user to fine-tune their models & forecasts to obtain greater accuracy.

Data Product levels

Because of the sheer volume of data potentially available it has been necessary to create a number of product levels which can provide clients with as little or as much data as needed.

Database Entry level

Entry level products provide the most basic degree of information supplied. This product can be used to build upon for various business forecasting and planning application. A World Report will have a database of over 9,000 record sets.

Corporate Modelling level

The Corporate level modelling products provide the tools and information for medium and long term corporate forecasting and planning. Typically this level have over 24,000 record sets.

Econometric Modelling level

The Econometric level modelling products provide the tools and information for industry level, national, and international medium & long term forecasting and planning. Over 39,000 record sets.

Presentation level

The Presentation level products provide the information sought by a client company is a graphical or audio-visual format which is bespoke for the particular needs and applications of the client.

Toolkits

To assist users there are various Toolkits available on request.

The Files, Data, Documents, Software, Tools, Utilities and other items provided on these DVDs are supplied for the sole use of the recipient. These items are the property of the publishers concerned and they may not be released or distributed without the express permission of the publisher of each item.











Toolkit 1

- Data Manuals
- 2. Document Templates
- 3. Help files
- 4. Manuals Templates
- 5. Microsoft Utilities
- 6. OpenOffice
- 7. Business Plan Images
- 8. Reference files
- 9. US Census Data Tools
- 10. Utilities & Tools

Because all DataGroup & Data Institute database are directly compatible with U.S. Government databases it is sometimes useful for users to use US Government data handling tools to manage not only US Government data, but also the data provided by DataGroup and Data Institute. Alternatively, if you are already using this US Government software you can simply access the DataGroup & Data Institute databases with the same software. In generate DataGroup & Data Institute use the same database parameters, structures and field names as those found in US Government databases, and thus users can correlate and query databases without undue difficulty.

Toolkit 2

- Database Utilities
- 2. Enterprise Resource Planning
- 3. Integrated Development Environment

If you intend to implement DataGroup and Data Institute databases online (internet or intranet) then an Integrated Development Environment is often the easiest route to data dissemination and data manipulation.

Toolkit 3

There are about 40 Statistical packages provided in this Toolkit. These are Open-Source packages which are generally free to use: acslX, ADaMSoft, ADMB, AMPL, Analyse-it, Analytica, Angoss, APMonitor, ASReml, Automlab, Baudline, Bayesian Filtering Library, BMDP, BV4.1, CalEst, Ch, Chronux, COMSOL Script, CSPro, DADiSP, DAP, Data Applied, Dataplot, Demetra+, EJS, ELKI, Epi Info, Euler Mathematical Toolbox, EViews, FAME, FEniCS Project, Fityk, FlexPro, GAUSS, Genedata Analyst, GenStat, GeoDA, GLIM, GNU Data Language, GraphPad InStat, GraphPad Prism, gretl, Hermes, IBM SPSS Modeler, IBM SPSS Statistics, IDAMS/WinIDAMS, IDL, IGOR Pro, IMSL Num. Libraries, Izenda, JAGS, JHepWork, JMP, JMulTi, Julia, KPP, LabPlot, LISREL, Macsyma, Madagascar, MadArtSoft, Madeline, Maple, Mathcad, Mathemagix, Mathematica, MATLAB, MCSim, MedCalc, Minitab, MINUIT, MLwiN, Mondrian, NCAR Com Language, NCSS, NMath Stats, Go Publisher, NumXL, Octave, O-Matrix, OpenBUGS, OpenEpi, OpenMx, OptimJ, Orange, Origin, OriginPro, PARI/GP, Partek, PAW, Perl DL, Ploticus, Primer-E Primer, PSPP, PV-WAVE, Q research software, QtiPlot, Quantum, R, R Commander, R Rattle GUI, RapidMiner, RATS, Revolution Analytics, ROOT, Sage, SALOME, Salstat, SAS, scikit-learn, Scilab, SciPy, SHAZAM, Shogun, SigmaStat, SigmaXL, Simfit, Simul, SOCR, SOFA Statistics, SPC XL, Speakeasy, S-PLUS, SPSS, Stata, Statgraphics, STATISTICA, Statistical Lab, Stat-JR, Stats Helper, StatXact, SUDAAN, Systat, The Unscrambler, Trilinos, Unistat, VisSim, Waffles, Weka, WinBUGS, Winpepi, X-12-ARIMA, XLfit, Xlisp-stat, XploRe, Yorick.

Toolkit 4

Utilities & resources for clients using databases on Microsoft Server 2003 systems.

Toolkit 5

Utilities & resources for clients using databases on Microsoft Server 2008 systems. Also, Microsoft Server 2012 migration utilities.

Proprietary Software package compatibility

If you use proprietary corporate planning software then it is easy to use these databases as they are compatible with the following packages:-

Some Compatible Software products (See the Database Support site for a full list)

Project Management Software: 24SevenOffice, Assembla, AtTask, Basecamp, Central Desktop, Cerebro, Clarizen, codeBeamer, Collabtive, Concerto, Contactizer, CredAbility.info, dotProject, Easy Projects .NET, eGroupWare, FastTrack Schedule, Feng Office Community Edition, FogBugz, GanttProject, Gemini, Genius Inside, Glasscubes, Huddle, Hyperoffice, InLoox, JIRA, Journyx, Kayako, KForge, KPlato, Launchpad, LiquidPlanner, LisaProject, MacProject, MantisBT, MatchWare MindView 3 Business, Merlin, MicroPlanner X-Pert, Microsoft Office Project Server, Microsoft Project, Mingle, O3spaces, OmniPlan, Open Workbench, OpenProj, Oracle Project Portfolio Management, Planisware 5, Planner Suite, Pmplus+, Primavera Project Planner, Project KickStart, Project.net, Project-Open, Projectplace, ProjectSpaces, Projektron BCS, PSNext, QdPM, QuickBase, Redmine, Rachota, SAP RPM, Smartsheet, TaskJuggler, Teamcenter, Teamwork, Tenrox, Trac, TrackerSuite.Net, Ubidesk, VPMi, WorkLenz, WorkPLAN Enterprise, workspace.com, WebSPOC, Wrike, Zoho Projects

ERP Packages: Adempiere, BlueErp, Compiere, Dolibarr, Fedena, GNU Enterprise, JFire, Kuali Foundation, LedgerSMB, OFBiz, Openbravo, OpenERP, Opentaps, Postbooks, SQL-Ledger, Tryton, WebERP, 1C:Enterprise, 24SevenOffice Start / Premium / Professional, abas ERP, Accpac, Agresso Business World, AMS Advantage, BatchMaster ERP, Bowen & Groves, CGram Enterprise, Clear Enterprise, Comarch Altum, Compass ERP, Compiere, Comprehensive Patient Administrator, COA Solutions Ltd - Smart Business Suite, Consona Corporation – Intuitive / Made2manage / AXIS / Cimnet / Encompix / DTR, Epicor Enterprise, Global Shop Solutions One-System ERP Solutions, HansaWorld, ERP Adage (Adage), ERP LN (Baan), ERP LX (BPCS), ERP SL (SyteLine), ERP Swan (Swan), ERP SX.Enterprise), ERP VE (Visual Enterprise), ERP XA (MAPICS), IFS Applications, JD Edwards EnterpriseOne & JD Edwards World, JustFoodERP.com, kVASy4, Kingdee, Lawson M3 / Movex, Lawson S3, Log-net, Maximo (MRO), Microsoft Dynamics AX, Microsoft Dynamics GP, Microsoft Dynamics NAV, Microsoft Dynamics SL, Momentum, MyWorkPLAN, NetSuite, Openda QX, OpenMFG, Oracle e-Business Suite, Paradigm, PeopleSoft, Plex Online, QAD Enterprise Applications, Ramco Enterprise Series 4.x, Ramco e.Applications, Ramco On Demand ERP, MAS 90, MAS 200, MAS 500, Technology One, SAGE ACCPPAC, SAGE Pro ERP, SAGE ERP X3, SAP Business Suite, SAP Business ByDesign, SAP Business One, SAP Business All-in-One, TaskHub, SYSPRO, SYS-APPS, mySAP, Visibility.net, WorkPLAN Enterprise

Enterprise Feedback Management Systems: SynGro, Perseus (Vovici), Clicktools, DatStat, Inquisite, SPSS, FIRM (Confirmit), NetReflector, Allegiance, Enetrix, Satmetrix, RightNow Technologies, Mindshare Technologies, Data Illusion, KeySurvey (WorldAPP), Kinetic Data, CustomerSat (MarketTools), Medallia, Interview SA, Surveynomics, Invoke Solutions, Qualtrics, Fizzback, Grimmersoft, QuestManager, QuestBack, Globalpark, DataCycles, Dub Studios, eLustro, Kinesis Survey Technologies, Knowledge Wave, myK (myKnowledge), mySurveyLab.com, QuickSearch, Ransys, ResponseTek Networks Corp., TalkFreely, XTCO, Zarca

Resource Web

Sometimes clients also want the data loaded onto a password protected dedicated website for the use of their staff and/or any other persons they may authorise.

The main benefit of these Resource Webs is that the data is available to all the client's staff and professional advisors wherever they may be, and also when data is updated or new data is added then there is a common and know point of access for that data. Resource Webs are maintained for the use of the client for a period of 12 months from the data of the last data addition or update to that site.

These dedicated web sites are provided as part of the After-Sales Service.

http://www.datagroup.org/about-resource-webs.html

For a view of a typical Resource Web: http://www.eni-italy.info produced for ENI, the Italian Oil group

Real Time Support

The After-Sales Service can offer client Real-Time Support. This usually involves using a software utility called TeamViewer (an installation program can be found in the Toolkit on your DVD or Hard Disk Drive) which allows the After-Sales Service support staff to directly link to the client's computer and work with the users in real time.

Research & Survey Methodology Analysis

Some client may wish to understand the statistical and methodological basis of the specific research conducted and this can be provided as part of the After-Sales Service.

Statistical Appraisal of Datasets (via the After-Sales Service)

Sampling

- External Validity
- Sampling Terminology
- Statistical Terms in Sampling
- Probability Sampling
- Nonprobability Sampling

Measurement

- Construct Validity
 - Measurement of Validity Types
 - Construct Validity
 - Convergent & Discriminant Validity
 - Threats to Construct Validity
 - Nomological Networks
 - Multi-trait / Multi-method Matrix
 - Pattern Matching Construct Validity
- Reliability
 - True Score
 - Measurement Error
 - Reliability
 - o Type of Reliability Analysis
 - Validity
- Levels of Measurement
- Survey Research
 - Survey Type
 - Selecting the Survey Method
 - Construction of the Survey
 - Questions
 - Question Content
 - Response Format
 - Question Wording
 - Question Placement
 - o Interviews
 - Appraisal of Survey Method
- Scaling
 - General Issues in Scaling
 - Thurstone Scaling
 - Likert Scaling
 - Guttman Scaling
- Qualitative Measures
 - o Qualitative Discussion
 - o Qualitative Data
 - Qualitative Approach
 - o Qualitative Method
 - Qualitative Validity
- Unobtrusive Measures

Design

- Internal Validity
 - Establishing Cause & Effect
 - Single Group Threats
 - Regression to the Mean
 - Multiple Group Threats
 - Social Interaction Threats
- Design Development
- Design Type
- Experimental Designs
 - Two-Group Experimental Design
 - Probabilistic Equivalence
 - Random Assignment
 - Classifying Experimental Designs
 - Factorial Design
 - Factorial Design Variations
 - Randomized Block Design
 - Covariance Design
 - Hybrid Experimental Design
- Quasi-Experimental Designs
 - Non-equivalent Groups Design
 - Regression-Discontinuity Design
 - Other Quasi-Experimental Design
- Relationships of Pre-Post Designs
- Formulation of the Designs
- Modification & Experimentation

Analysis

- Conclusion Validity
 - Threats to Validity
 - Validity Improvements
 - Statistical Control
- Data Preparation
- Descriptive Statistics
 - Correlation
- Inferential Statistics
 - o T-Test
 - Indicator Variables
 - General Linear Model
 - Post-test-Only Analysis
 - Factorial Design Analysis
 - Randomized Block AnalysisAnalysis of Covariance
 - Analysis of CovarianceNon-equivalent Group Analysis
 - Regression-Discontinuity Analysis
 - Regression Displacement Analysis

The data for this particular datasets is correlated with base data norms, over several time series, to calculate the statistical parameters for the specific datasets. Client can order this analysis at any time during the 12 months After-Sales Service period.

Appendix 1: Regional Report country coverage

Canada & USA	Europe	Middle East	Africa
Canada	Albania	Afghanistan*	Algeria
United States	Andorra*	Azerbaijan	Angola
	Armenia	Bahrain	Benin*
Central America	Austria	Iran	Botswana
Antigua and Barbuda*	Belarus	Iraq	Burkina Faso*
Aruba	Belgium	Israel	Burundi*
Bahamas	Bosnia + Herzegovina	Jordan	Cameroon
Barbados	Bulgaria	Kuwait	Cape Verde*
Belize	Croatia	Lebanon	Cen African Rep*
Bermuda*	Cyprus	Oman	Chad*
Cayman Islands*	Czech Republic	Pakistan	Cote d'Ivoire
Costa Rica	Denmark	Qatar	Democratic Republic Congo*
<u>Cuba</u>	Finland	Saudi Arabia	Djibouti*
Dominica	France	Syria	Egypt
Dominican Republic	Eire	Tajikistan	Equatorial Guinea*
El Salvador	Estonia	Turkey	Eritrea
Grenada*	Georgia	Turkmenistan	Ethiopia
Guadeloupe	Germany	United Arab Emirates	Gabon
Guatemala	Greece	Yemen*	Gambia
Haiti	Greenland*	<u></u>	Ghana
Honduras	Hungary	Asia	Guinea
Jamaica	Iceland	Bangladesh	Guinea-Bissau
Martinique	Italy	Brunei*	Kenya
Mexico	Latvia	Burma*	Lesotho
Netherlands Antilles	Liechtenstein*	Cambodia	Liberia
Nicaragua	Lithuania	China	Libya
Panama	Luxembourg	India	<u>Madagascar</u>
Puerto Rico	Macedonia	Indonesia	Malawi
Saint Kitts and Nevis*	Malta*	<u>Japan</u>	Mali*
Saint Lucia*	Moldova	Laos	Mauritania*
Saint Vincent Grenadines*	Montenegro	<u>Malaysia</u>	Morocco
Trinidad and Tobago	Netherlands	Mongolia*	Mozambique
US Virgin Islands*	Norway	Nepal*	Namibia
oo viigiii lolallao	Poland	North Korea*	Niger*
South America	Portugal	Philippines	Nigeria
Argentina	Romania	Singapore	Republic Congo*
Bolivia	Serbia*	South Korea	Rwanda*
Brazil	Slovakia	Sri Lanka	S Tome Principe*
Chile	Slovenia	Taiwan	Senegal
Colombia	<u>Spain</u>	Thailand	Seychelles*
Ecuador	Sweden	Vietnam	Sierra Leone
French Guiana	Switzerland		Somalia*
Guyana	United Kingdom	Oceania	South Africa
Paraguay	Ukraine	Australia	Sudan*
Peru		Fiji Islands*	Swaziland
Suriname	Eurasia	French Polynesia*	Tanzania
Uruguay	Kazakhstan	Kiribati*	Tunisia
Venezuela Venezuela	Kyrgyzstan	Micronesia*	Uganda
	Russia	New Caledonia*	Zambia
	Uzbekistan	New Zealand	Zimbabwe
		Panua New Guinea	

Papua New Guinea

The countries marked * indicate a data caveat due to local survey conditions.

Appendix 2: About the After-Sales Service

The DataGroup / Data Institute After-Sales Service are an independent unit which provides support to DataGroup / Data Institute users. The After-Sales Service is a stand-alone unit which is not connected to any particular Distributor, Reseller or Retailer.

The support is provided on a contractual basis to Account Holders; and on an Ad Hoc basis to retail and non-account users.

Database specificity

The After-Sales Service can only provide support for the specific database(s) licenced to the user. We cannot generally provide data from unrelated databases, unless there is a specific agreement for this.

Costs

The current cost is \$95 per hour; this includes all researchers / computer / database access costs. This costing is based on work which is scheduled at off-peak times.

Delivery

We normally seek to fulfil orders in 7-14 days. For more urgent After-Sales Service work the costs depend on the client's time frame and the availability of our researchers.

Telephone Support

Account Holders receive telephone support via their Account Manager. We are unable to offer telephone support to Ad Hoc or retail clients unless there is a specific agreement for this.

Online Support

Account Holders receive online support via their Account Manager. We are able to offer online support to Ad Hoc or retail clients by specific agreement for this.

Quotations

Client will usually be provided with a formal proposal and quotation for After-Sales Service work. This will underline the work which is to be provided and the cost of that work.

How to order After-Sales Services

The After-Sales Service is most effective if users plan their orders sequentially, i.e. extract the basic data which will then lead to more complex data or correlations. This also helps to reduce costs as the use of automated processing & standard data formats are always less expensive to produce than Ad Hoc work.

Modular research

Once the After-Sales Service understands the general data requirements they will send the Client a Modular Proposal as a Word document. The Client can then select the Parts required, and amend or modify the information objectives.

The best method to organise the ordering of data is as follows:-

- 1 Additional Market Research Data
- 2 Distribution Channels & End Users
- 3 Survey Data
- 4 Corporate Data
- 5 Additional Requirements

Once a client has specified exactly what data is needed, and that specification is available, then the After-Sales Service will produce a written quotation of cost and delivery time.

Database Products supported by the After-Sales Service

The After-Sales Service support most DataGroup / Data Institute products and databases, including those shown below.

Database Compatibility

The increased use of Database Management Systems, Business Planning and Control Systems, Enterprise Resource Planning, Management Information Systems, and other tools amongst management professionals has produced a critical need for the harmonisation of data across various software applications and systems platforms. The After-Sales Service ensures that its output, where required, will be fully compatible with DataGroup / Data Institute products and databases.

For this reason all the databases and reports provided use harmonised database and data sets; thereby users can obtain any database from any of the publishers, for any of their brands, with the assurance that these databases are fully compatible and can be used in conjunction with one another and the various platforms, operating systems and software.



The DataGroup Stiftung has, since 2007, undertaken the harmonisation and convergence of the database specifications and definitions of the various database providers. This is to allow users a uniform and standardised reference to use with their planning and forecasting; and to allow cross-database functionality.



The data sets, modules and standards shown are now fully harmonised and standardised to allow data and software interflow and cross-platform usage of the databases. Users may obtain older data dictionaries and standards, and/or data sets and data dictionaries for their own national standards. The standard product and market definitions have been harmonised and are provided (in the standard database products supplied), often as the NAICS classifications. Users wishing to remain with the previous SIC classifications may obtain these databases under that classification system. Users requiring other (U.N., European, Japanese, et cetera) classification definitions and norms may obtain those as necessary. Accounting standards are also harmonised according to the U.S. regulatory norms; however other norms are available. Data dictionary and data definition bridges and converters are available to allow users to update or standardise their databases.

Database Flowchart + Configuration

The flowchart provides the minimum configuration for the databases provided by the DataGroup / Data Institute publishers & brands. All the data, time and record sets of these databases are fully compatible.

http://www.datagroup.org/BASE FOLDERS/CHAPTER HTM/Ch dg dataflow.htm

The output provided by the After-Sales Service will respect the standard data configuration to ensure compatibility.

About DataGroup

DataGroup was formed in 1974 by a group of management consultants and information technology specialists whom had previous worked with, amongst other organisations, the U.S. Department of Commerce, Bank of America, Chase Econometrics, The Marketing Strategies Institute, the OECD in Paris, and MITI in Tokyo. DataGroup was established in order to develop a systemised, computerised, and uniform methodology to facilitate real world forecasting models for macro-economic, micro-economic, market, product, and industry purposes.

For full details of DataGroup's history please see: About DataGroup

DataGroup Clients

DataGroup do not publish a list of current client list due to client confidentiality; however a partial list of client in the period 1975 to 2000 is shown here: DataGroup Client 1975-2000



Published by The DataGroup Stiftung, Vaduz, Liechtenstein. Copyright © by DataGroup Stiftung. All rights reserved. No part of the contents of this document may be reproduced for third party distribution or transmitted to third parties in any form or by any means without the written permission of the publisher. DataGroup publications are available worldwide only through authorized distributors.

All trademarks are recognized and are used as only an identifier and as Fair Comment as allowed in United States copyright law and the decisions of the European Court. Microsoft, Word, Excel, Access, Windows, and associated logos and identifiers are trademarks of Microsoft Corporation. The copyright and trademarks of the U.S. Government Printing Office, Bureau of the Census, U.S. Department of Commerce, U.S. Office of Management and Budget, U.S. General Accounting Office, National Technical Information Service and other U.S. Government Departments and Agencies are recognized. The copyright and trademarks of all publishers and producers of ancillary documentation and software are recognized.